Basic Facts and Figures on OIC Member Countries

2007-2008



Statistical, Economic and Social Research and Training Centre for Islamic Countries (SESRIC)

© 2008 The Statistical, Economic and Social Research and Training Centre for Islamic Countries (SESRIC)

> Attar Sokak, No. 4, G.O.P., 06700, Ankara, Turkey Telephone +90 312 468 61 72

> > Internet www.sesric.org E-mail pubs@sesric.org

All rights reserved

High standards have been applied during processing and preparation stage by the SESRIC to maximize the accuracy of the data included in this work. The denominations and other

information shown on any illustrative section or figure do not imply any judgement on the

part of the SESRIC concerning the legal status of any entity. Besides it denies any

responsibility for any kind of political debate that may arise using the data and information

presented in this publication. The boundaries and names shown on the maps presented in this publication do not imply official endorsement or acceptance by the SESRIC.

The material presented in this publication is copyrighted. By the virtue of the copyright it

claims and as it encourages dissemination of its publications for the sake of the OIC Member

Countries, SESRIC gives the permission to view, copy, download, and print the material

presented provided that these materials are not going to be reused, on whatsoever condition,

for commercial purposes.

For permission to reproduce or reprint any part of this publication, please send a request

with complete information to the Statistics Department at Attar Sokak, No. 4, G.O.P., 06700,

Ankara, Turkey.

All queries on right and licenses should be addressed to the Publications Department,

SESRIC, at the above address.

ISSN: 1303-9555

Cover design by Publications Department, SESRIC.

SESRIC hereby expresses its profound appreciation to the Turkish Statistical Institute

(TurkStat) for providing printing facilities.

For additional information, **Statistics** Department, **SESRIC** through: contact

statistics@sesric.org

CONTENTS

Foreword Technical Notes Afghanistan Albania Algeria		59 61 63 65 67 69	Malaysia Maldives Mali Mauritania Morocco Mozambique
Azerbaijan Bahrain	9	71 73	Niger Nigeria
Bangladesh Benin Brunei	11 13 15	75	Oman
Burkina Faso	17	77 79	Pakistan Palestine
Cameroon Chad Comoros	19 21 23	81	Qatar
Cote d'Ivoire	25	83 85	Saudi Arabia Senegal
Djibouti	27 : 87		Sierra Leone
Egypt	29	89 91 93	Somalia Sudan Suriname
Gabon Gambia Guinea Guinea-Bissau	31 33 35 37	95 97 99 101	Syria Tajikistan Togo
Guyana Indonesia Iran	39 41 43	103 105	Tunisia Turkey Turkmenistan
Iraq Iraq	45	107 109	Uganda United Arab Emirates
Jordan	47	111	Uzbekistan
Kazakhstan Kuwait	49 51	113	Yemen
Kyrgyzstan	53	115	Definitions
Lebanon Libya	55 57		

FOREWORD

Since its inception in 1978, the Statistical, Economic and Social Research and Training Centre for Islamic Countries (SESRIC) has been making serious efforts and developing various methodologies for collating, processing and disseminating comprehensive and up-to-date socio-economic statistics and information on and for the utilisation of the Member Countries of the Organisation of the Islamic Conference (OIC). In so doing, the Centre devotes a large portion of its resources to providing the necessary statistical data and background information that would enhance the level and quality of technical cooperation activities among the OIC Member Countries. The statistical data and information collected by the Centre are processed and disseminated to all relevant institutions and interested individuals in the member countries and elsewhere, both in hard copies and in electronic format through the Centre's web site.

Among other volumes and series of statistical publications of the Centre, the *Basic Facts and Figures on OIC Member Countries* provides data on a set of major socio-economic indicators for all the fifty-seven OIC Member Countries. The present issue of *Basic Facts and Figures on OIC Member Countries 2007-2008* has been prepared in a new format, which includes both tabular and graphical illustration on selected basic socio-economic indicators. Up to the year 2006, the format of the publication was merely a tabular one, and time series data for the selected basic indicators were presented for the latest five years in the tables. The recent publication presents a two-page statistical profile for each member country which includes demographic, social and economic overview using the most recent year for which the relevant data are available. These profiles include selected indicators such as growth, structure of economy, labour force, trade, education, health, communication and some other vital statistical indicators.

The data in this publication are mainly obtained from the Centre's main database "BASEIND", which includes comprehensive and up-to-date time series data on various socio-economic indicators for the fifty-seven OIC Member Countries. The BASEIND presents the most comprehensive statistical database on the OIC Member Countries, and it also facilitates the online data collection from the Member Countries to minimize the burden of data provision process. Furthermore, the Centre uses innovative ways to make the experiences of the users of its BASEIND database as comfortable as possible through, especially, the use of cutting-edge visual techniques.

The Basic Facts and Figures on OIC Member Countries 2007-2008 will be a valuable contribution to the Centre's efforts in providing the necessary and up-to-date information and knowledge to make the Member Countries better informed of each other's capacities and needs as well as challenges and potentials towards a highly effective cooperation and collaboration.


Dr. Savaş Alpay Director General

TECHNICAL NOTES

Country Profiles display the name of the OIC Member Country accompanied by a map showing the location of the Country.

The Demographic, Social and Economic Overview tables display data on the most fundamental indicators for the specific country. If there is no data available for a given indicator, "..." symbol is used in the respective field.

For the *Debt Service Payments* field; a "—" symbol has been used for the countries that currently do not have a financial agreement with the IMF.




The data for Real GDP Growth Rate and Consumer Price Index are displayed as column charts in the first row and the data for GDP by Major Sectors and Employment in Major Sectors are displayed as pie charts in the second row. If the GDP by Major Sectors or Employment in Major Sectors data for a country is not available, the respective pie chart is not displayed.

TECHNICAL NOTES

The definitions of the displayed indicators are presented after the Country profiles.

The second page of the profile displays the name of the OIC Member Country accompanied by the national flag.



The Labour Force, Trade, Education, Health and Vital Statistics tables display data on relevant indicators for the specific country. If there is no data available for a given indicator, "..." symbol is used in the respective field.

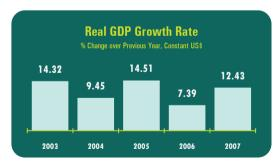
The data for *Communication (per 100 people)* and *Life Expectancy at Birth (Years)* are displayed as bar and column charts, respectively. If the majority of data for a country is not available, the chart is not displayed.

COUNTRY PROFILES

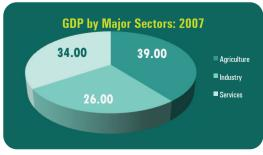
Afghanistan



Demographic and Social Overview					
Total Land Area (sq km)	652,090				
Total Population	•••				
Population Density (per sq km; 2007)	•••				
Capital City	Kabul				
Other Large Cities	Kandahar, Herat, Mazar-i-Sharif				
Official Language	Dari, Pashtu				
National Currency Unit	Afghani (AFA)				
National Statistical Office	http://www.cso.gov.af				
Economic Overview					
GDP, Current Market Prices, 2007 (Million AFA)	467,570				
GDP, Current Market Prices, 2007 (Million USD)	9,358				
GDP, per capita, 2007 (USD)	345				
Total Consumption, Current Prices, 2005 (Million AFA)	387,939				
Total Consumption, Current Prices, 2005 (Million USD)	7,809				
Debt Service Payments, 2007 (Million USD)	19.55				
Official Exchange Rate (Annual Average), 2007 (AFA per USD)	49.96				









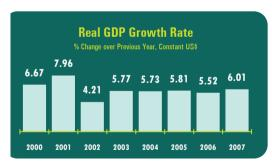
Afghanistan

		Labour Force			
Labour Force Participation Rate, Fem	nale: 2006 (%	of Female Populat	tion Ages 15-64)		•••
Labour Force Participation Rate, Ma	le: 2006 (% o	f Male Population	Ages 15-64)		•••
Labour Force Participation Rate, Total	al: 2006 (% o	f Total Population	Ages 15-64)		•••
		Trade			
Total Merchandise Exports to World	(Million USD)	: 2007			327.85
Total Merchandise Imports from Wo	rld (Million U	SD): 2007			4,825.16
Intra-OIC Merchandise Exports (Mill	ion USD): 200	7			123.72
Intra-OIC Merchandise Imports (Mill	ion USD): 200	7			2,565.64
		Education			
Adult Literacy Rate, Female (%): 200	0				12.59
Adult Literacy Rate, Male (%): 2000					43.14
Adult Literacy Rate, Total (%): 2000					28.00
Public Education Expenditures (% of GDP):					•••
Primary School Enrolment Ratio, Net (%):					•••
Secondary School Enrolment Ratio, Net (%):					•••
		Health			
Public Health Expenditures (% of GD	P): 2005				1.04
Health Expenditures per Person (USI	D): 2005				20.00
Vital Statistics	1990	1995	2000	2005	2006
Crude Birth Rate (per 1000)	•••	•••	•••	•••	•••
Crude Death Rate (per 1000)	•••	•••	•••	•••	•••
Infant Mortality Rate (per 1000)	•••	•••	•••	•••	•••

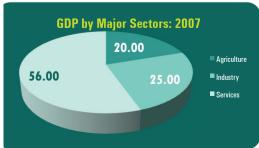
Albania

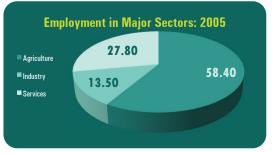


Demographic and Social Overview					
otal Land Area (sq km)	28,750				
otal Population	3,181,326				
opulation Density (per sq km; 2007)	116.11				
apital City	Tirana				
ther Large Cities	Durres, Elbasan, Shkoder				
fficial Language	Albanian				
lational Currency Unit	Lek (ALL)				
lational Statistical Office	http://www.instat.gov.al				
Economic Overview					
DP, Current Market Prices, 2007 (Million ALL)	969,200				
DP, Current Market Prices, 2007 (Million USD)	10,718				
DP, per capita, 2007 (USD)	3,360				
otal Consumption, Current Prices, 2007 (Million ALL)	953,875				
otal Consumption, Current Prices, 2007 (Million USD)	10,546				
ebt Service Payments, 2007 (Million USD)	142.39				
fficial Exchange Rate (Annual Average), 2007 (ALL per USD)	90.43				





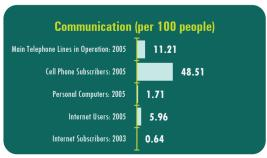


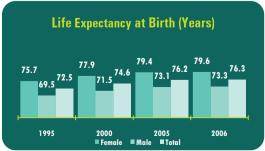


Albania



Labour Force					
Labour Force Participation Rate, Female: 2006 (% of Female Population Ages 15-64)					54.50
Labour Force Participation Rate, Mal	le: 2006 (% o	Male Population	Ages 15-64)		75.20
Labour Force Participation Rate, Total	ıl: 2006 (% o	f Total Population	Ages 15-64)		64.70
		Trade			
Total Merchandise Exports to World	(Million USD):	: 2007			975.89
Total Merchandise Imports from Wo	rld (Million US	SD): 2007			3,729.52
Intra-OIC Merchandise Exports (Milli	ion USD): 200	7			26.51
Intra-OIC Merchandise Imports (Mill	ion USD): 200	7			364.70
		Education			
Adult Literacy Rate, Female (%): 200)7				98.77
Adult Literacy Rate, Male (%): 2007					
Adult Literacy Rate, Total (%): 2007					99.04
Public Education Expenditures (% of GDP): 2002					2.87
Primary School Enrolment Ratio, Net (%): 2004					93.62
Secondary School Enrolment Ratio, Net (%): 2004					72.82
		Health			
Public Health Expenditures (% of GDP): 2005					2.62
Health Expenditures per Person (USD): 2005					169.00
Vital Statistics	1990	1995	2000	2005	2006
Crude Birth Rate (per 1000)	23.90	20.80	18.10	16.60	16.40
Crude Death Rate (per 1000)	5.90	6.10	5.70	5.70	5.80
Infant Mortality Rate (per 1000)	37.00	29.00	22.00	16.00	14.80






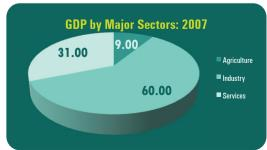
Algeria

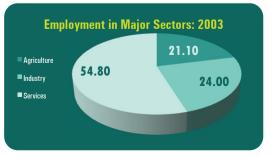


Demographic and Social Overview					
Total Land Area (sq km)	2,381,741				
Total Population	33,852,676				
Population Density (per sq km; 2007)	14.21				
Capital City	Algiers				
Other Large Cities	Oran, Annaba, Constantine				
Official Language	Arabic				
National Currency Unit	Algerian Dinar (DZD)				
National Statistical Office	http://www.ons.dz				
Economic Overview					
GDP, Current Market Prices, 2007 (Million DZD)	9,177,951				
GDP, Current Market Prices, 2007 (Million USD)	132,452				
GDP, per capita, 2007 (USD)	3,912				
Total Consumption, Current Prices, 2005 (Million DZD)	3,443,099				
Total Consumption, Current Prices, 2005 (Million USD)	46,988				
Debt Service Payments, 2007 (Million USD)	1,445.34				
Official Exchange Rate (Annual Average), 2007 (DZD per USD)	69.29				








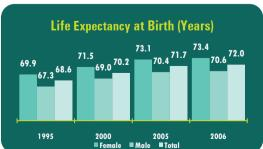


Algeria



Labour Force					
Labour Force Participation Rate, Female: 2006 (% of Female Population Ages 15-64)					38.90
Labour Force Participation Rate, Ma	le: 2006 (% o	f Male Population	Ages 15-64)		83.70
Labour Force Participation Rate, Total	al: 2006 (% o	f Total Population	Ages 15-64)		61.60
		Trade			
Total Merchandise Exports to World	(Million USD)	: 2007			57,050.30
Total Merchandise Imports from Wo	rld (Million U	SD): 2007			32,442.60
Intra-OIC Merchandise Exports (Mill	ion USD): 200	7			3,577.86
Intra-OIC Merchandise Imports (Mill	ion USD): 200	7			3,298.95
		Education			
Adult Literacy Rate, Female (%): 200)7				66.43
Adult Literacy Rate, Male (%): 2007					
Adult Literacy Rate, Total (%): 2007					75.39
Public Education Expenditures (% of GDP):					•••
Primary School Enrolment Ratio, Net (%): 2006					95.18
Secondary School Enrolment Ratio, Net (%): 2004					66.34
		Health			
Public Health Expenditures (% of GDP): 2005					2.64
Health Expenditures per Person (USD): 2005					108.00
Vital Statistics	1990	1995	2000	2005	2006
Crude Birth Rate (per 1000)	31.20	24.50	21.10	20.80	20.80
Crude Death Rate (per 1000)	6.60	5.70	5.20	5.00	5.00
Infant Mortality Rate (per 1000)	54.00	43.00	37.00	34.00	33.40

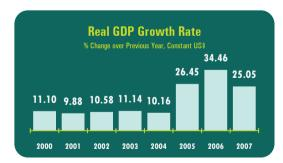




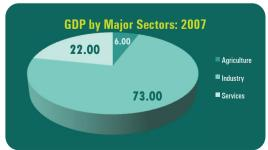
Azerbaijan

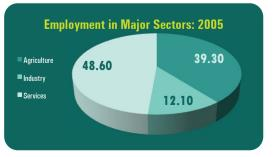


Demographic and Social Overview					
Total Land Area (sq km)	86,600				
Total Population	8,570,966				
Population Density (per sq km; 2007)	103.69				
Capital City	Baku				
Other Large Cities	Ghandzha, Sumgait, Mingechaur				
Official Language	Azerbaijani (Azeri)				
National Currency Unit	Azerbaijani Manat (AZM)				
National Statistical Office	http://www.azstat.org				
Economic Overview					
GDP, Current Market Prices, 2007 (Million AZM)	26,815				
GDP, Current Market Prices, 2007 (Million USD)	31,249				
GDP, per capita, 2007 (USD)	3,691				
Total Consumption, 2007 (Million AZM)	12,092				
Total Consumption, 2007 (Million USD)	14,091				
Debt Service Payments, 2007 (Million USD)	167.47				
Rate of Exchange (Annual Average), 2007 (AZM per USD)	0.86				










C*

Azerbaijan

		Labour Force			
Labour Force Participation Rate, Fen	nale: 2006 (%	of Female Populat	ion Ages 15-64)		66.90
Labour Force Participation Rate, Ma	le: 2006 (% o	f Male Population	Ages 15-64)		78.20
Labour Force Participation Rate, Tot	al: 2006 (% o	f Total Population A	Ages 15-64)		72.30
		Trade			
Merchandise Exports to World, Tota	l (Million USD)): 2007			13,626.60
Merchandise Imports from World, T	otal (Million U	ISD): 2007			7,870.18
Intra-OIC Merchandise Exports (Mill	ion USD): 200	7			1,209.30
Intra-OIC Merchandise Imports (Mil	lion USD): 200)7			2,015.82
		Education			
Adult Literacy Rate, Female (%): 2007					99.09
Adult Literacy Rate, Male (%): 2007					99.71
Adult Literacy Rate, Total (%): 2007					99.38
Public Education Expenditures (% of GDP): 2007					2.56
Primary School Enrolment Ratio, Net (%): 2006					84.80
Secondary School Enrolment Ratio, Net (%): 2006					77.85
		Health			
Public Health Expenditures (% of GDP): 2005					0.97
Health Expenditures per Person (USD): 2005					62.00
Vital Statistics	1990	1995	2000	2005	2006
Crude Birth Rate (per 1000)	25.90	18.90	14.80	17.20	17.80
Crude Death Rate (per 1000)	6.10	6.70	5.90	6.30	6.20
Infant Mortality Rate (per 1000)	84.00	80.00	77.00	74.00	73.40

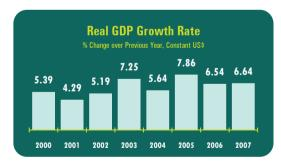




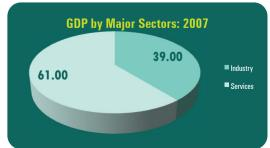
Bahrain

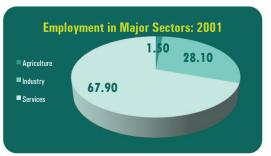


Demographic and Social Overview				
Total Land Area (sq km)	690			
Total Population	752,789			
Population Density (per sq km; 2007)	1060.27			
Capital City	Manama			
Other Large Cities	Ar Rifa, Al-Muharraq, Madinat Isa			
Official Language	Arabic			
National Currency Unit	Bahraini Dinar (BHD)			
National Statistical Office	http://www.cio.gov.bh			
Economic Overview	1			
GDP, Current Market Prices, 2007 (Million BHD)	7,394			
GDP, Current Market Prices, 2007 (Million USD)	19,664			
GDP, per capita, 2007 (USD)	26,127			
Total Consumption, Current Prices, 2005 (Million BHD)	3,965			
Total Consumption, Current Prices, 2005 (Million USD)	10,547			
Debt Service Payments, 2007 (Million USD)	<u> </u>			
Official Exchange Rate (Annual Average), 2007 (BHD per USD)	0.38			










Bahrain



Labour Force					
Labour Force Participation Rate, Female: 2006 (% of Female Population Ages 15-64)					31.00
Labour Force Participation Rate, Ma	le: 200 6 (% o	f Male Population	Ages 15-64)		89.10
Labour Force Participation Rate, Total	al: 2006 (% o	f Total Population	Ages 15-64)		65.80
		Trade			
Total Merchandise Exports to World (Million USD): 2007					
Total Merchandise Imports from Wo	rld (Million U	SD): 2007			10,406.00
Intra-OIC Merchandise Exports (Mill	ion USD): 200	7			3,029.52
Intra-OIC Merchandise Imports (Mill	ion USD): 200)7			4,968.68
		Education			
Adult Literacy Rate, Female (%): 2007					86.43
Adult Literacy Rate, Male (%): 2007					90.36
Adult Literacy Rate, Total (%): 2007					88.76
Public Education Expenditures (% of GDP): 2005					3.19
Primary School Enrolment Ratio, Net (%): 2005				98.24	
Secondary School Enrolment Ratio, N	let (%): 2006				93.39
		Health			
Public Health Expenditures (% of GDP): 2005					2.53
Health Expenditures per Person (USD): 2005					710.00
Vital Statistics	1990	1995	2000	2005	2006
Crude Birth Rate (per 1000)	28.00	23.10	20.10	18.00	17.60
Crude Death Rate (per 1000)	3.60	3.20	3.10	3.20	3.20
Infant Mortality Rate (per 1000)	15.40	12.50	10.00	9.30	9.20

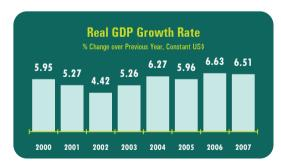




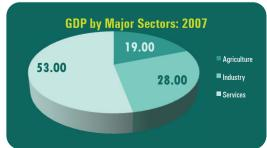
Bangladesh

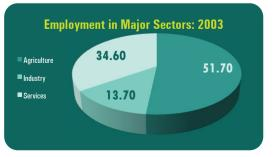


Demographic and Social Overview					
Total Land Area (sq km)	147,570				
Total Population	158,571,814				
Population Density (per sq km; 2007)	1218.19				
Capital City	Dhaka				
Other Large Cities	Chittagong, Khulna, Rajshahi				
Official Language	Bangla				
National Currency Unit	Taka (BDT)				
National Statistical Office	http://www.bbs.gov.bd				
Economic Overview					
GDP, Current Market Prices, 2007 (Million BDT)	4,674,973				
GDP, Current Market Prices, 2007 (Million USD)	67,876				
GDP, per capita, 2007 (USD)	428				
Total Consumption, Current Prices, 2007 (Million BDT)	3,860,100				
Total Consumption, Current Prices, 2007 (Million USD)	55,895				
Debt Service Payments, 2007 (Million USD)	813.85				
Official Exchange Rate (Annual Average), 2007 (BDT per USD)	68.87				











Bangladesh

Labour Force					
Labour Force Participation Rate, Female: 2006 (% of Female Population Ages 15-64)					55.00
Labour Force Participation Rate, Ma	ile: 2006 (% of	Male Population	Ages 15-64)		88.00
Labour Force Participation Rate, Tot	al: 2006 (% of	Total Population	Ages 15-64)		71.90
		Trade			
Total Merchandise Exports to World	(Million USD):	2007			12,639.30
Total Merchandise Imports from Wo	orld (Million US	SD): 2007			18,476.30
Intra-OIC Merchandise Exports (Mil	lion USD): 200	7			539.86
Intra-OIC Merchandise Imports (Mil	lion USD): 200	7			3,763.41
		Education			
Adult Literacy Rate, Female (%): 2007					48.05
Adult Literacy Rate, Male (%): 2007					58.67
Adult Literacy Rate, Total (%): 2007					53.48
Public Education Expenditures (% of GDP): 2006					2.46
Primary School Enrolment Ratio, Net (%): 2004					88.88
Secondary School Enrolment Ratio,	Net (%): 2004				40.99
		Health			
Public Health Expenditures (% of G	DP): 2005				0.81
Health Expenditures per Person (USD): 2005					12.00
Vital Statistics	1990	1995	2000	2005	2006
Crude Birth Rate (per 1000)	34.90	31.10	28.50	26.00	25.40
Crude Death Rate (per 1000)	11.90	10.00	8.60	7.80	7.60
Infant Mortality Rate (per 1000)	100.00	83.00	66.00	54.00	51.60

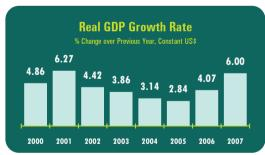




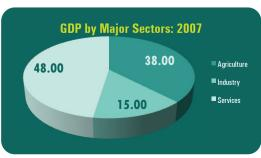
Benin



Demographic and Social Overview					
Total Land Area (sq km)	110,620				
Total Population	9,025,402				
Population Density (per sq km; 2007)	81.59				
Capital City	Porto-Novo				
Other Large Cities	Cotonou, Djougou, Abomey Calavi				
Official Language	French				
National Currency Unit	CFAF (XOF)				
National Statistical Office	http://www.insae-bj.org				
Economic Overview					
GDP, Current Market Prices, 2007 (Million XOF)	2,673,600				
GDP, Current Market Prices, 2007 (Million USD)	5,579				
GDP, per capita, 2007 (USD)	618				
Total Consumption, Current Prices, 2005 (Million XOF)	2,104,500				
Total Consumption, Current Prices, 2005 (Million USD)	3,990				
Debt Service Payments, 2007 (Million USD)	68.51				
Official Exchange Rate (Annual Average), 2007 (XOF per USD)	479.27				







Benin



Labour Force					
Labour Force Participation Rate, Female: 2006 (% of Female Population Ages 15-64)					54.70
Labour Force Participation Rate, Ma	le: 2006 (% o	f Male Population	Ages 15-64)		86.40
Labour Force Participation Rate, Tot	al: 2006 (% o	f Total Population I	Ages 15-64)		70.70
		Trade			
Total Merchandise Exports to World	(Million USD)	: 2007			414.72
Total Merchandise Imports from Wo	rld (Million U	SD): 2007			4,868.94
Intra-OIC Merchandise Exports (Mill	ion USD): 200	7			152.48
Intra-OIC Merchandise Imports (Mil	lion USD): 200)7			696.77
		Education			
Adult Literacy Rate, Female (%): 2007					27.93
Adult Literacy Rate, Male (%): 2007					53.12
Adult Literacy Rate, Total (%): 2007					40.54
Public Education Expenditures (% of GDP): 2004					4.38
Primary School Enrolment Ratio, Net (%): 2006					80.17
Secondary School Enrolment Ratio, Net (%): 2001				17.11	
		Health			
Public Health Expenditures (% of GDP): 2005					3.00
Health Expenditures per Person (USD): 2005					28.00
Vital Statistics	1990	1995	2000	2005	2006
Crude Birth Rate (per 1000)	47.20	45.00	42.90	41.00	40.60
Crude Death Rate (per 1000)	14.50	13.30	12.70	11.70	11.40
Infant Mortality Rate (per 1000)	111.00	102.00	95.00	89.00	87.80

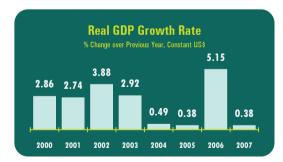




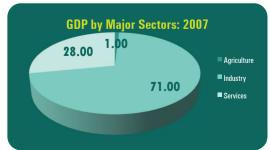
Brunei

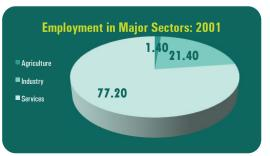


Demographic and Social Overview					
Total Land Area (sq km)	5,765				
Total Population	389,252				
Population Density (per sq km; 2007)	73.86				
Capital City	Bandar Seri Begawan				
Other Large Cities	Kuala Belait, Seria,Tutong				
Official Language	Malay				
National Currency Unit	Bruneian Dollar (BND)				
National Statistical Office	http://www.depd.gov.bn				
Economic Overview					
GDP, Current Market Prices, 2007 (Million BND)	18,670				
GDP, Current Market Prices, 2007 (Million USD)	12,388				
GDP, per capita, 2007 (USD)	31,759				
Total Consumption, Current Prices, 2006 (Million BND)	7,991				
Total Consumption, Current Prices, 2006 (Million USD)	5,030				
Debt Service Payments, 2007 (Million USD)	_				
Official Exchange Rate (Annual Average), 2007 (BND per USD)	1.51				










Brunei



Labour Force					
Labour Force Participation Rate, Female: 2006 (% of Female Population Ages 15-64)					45.70
Labour Force Participation Rate, Male: 2006 (% of Male Population Ages 15-64)					81.50
Labour Force Participation Rate, Total	al: 2006 (% o	f Total Population	Ages 15-64)		64.20
		Trade			
Total Merchandise Exports to World	(Million USD)	: 2007			7,361.27
Total Merchandise Imports from Wo	rld (Million U	SD): 2007			3,934.47
Intra-OIC Merchandise Exports (Mill	ion USD): 200	7			1,789.86
Intra-OIC Merchandise Imports (Mil	ion USD): 200)7			509.44
		Education			
Adult Literacy Rate, Female (%): 2007					93.13
Adult Literacy Rate, Male (%): 2007					96.47
Adult Literacy Rate, Total (%): 2007					94.85
Public Education Expenditures (% of GDP): 2000					3.71
Primary School Enrolment Ratio, Ne	t (%): 2006				93.79
Secondary School Enrolment Ratio, N	let (%): 200 6				90.07
		Health			
Public Health Expenditures (% of GDP): 2005					1.59
Health Expenditures per Person (USD): 2005					519.00
Vital Statistics	1990	1995	2000	2005	2006
Crude Birth Rate (per 1000)	27.80	26.30	24.20	22.40	21.90
Crude Death Rate (per 1000)	3.40	3.00	2.80	2.80	2.80
Infant Mortality Rate (per 1000)	10.00	8.00	8.00	8.00	8.00

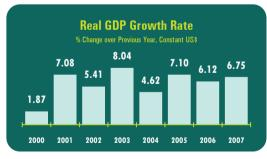




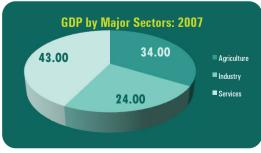
Burkina Faso



Demographic and Social Overview				
Total Land Area (sq km)	273,600			
Total Population	14,777,431			
Population Density (per sq km; 2007)	54.01			
Capital City	Ouagadougou			
Other Large Cities	Bobo-Dioulasso, Koudougou, Ouahigouya			
Official Language	French			
National Currency Unit	CFAF (XOF)			
National Statistical Office	http://www.insd.bf			
Economic Ove	erview			
GDP, Current Market Prices, 2007 (Million XOF)	3,420,224			
GDP, Current Market Prices, 2007 (Million USD)	7,136			
GDP, per capita, 2007 (USD)	483			
Total Consumption, Current Prices, 2006 (Million XOF)	2,932,133			
Total Consumption, Current Prices, 2006 (Million USD)	5,608			
Debt Service Payments, 2007 (Million USD)	60.11			
Official Exchange Rate (Annual Average), 2007 (XOF per USD)	479.27			





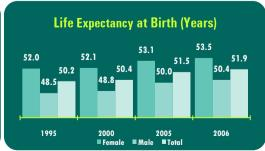




Burkina Faso

Labour Force					
Labour Force Participation Rate, Female: 2006 (% of Female Population Ages 15-64)					79.80
Labour Force Participation Rate, Ma	le: 2006 (% of	Male Population	Ages 15-64)		90.20
Labour Force Participation Rate, Tot	al: 2006 (% of	Total Population	Ages 15-64)		85.00
		Trade			
Total Merchandise Exports to World	(Million USD):	2007			470.33
Total Merchandise Imports from Wo	rld (Million US	SD): 2007			1,577.76
Intra-OIC Merchandise Exports (Mill	ion USD): 200	7			84.94
Intra-OIC Merchandise Imports (Mil	lion USD): 200	7			670.62
		Education			
Adult Literacy Rate, Female (%): 2007					21.58
Adult Literacy Rate, Male (%): 2007					36.68
Adult Literacy Rate, Total (%): 2007					28.73
Public Education Expenditures (% of GDP): 2006					4.51
Primary School Enrolment Ratio, Net (%): 2006					46.94
Secondary School Enrolment Ratio, Net (%): 2006				11.79	
		Health			
Public Health Expenditures (% of GDP): 2005					3.99
Health Expenditures per Person (USD): 2005					27.00
Vital Statistics	1990	1995	2000	2005	2006
Crude Birth Rate (per 1000)	48.90	48.20	46.60	44.80	44.40
Crude Death Rate (per 1000)	17.30	16.70	16.00	14.90	14.60
Infant Mortality Rate (per 1000)	122.60	115.70	115.80	120.60	121.60

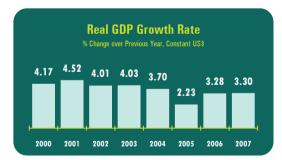




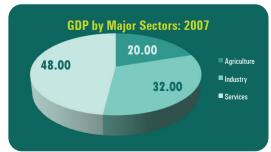
Cameroon

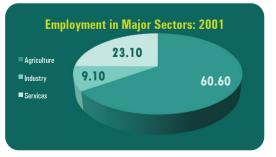


Demographic and Social Overview					
Total Land Area (sq km)	475,440				
Total Population	18,532,799				
Population Density (per sq km; 2007)	39.82				
Capital City	Yaoundé				
Other Large Cities	Douala, Garoua, Maroua				
Official Language	English, French				
National Currency Unit	CFAF (XAF)				
National Statistical Office	http://www.statistics-cameroon.org				
Economic Overview					
GDP, Current Market Prices, 2007 (Million XAF)	9,875,793				
GDP, Current Market Prices, 2007 (Million USD)	20,606				
GDP, per capita, 2007 (USD)	1,111				
Total Consumption, Current Prices, 2007 (Million XAF)	8,096,842				
Total Consumption, Current Prices, 2007 (Million USD)	16,894				
Debt Service Payments, 2007 (Million USD)	509.58				
Official Exchange Rate (Annual Average), 2007 (XAF per USD)	479.27				








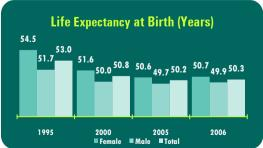




Cameroon

Labour Force					
Labour Force Participation Rate, Female: 2006 (% of Female Population Ages 15-64)					54.00
Labour Force Participation Rate, Mal	e: 200 6 (% o	f Male Population	Ages 15-64)		81.00
Labour Force Participation Rate, Total	ıl: 2006 (% o	f Total Population A	Ages 15-64)		67.50
		Trade			
Total Merchandise Exports to World	(Million USD)	: 2007			4,932.37
Total Merchandise Imports from Wor	rld (Million U	SD): 2007			3,605.16
Intra-OIC Merchandise Exports (Milli	ion USD): 200	7			455.53
Intra-OIC Merchandise Imports (Mill	ion USD): 200)7			861.70
		Education			
Adult Literacy Rate, Female (%): 2001					59.80
Adult Literacy Rate, Male (%): 2001					77.00
Adult Literacy Rate, Total (%): 2001					67.90
Public Education Expenditures (% of GDP): 2007					3.87
Primary School Enrolment Ratio, Net (%):					•••
Secondary School Enrolment Ratio, N	let (%):				•••
		Health			
Public Health Expenditures (% of GDP): 2005					1.46
Health Expenditures per Person (USD): 2005					49.00
Vital Statistics	1990	1995	2000	2005	2006
Crude Birth Rate (per 1000)	41.70	39.10	37.90	35.90	35.20
Crude Death Rate (per 1000)	13.10	13.50	14.50	14.60	14.50
Infant Mortality Rate (per 1000)	85.00	89.00	88.00	87.00	86.80

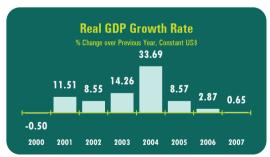




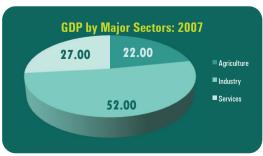
Chad



Demographic and Social Overview					
Total Land Area (sq km)	1,259,200				
Total Population	10,763,638				
Population Density (per sq km; 2007)	8.55				
Capital City	N'Djamena				
Other Large Cities	Moundou, Sarh, Abéché				
Official Language	Arabic, French				
National Currency Unit	CFAF (XAF)				
National Statistical Office	http://www.inseed-tchad.org				
Economic Overview					
GDP, Current Market Prices, 2007 (Million XAF)	3,577,366				
GDP, Current Market Prices, 2007 (Million USD)	7,464				
GDP, per capita, 2007 (USD)	692				
Total Consumption, Current Prices, 2007 (Million XAF)	1,897,083				
Total Consumption, Current Prices, 2007 (Million USD)	3,958				
Debt Service Payments, 2007 (Million USD)	71.50				
Official Exchange Rate (Annual Average), 2007 (XAF per USD)	479.27				







Chad



Labour Force					
Labour Force Participation Rate, Female: 2006 (% of Female Population Ages 15-64)				66.30	
Labour Force Participation Rate, Male: 2006 (% of Male Population Ages 15-64)				77.20	
Labour Force Participation Rate, Total	al: 2006 (% of	f Total Population	Ages 15-64)		71.70
		Trade			
Total Merchandise Exports to World	(Million USD):	: 2007			2,339.59
Total Merchandise Imports from Wo	rld (Million US	SD): 2007			726.76
Intra-OIC Merchandise Exports (Mill	ion USD): 200	7			15.22
Intra-OIC Merchandise Imports (Mill	ion USD): 200	7			210.48
		Education			
Adult Literacy Rate, Female (%): 200	00				12.80
Adult Literacy Rate, Male (%): 2000			40.83		
Adult Literacy Rate, Total (%): 2000				25.65	
Public Education Expenditures (% of GDP): 2005				1.92	
Primary School Enrolment Ratio, Net (%): 2003				60.22	
Secondary School Enrolment Ratio, Net (%): 2003			10.47		
Health					
Public Health Expenditures (% of GDP): 2005			1.47		
Health Expenditures per Person (USI	D): 2005				22.00
Vital Statistics	1990	1995	2000	2005	2006
Crude Birth Rate (per 1000)	47.50	47.50	47.50	46.30	45.90
Crude Death Rate (per 1000)	16.10	15.80	15.90	15.60	15.50
Infant Mortality Rate (per 1000)	119.70	120.50	122.20	123.90	124.20



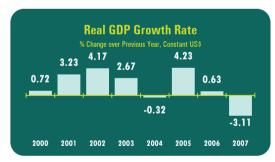


Comoros

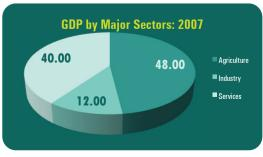


Demographic and Social Overview				
Total Land Area (sq km)	2,230			
Total Population	625,834			
Population Density (per sq km; 2007)	336.29			
Capital City	Moroni			
Other Large Cities	Moutsamoudou, Domoni, Fomboni			
Official Language	Arabic, French			
National Currency Unit	Comoran Francs (KMF)			

Economic Overview			
GDP, Current Market Prices, 2007 (Million KMF)	167,743		
GDP, Current Market Prices, 2007 (Million USD)	467		
GDP, per capita, 2007 (USD)	556		
Total Consumption, Current Prices, 2007 (Million KMF)	180,297		
Total Consumption, Current Prices, 2007 (Million USD)	502		
Debt Service Payments, 2007 (Million USD)	26.27		
Official Exchange Rate (Annual Average), 2007 (KMF per USD)	359.45		



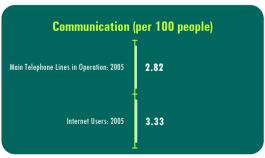




Comoros



Labour Force					
Labour Force Participation Rate, Female: 2006 (% of Female Population Ages 15-64)				59.40	
Labour Force Participation Rate, Male: 2006 (% of Male Population Ages 15-64)				87.40	
Labour Force Participation Rate, Total	ıl: 2006 (% o	f Total Population	Ages 15-64)		73.40
		Trade			
Total Merchandise Exports to World	(Million USD)	: 2007			30.49
Total Merchandise Imports from Wo	rld (Million U	SD): 2007			160.51
Intra-OIC Merchandise Exports (Milli	ion USD): 200	7			13.12
Intra-OIC Merchandise Imports (Mill	ion USD): 200)7			40.36
		Education			
Adult Literacy Rate, Female (%): 2007				69.83	
Adult Literacy Rate, Male (%): 2007				80.34	
Adult Literacy Rate, Total (%): 2007				75.06	
Public Education Expenditures (% of GDP): 2002				3.81	
Primary School Enrolment Ratio, Net (%): 2000				55.06	
Secondary School Enrolment Ratio, Net (%):				•••	
Health Programme Control of the Cont					
Public Health Expenditures (% of GDP): 2005				1.60	
Health Expenditures per Person (USD): 2005				14.00	
Vital Statistics	1990	1995	2000	2005	2006
Crude Birth Rate (per 1000)	45.80	35.70	33.20	34.40	34.60
Crude Death Rate (per 1000)	12.40	9.50	8.30	7.20	6.80
Infant Mortality Rate (per 1000)	88.00	74.00	62.00	53.00	51.20






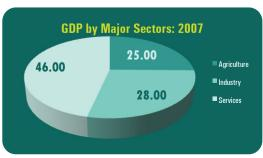
Côte d'Ivoire




Demographic and Social Overview				
Total Land Area (sq km)	318,000			
Total Population	19,268,303			
Population Density (per sq km; 2007)	60.59			
Capital City	Yamoussoukro			
Other Large Cities	Abidjan, Bovake, Daloa			
Official Language	French			
National Currency Unit	CFAF (XOF)			
National Statistical Office	http://www.ins.ci			
Economic Overview				
GDP, Current Market Prices, 2007 (Million XOF)	9,896,778			
GDP, Current Market Prices, 2007 (Million USD)	20,650			
GDP, per capita, 2007 (USD)	1,072			
Total Consumption, Current Prices, 2007 (Million XOF)	7,684,539			
Total Consumption, Current Prices, 2007 (Million USD)	16,034			
Debt Service Payments, 2007 (Million USD)	430.12			
Official Exchange Rate (Annual Average), 2007 (XOF per USD)	479.27			






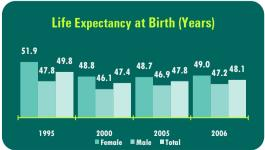




Côte d'Ivoire

Labour Force					
Labour Force Participation Rate, Female: 2006 (% of Female Population Ages 15-64)				40.10	
Labour Force Participation Rate, Male: 2006 (% of Male Population Ages 15-64)				89.30	
Labour Force Participation Rate, Tot	al: 2006 (% of	Total Population I	Ages 15-64)		65.30
Trade					
Total Merchandise Exports to World (Million USD): 2007				8,318.41	
Total Merchandise Imports from Wo	rld (Million US	SD): 2007			6,413.33
Intra-OIC Merchandise Exports (Mill	ion USD): 200	7			2,538.44
Intra-OIC Merchandise Imports (Mil	lion USD): 200	7			2,427.09
		Education			
Adult Literacy Rate, Female (%): 2000				38.62	
Adult Literacy Rate, Male (%): 2000				60.84	
Adult Literacy Rate, Total (%): 2000				48.73	
Public Education Expenditures (% of GDP): 2001				4.64	
Primary School Enrolment Ratio, Net (%): 2003				54.93	
Secondary School Enrolment Ratio, Net (%): 2002				19.84	
H ealth					
Public Health Expenditures (% of GDP): 2005				0.84	
Health Expenditures per Person (USD): 2005				34.00	
Vital Statistics	1990	1995	2000	2005	2006
Crude Birth Rate (per 1000)	44.30	40.60	38.20	36.20	35.70
Crude Death Rate (per 1000)	13.70	15.00	16.20	15.90	15.60
Infant Mortality Rate (per 1000)	105.40	100.10	95.20	90.50	89.60

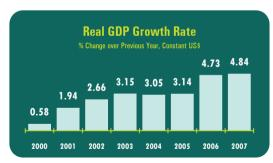




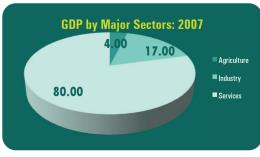
Djibouti



Demographic and Social Overview				
Total Land Area (sq km)	23,200			
Total Population	832,992			
Population Density (per sq km; 2007)	35.94			
Capital City	Djibouti			
Other Large Cities	Ali Sabih, Tadjoura, Dikhil			
Official Language	Arabic, French			
National Currency Unit	Djiboutian Franc (DJF)			
National Statistical Office	http://www.ministere-finances.dj			
Economic Overview				
GDP, Current Market Prices, 2007 (Million DJF)	148,380			
GDP, Current Market Prices, 2007 (Million USD)	835			
GDP, per capita, 2007 (USD)	1,002			
Total Consumption, Current Prices, 2007 (Million DJF)	121,317			
Total Consumption, Current Prices, 2007 (Million USD)	683			
Debt Service Payments, 2007 (Million USD)	44.42			
Official Exchange Rate (Annual Average), 2007 (DJF per USD)	177.72			








Djibouti



Labour Force					
Labour Force Participation Rate, Female: 2006 (% of Female Population Ages 15-64)					54.80
Labour Force Participation Rate, Male: 2006 (% of Male Population Ages 15-64)					83.90
Labour Force Participation Rate, Total	al: 2006 (% o	f Total Population A	Ages 15-64)		69.30
		Trade			
Total Merchandise Exports to World	(Million USD):	: 2007			422.94
Total Merchandise Imports from Wo	rld (Million US	SD): 2007			1,919.36
Intra-OIC Merchandise Exports (Mill	ion USD): 200	7			311.22
Intra-OIC Merchandise Imports (Mill	ion USD): 200	7			680.43
		Education			
Adult Literacy Rate, Female (%):					•••
Adult Literacy Rate, Male (%):					
Adult Literacy Rate, Total (%):					•••
Public Education Expenditures (% of GDP): 2006					
Primary School Enrolment Ratio, Net (%): 2006					37.75
Secondary School Enrolment Ratio, Net (%): 2005					21.53
		Health			
Public Health Expenditures (% of GDP): 2005					4.51
Health Expenditures per Person (USI	D): 200 5				61.00
Vital Statistics	1990	1995	2000	2005	2006
Crude Birth Rate (per 1000)	41.40	36.80	32.70	29.80	29.20
Crude Death Rate (per 1000)	14.20	12.80	12.10	11.60	11.50
Infant Mortality Rate (per 1000)	116.00	106.00	97.00	88.00	86.20

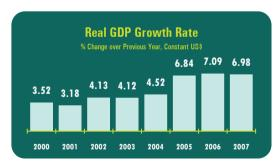




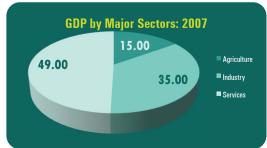
Egypt

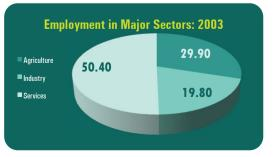


Demographic and Social Overview					
Total Land Area (sq km)	997,239				
Total Population	75,466,539				
Population Density (per sq km; 2007)	75.81				
Capital City	Cairo				
Other Large Cities	Alexandria, Al-Jizah, Port Said				
Official Language	Arabic				
National Currency Unit	Egyptian Pound (EGP)				
National Statistical Office	http://www.capmas.gov				
Economic Overview					
GDP, Current Market Prices, 2007 (Million EGP)	754,166				
GDP, Current Market Prices, 2007 (Million USD)	133,599				
GDP, per capita, 2007 (USD)	1,770				
Total Consumption, Current Prices, 2007 (Million EGP)	628,619				
Total Consumption, Current Prices, 2007 (Million USD)	110,125				
Debt Service Payments, 2007 (Million USD)	2,421.59				
Official Exchange Rate (Annual Average), 2006 (EGP per USD)	5.73				










Egypt



Labour Force					
Labour Force Participation Rate, Female: 2006 (% of Female Population Ages 15-64)					21.60
Labour Force Participation Rate, Male	e: 2006 (% o	f Male Population	Ages 15-64)		77.20
Labour Force Participation Rate, Tota	l: 2006 (% o	f Total Population A	Ages 15-64)		49.40
		Trade			
Total Merchandise Exports to World (Million USD)	: 2007			23,439.50
Total Merchandise Imports from Wor	ld (Million U	SD): 2007			49,980.80
Intra-OIC Merchandise Exports (Milli	on USD): 200)7			6,401.56
Intra-OIC Merchandise Imports (Milli	on USD): 200)7			7,400.09
		Education			
Adult Literacy Rate, Female (%): 200		60.70			
Adult Literacy Rate, Male (%): 2007					
Adult Literacy Rate, Total (%): 2007					
Public Education Expenditures (% of GDP): 2007					
Primary School Enrolment Ratio, Net (%): 2007					95.80
Secondary School Enrolment Ratio, Net (%): 2002				80.04	
		Health			
Public Health Expenditures (% of GDP): 2005					2.32
Health Expenditures per Person (USD): 2005					78.00
Vital Statistics	1990	1995	2000	2005	2006
Crude Birth Rate (per 1000)	31.50	27.70	26.00	24.70	24.50
Crude Death Rate (per 1000)	8.90	7.20	6.20	5.70	5.70
Infant Mortality Rate (per 1000)	66.70	52.00	40.00	30.50	28.90

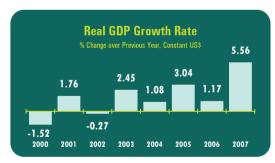




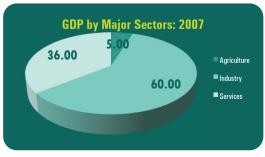
Gabon



Demographic and Social Overview				
Total Land Area (sq km)	257,670			
Total Population	1,330,182			
Population Density (per sq km; 2007)	5.16			
Capital City	Libreville			
Other Large Cities	Port Gentil, Franceville, Lambaréné			
Official Language	French			
National Currency Unit	CFAF (XAF)			
National Statistical Office	http://www.stat-gabon.ga			
Economic Overview				
GDP, Current Market Prices, 2007 (Million XAF)	5,408,341			
GDP, Current Market Prices, 2007 (Million USD)	11,285			
GDP, per capita, 2007 (USD)	8,481			
Total Consumption, Current Prices, 2007 (Million XAF)	2,278,028			
Total Consumption, Current Prices, 2007 (Million USD)	4,753			
Debt Service Payments, 2007 (Million USD)	100.86			
Official Exchange Rate (Annual Average), 2007 (XAF per USD)	479.27			








Gabon

		Labour Force			
Labour Force Participation Rate, Female: 2006 (% of Female Population Ages 15-64)					64.40
Labour Force Participation Rate, Mal	e: 200 6 (% o	f Male Population	Ages 15-64)		84.80
Labour Force Participation Rate, Total	ıl: 2006 (% o	f Total Population A	Ages 15-64)		74.60
		Trade			
Total Merchandise Exports to World	(Million USD)	: 2007			6,265.97
Total Merchandise Imports from Wo	rld (Million U	SD): 2007			2,732.06
Intra-OIC Merchandise Exports (Milli	ion USD): 200	7			554.35
Intra-OIC Merchandise Imports (Mill	ion USD): 200)7			282.03
		Education			
Adult Literacy Rate, Female (%): 2007					82.18
Adult Literacy Rate, Male (%): 2007					90.19
Adult Literacy Rate, Total (%): 2007					
Public Education Expenditures (% of GDP): 2000					
Primary School Enrolment Ratio, Net (%): 2001					87.99
Secondary School Enrolment Ratio, Net (%):					•••
		Health			
Public Health Expenditures (% of GDP): 2005					3.03
Health Expenditures per Person (USD): 2005				276.00	
Vital Statistics	1990	1995	2000	2005	2006
Crude Birth Rate (per 1000)	35.60	31.80	28.70	26.50	26.10
Crude Death Rate (per 1000)	10.80	10.30	11.10	11.70	11.70
Infant Mortality Rate (per 1000)	60.00	60.00	60.00	60.00	60.00

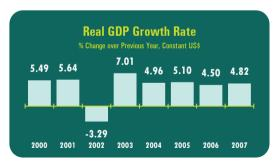




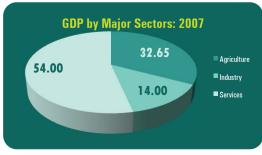
Gambia



Demographic and Social Overview				
Total Land Area (sq km)	10,000			
Total Population	1,706,767			
Population Density (per sq km; 2007)	170.68			
Capital City	Banjul			
Other Large Cities	Serekunda, Brikama			
Official Language	English			
National Currency Unit	Dalasi (GMD)			
National Statistical Office	http://www.csd.gm			
Economic Overview				
GDP, Current Market Prices, 2007 (Million GMD)	16,007			
GDP, Current Market Prices, 2007 (Million USD)	644			
GDP, per capita, 2007 (USD)	377			
Total Consumption, Current Prices, 2005 (Million GMD)	12,597			
Total Consumption, Current Prices, 2005 (Million USD)	441			
Debt Service Payments, 2007 (Million USD)	35.56			
Official Exchange Rate (Annual Average), 2007 (GMD per USD)	24.88			







Gambia

		Labour Force			
Labour Force Participation Rate, Female: 2006 (% of Female Population Ages 15-64)					60.20
Labour Force Participation Rate, M	ale: 2006 (% of	Male Population	Ages 15-64)		86.70
Labour Force Participation Rate, To	tal: 2006 (% of	Total Population	Ages 15-64)		73.40
		Trade			
Total Merchandise Exports to Worl	d (Million USD):	2007			46.25
Total Merchandise Imports from W	orld (Million US	D): 2007			852.52
Intra-OIC Merchandise Exports (Mi	llion USD): 2007	7			2.60
Intra-OIC Merchandise Imports (M	illion USD): 200	7			307.12
		Education			
Adult Literacy Rate, Female (%):					•••
Adult Literacy Rate, Male (%):					•••
Adult Literacy Rate, Total (%):					•••
Public Education Expenditures (% of GDP): 2004					2.02
Primary School Enrolment Ratio, Net (%): 2006			61.77		
Secondary School Enrolment Ratio,	Secondary School Enrolment Ratio, Net (%): 2006			38.35	
		Health			
Public Health Expenditures (% of GDP): 2005					3.40
Health Expenditures per Person (USD): 2005				15.00	
Vital Statistics	1990	1995	2000	2005	2006
Crude Birth Rate (per 1000)	43.30	41.50	39.10	36.20	35.60
Crude Death Rate (per 1000)	Crude Death Rate (per 1000) 15.00 13.00 11.70 10.70				

101.60



103.40

Infant Mortality Rate (per 1000)



85.50

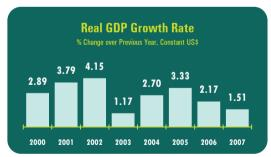
93.50

84.00

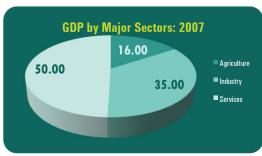
Guinea



Demographic and Social Overview					
Total Land Area (sq km)	245,845				
Total Population	9,380,197				
Population Density (per sq km; 2007)	38.17				
Capital City	Conakry				
Other Large Cities	Kindia, Labé, Kankan, N'zérékoré				
Official Language	French				
National Currency Unit	Guinean Franc (GNF)				
National Statistical Office	http://www.stat-guinee.org				
Economic Overview					
GDP, Current Market Prices, 2007 (Million GNF)	19,677,930				
GDP, Current Market Prices, 2007 (Million USD)	4,233				
GDP, per capita, 2007 (USD)	452				
Total Consumption, Current Prices, 2007 (Million GNF)	17,791,281				
Total Consumption, Current Prices, 2007 (Million USD)	4,090				
Debt Service Payments, 2007 (Million USD)	174.49				
Official Exchange Rate (Annual Average), 2005 (GNF per USD)	3,644.33				







Guinea



Labour Force					
Labour Force Participation Rate, Female: 2006 (% of Female Population Ages 15-64)					82.70
Labour Force Participation Rate, Ma	le: 2006 (% of	Male Population	Ages 15-64)		88.30
Labour Force Participation Rate, Tot	al: 2006 (% of	Total Population	Ages 15-64)		85.50
		Trade			
Total Merchandise Exports to World	(Million USD):	2007			1,765.52
Total Merchandise Imports from Wo	rld (Million US	SD): 2007			2,891.16
Intra-OIC Merchandise Exports (Mill	lion USD): 200	7			108.51
Intra-OIC Merchandise Imports (Mil	lion USD): 200	7			323.12
		Education			
Adult Literacy Rate, Female (%): 2003					18.11
Adult Literacy Rate, Male (%): 2003					42.56
Adult Literacy Rate, Total (%): 2003					29.48
Public Education Expenditures (% of GDP): 2005					
Primary School Enrolment Ratio, Net (%): 2006					71.57
Secondary School Enrolment Ratio, Net (%): 2006				27.61	
		Health			
Public Health Expenditures (% of GDP): 2005					0.67
Health Expenditures per Person (USD): 2005					21.00
Vital Statistics	1990	1995	2000	2005	2006
Crude Birth Rate (per 1000)	46.50	44.40	42.70	40.70	40.20
Crude Death Rate (per 1000) 18.50 16.10 14.20 12.60					
Infant Mortality Rate (per 1000)	138.80	123.00	110.60	100.00	98.00

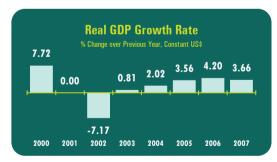




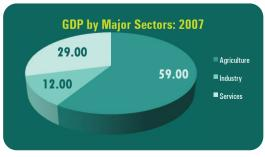
Guinea-Bissau



Demographic and Social Overview					
Total Land Area (sq km)	28,120				
Total Population	1,694,653				
Population Density (per sq km; 2007)	60.27				
Capital City	Bissau				
Other Large Cities	Bafata, Gabu , Farim				
Official Language	Portuguese				
National Currency Unit	CFAF (XOF)				
National Statistical Office	http://www.stat-guinebissau.com				
Economic Overview					
GDP, Current Market Prices, 2007 (Million XOF)	171,200				
GDP, Current Market Prices, 2007 (Million USD)	357				
GDP, per capita, 2007 (USD)	211				
Total Consumption, Current Prices, 2007 (Million XOF)	148,318				
Total Consumption, Current Prices, 2007 (Million USD)	309				
Debt Service Payments, 2007 (Million USD)	32.19				
Official Exchange Rate (Annual Average), 2007 (XOF per USD)	479.27				










Guinea-Bissau

		Labour Force			
Labour Force Participation Rate, Female: 2006 (% of Female Population Ages 15-64)					63.10
Labour Force Participation Rate, Ma	le: 2006 (% of	Male Population	Ages 15-64)		93.10
Labour Force Participation Rate, Total	al: 2006 (% of	Total Population	Ages 15-64)		77.90
		Trade			
Total Merchandise Exports to World	(Million USD):	2007			163.69
Total Merchandise Imports from Wo	rld (Million US	SD): 2007			243.96
Intra-OIC Merchandise Exports (Mill	ion USD): 200	7			34.19
Intra-OIC Merchandise Imports (Mill	ion USD): 200	7			70.87
		Education			
Adult Literacy Rate, Female (%): 2007					54.45
Adult Literacy Rate, Male (%): 2007					75.13
Adult Literacy Rate, Total (%): 2007					64.55
Public Education Expenditures (% of GDP):					•••
Primary School Enrolment Ratio, Net (%): 2001					45.15
Secondary School Enrolment Ratio, Net (%): 2001				8.67	
		Health			
Public Health Expenditures (% of GDP): 2005					1.66
Health Expenditures per Person (USD): 2005					10.00
Vital Statistics	1990	1995	2000	2005	2006
Crude Birth Rate (per 1000)	49.70	50.00	50.00	49.70	49.70
Crude Death Rate (per 1000)	22.60	21.00	19.90	18.90	18.70
Infant Mortality Rate (per 1000)	142.10	137.80	129.10	120.80	119.20

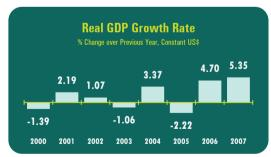




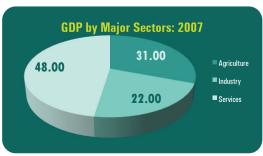
Guyana



Demographic and Social Overview					
Total Land Area (sq km)	196,850				
Total Population	738,548				
Population Density (per sq km; 2007)	3.75				
Capital City	Georgetown				
Other Large Cities	Bartica, Linden, New Amsterdam				
Official Language	English				
National Currency Unit	Guyanese Dollar (GYD)				
National Statistical Office	http://www.statisticsguyana.gov.gy				
Economic Overview					
GDP, Current Market Prices, 2007 (Million GYD)	214,222				
GDP, Current Market Prices, 2007 (Million USD)	1,059				
GDP, per capita, 2007 (USD)	1,435				
Total Consumption, Current Prices, 2005 (Million GYD)	181,253				
Total Consumption, Current Prices, 2005 (Million USD)	907				
Debt Service Payments, 2007 (Million USD)	27.37				
Official Exchange Rate (Annual Average), 2007 (GYD per USD)	202.35				








Guyana



Labour Force					
Labour Force Participation Rate, Female: 2006 (% of Female Population Ages 15-64)					46.80
Labour Force Participation Rate, Ma	le: 2006 (% o	f Male Population	Ages 15-64)		86.10
Labour Force Participation Rate, Total	al: 2006 (% o	f Total Population A	Ages 15-64)		67.30
		Trade			
Total Merchandise Exports to World (Million USD): 2007					809.24
Total Merchandise Imports from Wo	rld (Million U	SD): 2007			1,031.89
Intra-OIC Merchandise Exports (Mill	ion USD): 200	7			12.50
Intra-OIC Merchandise Imports (Mil	ion USD): 200)7			33.08
		Education			
Adult Literacy Rate, Female (%):					•••
Adult Literacy Rate, Male (%):					•••
Adult Literacy Rate, Total (%):					•••
Public Education Expenditures (% of GDP): 2006					8.17
Primary School Enrolment Ratio, Net (%):					•••
Secondary School Enrolment Ratio, N	let (%):				•••
		Health			
Public Health Expenditures (% of GDP): 2005					4.51
Health Expenditures per Person (USD): 2005					60.00
Vital Statistics	1990	1995	2000	2005	2006
Crude Birth Rate (per 1000)	24.90	24.30	22.50	18.80	17.90
Crude Death Rate (per 1000)	8.70	9.00	9.10	8.70	8.50
Infant Mortality Rate (per 1000)	64.00	58.00	52.00	47.00	46.00

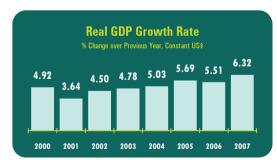




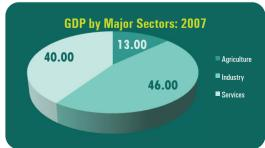
Indonesia

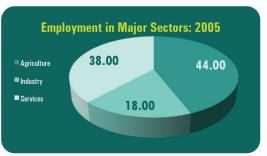


Demographic and Social Overview					
Total Land Area (sq km)	1,811,570				
Total Population	225,630,065				
Population Density (per sq km; 2007)	124.55				
Capital City	Jakarta				
Other Large Cities	Surabaya, Bandung, Medan				
Official Language	Bahasa Indonesia				
National Currency Unit	Indonesian Rupiah (IDR)				
National Statistical Office	http://www.bps.go.id				
Economic Overview					
GDP, Current Market Prices, 2007 (Million IDR)	3,957,403,900				
GDP, Current Market Prices, 2007 (Million USD)	432,817				
GDP, per capita, 2007 (USD)	1,869				
Total Consumption, Current Prices, 2007 (Million IDR)	2,813,953,856				
Total Consumption, Current Prices, 2007 (Million USD)	307,759				
Debt Service Payments, 2007 (Million USD)	14,646.77				
Official Exchange Rate (Annual Average), 2007 (IDR per USD)	9,141.00				









Indonesia

Labour Force					
Labour Force Participation Rate, Female: 2006 (% of Female Population Ages 15-64)					53.30
Labour Force Participation Rate, Ma	le: 2006 (% o	f Male Population	Ages 15-64)		87.20
Labour Force Participation Rate, Tot	al: 2006 (% o	f Total Population A	Ages 15-64)		70.30
		Trade			
Total Merchandise Exports to World	(Million USD)	: 2007			114,098.00
Total Merchandise Imports from Wo	rld (Million U	SD): 2007			74,473.20
Intra-OIC Merchandise Exports (Mill	ion USD): 200	7			12,813.85
Intra-OIC Merchandise Imports (Mil	lion USD): 200)7			16,603.84
		Education			
Adult Literacy Rate, Female (%): 2007					87.99
Adult Literacy Rate, Male (%): 2007					94.92
Adult Literacy Rate, Total (%): 2007					91.42
Public Education Expenditures (% of GDP): 2006					3.60
Primary School Enrolment Ratio, Net (%): 2006					95.52
Secondary School Enrolment Ratio, I	Secondary School Enrolment Ratio, Net (%): 2006				
		Health			
Public Health Expenditures (% of GDP): 2005					0.98
Health Expenditures per Person (USD): 2005					26.00
Vital Statistics	1990	1995	2000	2005	2006
Crude Birth Rate (per 1000)	25.40	22.80	21.30	19.90	19.60
Crude Death Rate (per 1000)	8.70	7.90	7.50	7.30	7.20
Infant Mortality Rate (per 1000)	60.00	48.00	36.00	28.00	26.40

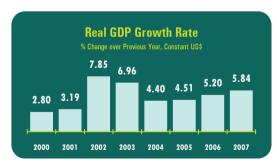




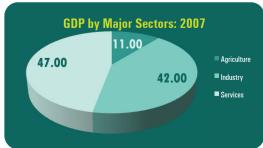
Iran

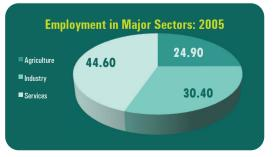


Demographic and Social Overview					
Total Land Area (sq km)	1,622,000				
Total Population	71,021,039				
Population Density (per sq km; 2007)	43.61				
Capital City	Tehran				
Other Large Cities	Mashhad, Esfahan, Tabriz				
Official Language	Farsi (Persian)				
National Currency Unit	Iranian Rial (IRR)				
National Statistical Office	http://www.sci.org.ir				
Economic Overview					
GDP, Current Market Prices, 2007 (Million IRR)	2,690,913,950				
GDP, Current Market Prices, 2007 (Million USD)	289,933				
GDP, per capita, 2007 (USD)	4,072				
Total Consumption, Current Prices, 2007 (Million IRR)	1,518,888,609				
Total Consumption, Current Prices, 2007 (Million USD)	163,653				
Debt Service Payments, 2007 (Million USD)	3,313.79				
Official Exchange Rate (Annual Average), 2007 (IRR per USD)	9,281.15				










Iran



Labour Force					
Labour Force Participation Rate, Female: 2006 (% of Female Population Ages 15-64)					41.90
Labour Force Participation Rate, Male: 2006 (% of Male Population Ages 15-64)					75.70
Labour Force Participation Rate, Tot	al: 2006 (% o	f Total Population A	Ages 15-64)		59.00
		Trade			
Total Merchandise Exports to World (Million USD): 2007					81,706.30
Total Merchandise Imports from Wo	rld (Million U	SD): 2007			55,917.30
Intra-OIC Merchandise Exports (Mill	ion USD): 200	7			10,845.69
Intra-OIC Merchandise Imports (Mil	lion USD): 200)7			14,497.55
		Education			
Adult Literacy Rate, Female (%): 2007					79.37
Adult Literacy Rate, Male (%): 2007				89.96	
Adult Literacy Rate, Total (%): 2007					84.71
Public Education Expenditures (% of GDP): 2007					5.49
Primary School Enrolment Ratio, Net (%): 2006				93.58	
Secondary School Enrolment Ratio, Net (%): 2005				77.25	
		Health			
Public Health Expenditures (% of GDP): 2005					4.35
Health Expenditures per Person (USD): 2005					212.00
Vital Statistics	1990	1995	2000	2005	2006
Crude Birth Rate (per 1000)	33.90	23.90	19.00	18.30	18.30
Crude Death Rate (per 1000)	7.20	5.90	5.40	5.30	5.30
Infant Mortality Rate (per 1000)	54.00	43.00	36.00	31.00	30.00

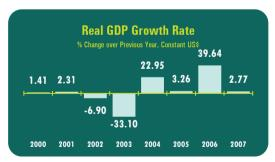


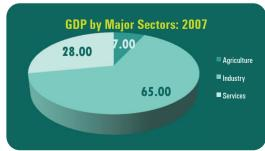


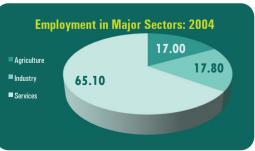
Iraq



Demographic and Social Overview					
Total Land Area (sq km)	437,370				
Total Population	•••				
Population Density (per sq km; 2007)	•••				
Capital City	Baghdad				
Other Large Cities	Diyala, As-Sulaymaniyah, Irbil				
Official Language	Arabic				
National Currency Unit	Iraqi Dinar (IQD)				
National Statistical Office	http://iraqcosit.org				
Economic Overview					
GDP, Current Market Prices, 2007 (Million IQD)	87,454,497				
GDP, Current Market Prices, 2007 (Million USD)	69,709				
GDP, per capita, 2007 (USD)	2,404				
Total Consumption, Current Prices, (Million IQD)	•••				
Total Consumption, Current Prices, (Million USD)					
Debt Service Payments, 2007 (Million USD)	0.00				
Official Exchange Rate (Annual Average), 2007 (IQD per USD)	1,254.57				









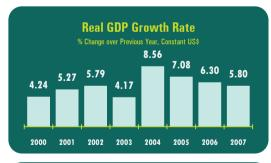


Labour Force					
Labour Force Participation Rate, Female: 2006 (% of Female Population Ages 15-64)					•••
Labour Force Participation Rate, Ma	le: 2006 (% o	f Male Population	Ages 15-64)		•••
Labour Force Participation Rate, Total	al: 2006 (% o	f Total Population	Ages 15-64)		•••
		Trade			
Total Merchandise Exports to World (Million USD): 2007					28,112.40
Total Merchandise Imports from Wo	rld (Million U	SD): 2007			15,867.60
Intra-OIC Merchandise Exports (Mill	ion USD): 200	7			1,533.21
Intra-OIC Merchandise Imports (Mill	ion USD): 200)7			9,376.73
		Education			
Adult Literacy Rate, Female (%): 2000					64.17
Adult Literacy Rate, Male (%): 2000					84.09
Adult Literacy Rate, Total (%): 2000					74.05
Public Education Expenditures (% of GDP):					•••
Primary School Enrolment Ratio, Net (%): 2004					88.61
Secondary School Enrolment Ratio, Net (%): 2005					38.37
		Health			
Public Health Expenditures (% of GDP): 2005					3.05
Health Expenditures per Person (USD): 2005					59.00
Vital Statistics	1990	1995	2000	2005	2006
Crude Birth Rate (per 1000)	39.20	38.60	•••	•••	•••
Crude Death Rate (per 1000)	8.50	9.90	•••	•••	•••
Infant Mortality Rate (per 1000)	41.80	38.30	•••	•••	•••

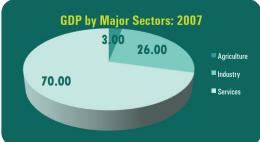
Jordan

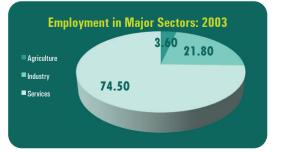


Demographic and Social Overview				
Total Land Area (sq km)	89,213			
Total Population	5,718,855			
Population Density (per sq km; 2007)	64.81			
Capital City	Amman			
Other Large Cities	Az-Zarqa, Irbid, As-Salt			
Official Language	Arabic			
National Currency Unit	Jordanian Dinar (JOD)			
National Statistical Office	http://www.dos.gov.jo			
Economic Overview				
GDP, Current Market Prices, 2007 (Million JOD)	11,148			
GDP, Current Market Prices, 2007 (Million USD)	15,724			
GDP, per capita, 2007 (USD)	2,654			
Total Consumption, Current Prices, 2007 (Million JOD)	12,207			
Total Consumption, Current Prices, 2007 (Million USD)	17,217			
Debt Service Payments, 2007 (Million USD)	762.77			
Official Exchange Rate (Annual Average), 2007 (JOD per USD)	0.71			










Jordan



Labour Force					
Labour Force Participation Rate, Female: 2006 (% of Female Population Ages 15-64)					29.50
Labour Force Participation Rate, Ma	le: 200 6 (% o	f Male Population	Ages 15-64)		79.40
Labour Force Participation Rate, Total	al: 2006 (% o	f Total Population	Ages 15-64)		55.30
		Trade			
Total Merchandise Exports to World (Million USD): 2007					5,534.00
Total Merchandise Imports from Wo	rld (Million U	SD): 2007			13,530.90
Intra-OIC Merchandise Exports (Mill	ion USD): 200	7			2,619.01
Intra-OIC Merchandise Imports (Mill	ion USD): 200)7			5,207.16
		Education			
Adult Literacy Rate, Female (%): 2007					89.42
Adult Literacy Rate, Male (%): 2007					96.52
Adult Literacy Rate, Total (%): 2007					93.08
Public Education Expenditures (% of GDP):					•••
Primary School Enrolment Ratio, Net (%): 2006					89.65
Secondary School Enrolment Ratio, Net (%): 2006				82.28	
		Health			
Public Health Expenditures (% of GDP): 2005					4.76
Health Expenditures per Person (USD): 2005					241.00
Vital Statistics	1990	1995	2000	2005	2006
Crude Birth Rate (per 1000)	36.20	33.30	29.70	27.80	29.10
Crude Death Rate (per 1000)	6.30	5.10	4.30	3.30	3.60
Infant Mortality Rate (per 1000)	33.00	29.00	25.00	22.00	21.40

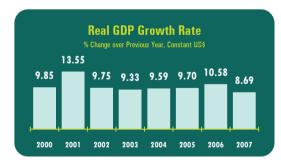




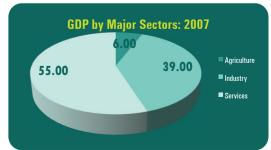
Kazakhstan

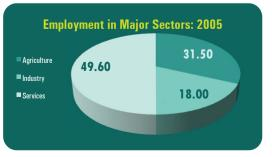


Demographic and Social Overview					
Total Land Area (sq km)	2,724,730				
Total Population	15,481,263				
Population Density (per sq km; 2007)	5.73				
Capital City	Astana				
Other Large Cities	Almaty, Qaraghandy, Shymkent				
Official Language	Kazakh				
National Currency Unit	Tenge (KZT)				
National Statistical Office	http://www.stat.kz				
Economic Overview					
GDP, Current Market Prices, 2007 (Million KZT)	12,763,212				
GDP, Current Market Prices, 2007 (Million USD)	104,143				
GDP, per capita, 2007 (USD)	6,753				
Total Consumption, Current Prices, 2007 (Million KZT)	7,591,523				
Total Consumption, Current Prices, 2007 (Million USD)	61,944				
Debt Service Payments, 2007 (Million USD)	27,522.71				
Official Exchange Rate (Annual Average), 2007 (KZT per USD)	122.55				





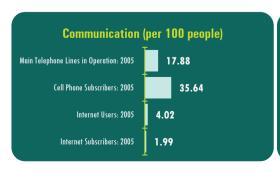




Kazakhstan



Labour Force					
Labour Force Participation Rate, Female: 2006 (% of Female Population Ages 15-64)					74.40
Labour Force Participation Rate, Male: 2006 (% of Male Population Ages 15-64)					80.40
Labour Force Participation Rate, Total	al: 2006 (% o	f Total Population A	Ages 15-64)		77.30
		Trade			
Total Merchandise Exports to World (Million USD): 2007					37,567.80
Total Merchandise Imports from Wo	rld (Million U	SD): 2007			36,339.10
Intra-OIC Merchandise Exports (Milli	ion USD): 200	7			4,020.82
Intra-OIC Merchandise Imports (Mill	ion USD): 200)7			2,270.15
		Education			
Adult Literacy Rate, Female (%): 2007					99.48
Adult Literacy Rate, Male (%): 2007					99.78
Adult Literacy Rate, Total (%): 2007					99.62
Public Education Expenditures (% of GDP): 2005					2.26
Primary School Enrolment Ratio, Net (%): 2007					90.21
Secondary School Enrolment Ratio, Net (%): 2007				86.19	
		Health			
Public Health Expenditures (% of GDP): 2006					2.20
Health Expenditures per Person (USD): 2006				204.00	
Vital Statistics	1990	1995	2000	2005	2006
Crude Birth Rate (per 1000)	21.70	16.70	14.70	18.40	19.70
Crude Death Rate (per 1000)	7.70	10.20	10.10	10.40	10.30
Infant Mortality Rate (per 1000)	50.50	50.00	37.10	27.40	25.80

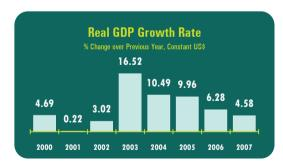




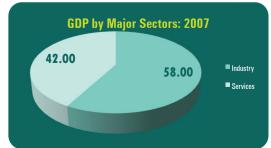
Kuwait

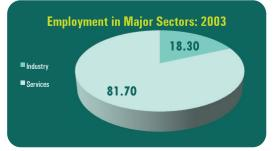


Demographic and Social Overview					
Total Land Area (sq km)	17,818				
Total Population	2,662,966				
Population Density (per sq km; 2007)	149.44				
Capital City	Kuwait City				
Other Large Cities	Al-Jahra, As-Salimiyah, Hawalli, Al-Ahmady				
Official Language	Arabic				
National Currency Unit	Kuwaiti Dinar (KWD)				
National Statistical Office	http://www.mop.gov.kw				
Economic Overview					
GDP, Current Market Prices, 2007 (Million KWD)	31,258				
GDP, Current Market Prices, 2007 (Million USD)	109,981				
GDP, per capita, 2007 (USD)	38,574				
Total Consumption, Current Prices, 2006 (Million KWD)	12,115				
Total Consumption, Current Prices, 2006 (Million USD)	41,751				
Debt Service Payments, 2007 (Million USD)	<u> </u>				
Official Exchange Rate (Annual Average), 2007 (KWD per USD	0.28				










Kuwait



Labour Force					
Labour Force Participation Rate, Female: 2006 (% of Female Population Ages 15-64)					
Labour Force Participation Rate, Mal	e: 2006 (% o	f Male Population	Ages 15-64)		86.10
Labour Force Participation Rate, Tota	ıl: 2006 (% o	f Total Population	Ages 15-64)		73.30
Trade					
Total Merchandise Exports to World	(Million USD)	: 2007			47,098.50
Total Merchandise Imports from Wo	rld (Million U	SD): 2007			20,940.30
Intra-OIC Merchandise Exports (Milli	ion USD): 200	7			7,395.86
Intra-OIC Merchandise Imports (Mill	ion USD): 200)7			4,235.83
		Education			
Adult Literacy Rate, Female (%): 2007					92.15
Adult Literacy Rate, Male (%): 2007		94.95			
Adult Literacy Rate, Total (%): 2007		93.91			
Public Education Expenditures (% of	GDP): 2006				3.62
Primary School Enrolment Ratio, Net	(%): 2006				83.47
Secondary School Enrolment Ratio, N	let (%): 2006				76.62
		Health			
Public Health Expenditures (% of GDP): 2005					1.70
Health Expenditures per Person (USD): 2005					687.00
Vital Statistics	1990	1995	2000	2005	2006
Crude Birth Rate (per 1000)	24.80	25.90	19.70	20.70	20.90
Crude Death Rate (per 1000)	2.50	2.40	2.20	1.90	1.80
Infant Mortality Rate (per 1000)	13.90	11.40	8.50	9.70	9.50

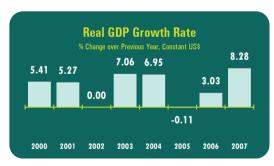




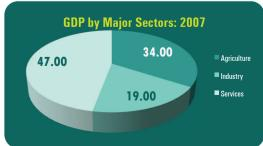
Kyrgyzstan

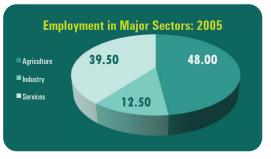


Demographic and Social Overview				
Total Land Area (sq km)	198,500			
Total Population	5,242,827			
Population Density (per sq km; 2007)	27.33			
Capital City	Bishkek			
Other Large Cities	Osh, Dzhalal-Abad, Karakol			
Official Language	Kyrgyz, Russian			
National Currency Unit	Kyrgyz Republic Som (KGS)			
National Statistical Office	http://www.stat.kg			
Economic Overview				
GDP, Current Market Prices, 2007 (Million KGS)	139,749			
GDP, Current Market Prices, 2007 (Million USD)	3,745			
GDP, per capita, 2007 (USD)	704			
Total Consumption, Current Prices, 2006 (Million KGS)	135,552			
Total Consumption, Current Prices, 2006 (Million USD)	3,375			
Debt Service Payments, 2007 (Million USD)	186.90			
Official Exchange Rate (Annual Average), 2007 (KGS per USD)	37.32			














Labour Force					
Labour Force Participation Rate, Female: 2006 (% of Female Population Ages 15-64)					59.70
Labour Force Participation Rate, Ma	le: 2006 (% d	of Male Population	Ages 15-64)		77.50
Labour Force Participation Rate, Total	al: 2006 (% o	f Total Population A	Ages 15-64)		68.50
		Trade			
Total Merchandise Exports to World	(Million USD)	: 2007			877.00
Total Merchandise Imports from Wo	rld (Million U	SD): 2007			5,657.37
Intra-OIC Merchandise Exports (Mill	ion USD): 200)7			479.84
Intra-OIC Merchandise Imports (Mill	ion USD): 200	07			559.89
		Education			
Adult Literacy Rate, Female (%): 2007					99.10
Adult Literacy Rate, Male (%): 2007					99.51
Adult Literacy Rate, Total (%): 2007					99.30
Public Education Expenditures (% of GDP): 2006					5.58
Primary School Enrolment Ratio, Net (%): 2006					85.86
Secondary School Enrolment Ratio, N	let (%): 200 6)			80.48
		Health			
Public Health Expenditures (% of GDP): 2005					2.46
Health Expenditures per Person (USD): 2005					29.00
Vital Statistics	1990	1995	2000	2005	2006
Crude Birth Rate (per 1000)	29.30	26.00	19.80	21.40	23.30
Crude Death Rate (per 1000)	7.00	8.20	7.00	7.20	7.40
Infant Mortality Rate (per 1000)	62.90	52.60	44.00	36.80	35.60

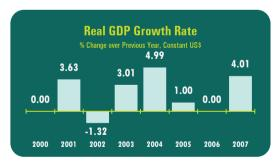




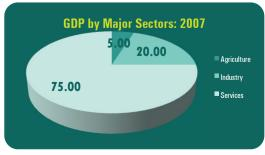
Lebanon



Demographic and Social Overview					
Total Land Area (sq km)	10,452				
Total Population	4,097,076				
Population Density (per sq km; 2007)	400.50				
Capital City	Beirut				
Other Large Cities	Tripoli, Zahlah, Sidon(Sayda),Tyr				
Official Language	Arabic				
National Currency Unit	Lebanese Pound (LBP)				
National Statistical Office	http://www.cas.gov.lb				
Economic Overview					
GDP, Current Market Prices, 2007 (Million LBP)	37,144,363				
GDP, Current Market Prices, 2007 (Million USD)	24,640				
GDP, per capita, 2007 (USD)	6,011				
Total Consumption, Current Prices, 2006 (Million LBP)	35,685,881				
Total Consumption, Current Prices, 2006 (Million USD)	23,672				
Debt Service Payments, 2007 (Million USD)	4,541.25				
Official Exchange Rate (Annual Average), 2007 (LBP per USD)	1,507.50				







Lebanon



Labour Force					
Labour Force Participation Rate, Female: 2006 (% of Female Population Ages 15-64)					36.80
Labour Force Participation Rate, Ma	le: 2006 (% o	of Male Population	Ages 15-64)		84.10
Labour Force Participation Rate, Tot	al: 2006 (% o	f Total Population	Ages 15-64)		59.60
		Trade			
Total Merchandise Exports to World	(Million USD)	: 2007			3,329.15
Total Merchandise Imports from Wo	rld (Million U	SD): 2007			12,955.10
Intra-OIC Merchandise Exports (Mil	ion USD): 200)7			2,349.77
Intra-OIC Merchandise Imports (Mil	lion USD): 200	07			3,857.09
		Education			
Adult Literacy Rate, Female (%):					•••
Adult Literacy Rate, Male (%):					•••
Adult Literacy Rate, Total (%):					•••
Public Education Expenditures (% of GDP): 2007					2.67
Primary School Enrolment Ratio, Ne	t (%): 2006				81.93
Secondary School Enrolment Ratio, I	Net (%): 2006				73.02
		Health			
Public Health Expenditures (% of Gl	P): 2005				3.78
Health Expenditures per Person (USD): 2005					460.00
Vital Statistics	1990	1995	2000	2005	2006
Crude Birth Rate (per 1000)	25.60	23.50	20.60	18.60	18.40
Crude Death Rate (per 1000)	7.20	7.10	7.10	7.00	7.00
Infant Mortality Rate (per 1000)	32.00	30.00	28.00	26.50	26.20

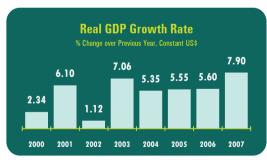




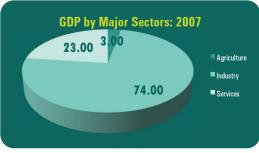
Libya



Demographic and Social Overview					
Total Land Area (sq km)	1,759,540				
Total Population	6,156,488				
Population Density (per sq km; 2007)	3.50				
Capital City	Tripoli				
Other Large Cities	Banghazi, Misurata(Misratah), Tobruq				
Official Language	Arabic				
National Currency Unit	Libyan Dinar (LYD)				
National Statistical Office	http://www.nidaly.org				
Economic Overview					
GDP, Current Market Prices, 2007 (Million LYD)	78,400				
GDP, Current Market Prices, 2007 (Million USD)	62,060				
GDP, per capita, 2007 (USD)	10,074				
Total Consumption, Current Prices, 2002 (Million LYD)	17,948				
Total Consumption, Current Prices, 2002 (Million USD)	14,125				
Debt Service Payments, 2007 (Million USD)	_				
Official Exchange Rate (Annual Average), 2007 (LYD per USD)	1.26				

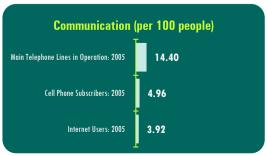






Libya

Labour Force					
Labour Force Participation Rate, Female: 2006 (% of Female Population Ages 15-64)					36.30
Labour Force Participation Rate, Ma	ile: 2006 (% o	f Male Population	Ages 15-64)		84.30
Labour Force Participation Rate, Tot	al: 2006 (% o	f Total Population	Ages 15-64)		61.40
		Trade			
Total Merchandise Exports to World	(Million USD)	: 2007			43,673.80
Total Merchandise Imports from Wo	orld (Million U	SD): 2007			13,042.60
Intra-OIC Merchandise Exports (Mil	lion USD): 200)7			2,531.68
Intra-OIC Merchandise Imports (Mil	lion USD): 200)7			2,505.35
		Education			
Adult Literacy Rate, Female (%): 2007					78.44
Adult Literacy Rate, Male (%): 2007	1				94.45
Adult Literacy Rate, Total (%): 2007					86.78
Public Education Expenditures (% of GDP):					•••
Primary School Enrolment Ratio, Ne	et (%):				•••
Secondary School Enrolment Ratio,	Net (%):				•••
		Health			
Public Health Expenditures (% of G	DP): 2005				2.22
Health Expenditures per Person (USD): 2005					223.00
Vital Statistics	1990	1995	2000	2005	2006
Crude Birth Rate (per 1000)	26.60	24.00	23.90	23.70	23.50
Crude Death Rate (per 1000)	4.80	4.20	4.00	4.10	4.10
Infant Mortality Rate (per 1000)	35.00	25.00	20.00	17.50	17.00

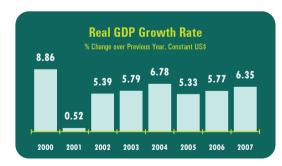




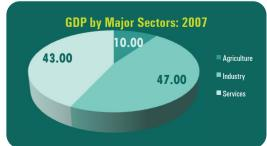
Malaysia

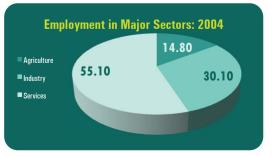


Demographic and Social Overview				
Total Land Area (sq km)	328,550			
Total Population	26,549,518			
Population Density (per sq km; 2007)	80.81			
Capital City	Kuala Lumpur			
Other Large Cities	Ipoh, Johor Baharu, Melaka			
Official Language	Malay			
National Currency Unit	Ringgit (MYR)			
National Statistical Office	http://www.statistics.gov.my			
Economic Overview				
GDP, Current Market Prices, 2007 (Million MYR)	641,864			
GDP, Current Market Prices, 2007 (Million USD)	186,720			
GDP, per capita, 2007 (USD)	7,027			
Total Consumption, Current Prices, 2007 (Million MYR)	390,640			
Total Consumption, Current Prices, 2007 (Million USD)	113,637			
Debt Service Payments, 2007 (Million USD)	10,006.08			
Official Exchange Rate (Annual Average), 2007 (MYR per USD)	3.44			










Malaysia



		Labour Force			
Labour Force Participation Rate, Female: 2006 (% of Female Population Ages 15-64)					48.50
Labour Force Participation Rate, Ma	le: 2006 (% o	f Male Population	Ages 15-64)		83.30
Labour Force Participation Rate, Tot	al: 2006 (% o	f Total Population	Ages 15-64)		66.20
		Trade			
Total Merchandise Exports to World	(Million USD)	: 2007			176,207.00
Total Merchandise Imports from Wo	rld (Million U	SD): 2007			146,982.00
Intra-OIC Merchandise Exports (Mil	lion USD): 200	7			15,380.10
Intra-OIC Merchandise Imports (Mil	lion USD): 200	7			12,376.84
		Education			
Adult Literacy Rate, Female (%): 2007					89.56
Adult Literacy Rate, Male (%): 2007					94.19
Adult Literacy Rate, Total (%): 2007		91.90			
Public Education Expenditures (% of GDP): 2004					5.92
Primary School Enrolment Ratio, Ne	t (%): 2005				99.88
Secondary School Enrolment Ratio, I	Net (%): 2005				68.73
		Health			
Public Health Expenditures (% of Gl	P): 2005				1.88
Health Expenditures per Person (USD): 2005					222.00
Vital Statistics	1990	1995	2000	2005	2006
Crude Birth Rate (per 1000)	29.70	25.80	23.50	21.50	21.10
Crude Death Rate (per 1000)	5.30	4.80	4.60	4.50	4.50
Infant Mortality Rate (per 1000)	10.00	9.80			

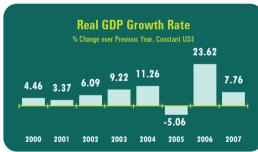


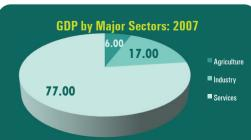


Maldives

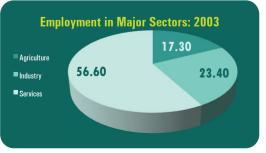


Demographic and Social Overview					
Total Land Area (sq km)	298				
Total Population	305,340				
Population Density (per sq km; 2007)	1017.80				
Capital City	Malé				
Other Large Cities	Gan				
Official Language	Dhivehi				
National Currency Unit	Rufiyaa (MVR)				
National Statistical Office	http://www.planning.gov.mv				
Economic Overview					
GDP, Current Market Prices, 2007 (Million MVR)	13,508				
GDP, Current Market Prices, 2007 (Million USD)	1,055				
GDP, per capita, 2007 (USD)	3,454				
Total Consumption, Current Prices, 2004 (Million MVR)	5,352				
Total Consumption, Current Prices, 2004 (Million USD)	418				
Debt Service Payments, 2007 (Million USD)	44.65				
Official Exchange Rate (Annual Average), 2007 (MVR per USD)	12.80				










Maldives



Labour Force					
Labour Force Participation Rate, Female: 2006 (% of Female Population Ages 15-64)					50.80
Labour Force Participation Rate, Mal	e: 200 6 (% o	f Male Population	Ages 15-64)		73.10
Labour Force Participation Rate, Tota	l: 2006 (% o	f Total Population A	Ages 15-64)		62.20
		Trade			
Total Merchandise Exports to World	Million USD)	: 2007			172.03
Total Merchandise Imports from Wor	ld (Million U	SD): 2007			1,143.90
Intra-OIC Merchandise Exports (Milli	on USD): 200	7			15.73
Intra-OIC Merchandise Imports (Milli	on USD): 200)7			363.74
		Education			
Adult Literacy Rate, Female (%): 2007					97.12
Adult Literacy Rate, Male (%): 2007					
Adult Literacy Rate, Total (%): 2007					97.05
Public Education Expenditures (% of GDP): 2006					7.88
Primary School Enrolment Ratio, Net (%): 2006					97.38
Secondary School Enrolment Ratio, N	et (%): 200 6				67.14
		Health			
Public Health Expenditures (% of GDP): 2005					10.61
Health Expenditures per Person (USD): 2005					316.00
Vital Statistics	1990	1995	2000	2005	2006
Crude Birth Rate (per 1000)	38.70	30.60	23.90	22.90	23.10
Crude Death Rate (per 1000)	9.30	7.90	6.80	6.00	5.90
Infant Mortality Rate (per 1000)	78.10	61.90	42.60	28.40	26.30






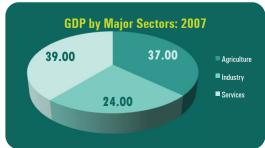
Mali

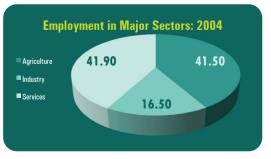


Demographic and Social Overview				
Total Land Area (sq km)	1,220,190			
Total Population	12,334,168			
Population Density (per sq km; 2007)	10.11			
Capital City	Bamako			
Other Large Cities	Segou, Mopti, Sikass			
Official Language	French			
National Currency Unit	CFAF (XOF)			
National Statistical Office	http://www.dnsi.gov.ml			
Economic Overview				
GDP, Current Market Prices, 2007 (Million XOF)	3,277,984			
GDP, Current Market Prices, 2007 (Million USD)	6,840			
GDP, per capita, 2007 (USD)	554			
Total Consumption, Current Prices, 2007 (Million XOF)	2,845,224			
Total Consumption, Current Prices, 2007 (Million USD)	5,937			
Debt Service Payments, 2007 (Million USD)	63.80			
Official Exchange Rate (Annual Average), 2007 (XOF per USD)	479.27			













Labour Force					
Labour Force Participation Rate, Female: 2006 (% of Female Population Ages 15-64)					74.90
Labour Force Participation Rate, Ma	le: 2006 (% o	f Male Population	Ages 15-64)		84.00
Labour Force Participation Rate, Tot	al: 2006 (% o	f Total Population	Ages 15-64)		79.30
		Trade			
Total Merchandise Exports to World	(Million USD)	: 2007			234.73
Total Merchandise Imports from Wo	rld (Million U	SD): 2007			2,840.61
Intra-OIC Merchandise Exports (Mill	ion USD): 200	7			54.37
Intra-OIC Merchandise Imports (Mil	lion USD): 200	7			813.44
		Education			
Adult Literacy Rate, Female (%): 2007					16.02
Adult Literacy Rate, Male (%): 2007					
Adult Literacy Rate, Total (%): 2007					
Public Education Expenditures (% of GDP): 2006					4.59
Primary School Enrolment Ratio, Net (%): 2006					60.51
Secondary School Enrolment Ratio, Net (%):					•••
		Health			
Public Health Expenditures (% of GDP): 2005					2.93
Health Expenditures per Person (USD): 2005					28.00
Vital Statistics	1990	1995	2000	2005	2006
Crude Birth Rate (per 1000)	51.60	51.40	49.60	48.30	48.20
Crude Death Rate (per 1000)	19.80	18.50	17.00	15.40	15.00
Infant Mortality Rate (per 1000)	140.00	131.00	124.00	120.00	119.20

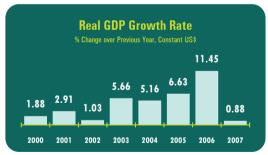




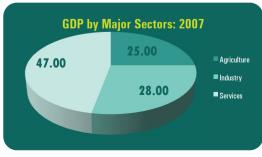
Mauritania



Demographic and Social Overview				
Total Land Area (sq km)	1,025,520			
Total Population	3,120,981			
Population Density (per sq km; 2007)	3.03			
Capital City	Novakchott			
Other Large Cities	Novadhibov, Kaedi, Kiffa			
Official Language	Arabic, Wolof			
National Currency Unit	Ouguyia (MRO)			
National Statistical Office	http://www.ons.mr			
Economic Overview				
GDP, Current Market Prices, 2007 (Million MRO)	719,682			
GDP, Current Market Prices, 2007 (Million USD)	2,732			
GDP, per capita, 2007 (USD)	874			
Total Consumption, Current Prices, 2007 (Million MRO)	577,080			
Total Consumption, Current Prices, 2007 (Million USD)	2,148			
Debt Service Payments, 2007 (Million USD)	123.02			
Official Exchange Rate (Annual Average), 2005 (MRO per USD)	265.53			









Mauritania

		Labour Force			
Labour Force Participation Rate, Female: 2006 (% of Female Population Ages 15-64)					56.70
Labour Force Participation Rate, Ma	le: 2006 (% o	f Male Population	Ages 15-64)		85.40
Labour Force Participation Rate, Tot	al: 2006 (% o	f Total Population	Ages 15-64)		71.10
		Trade			
Total Merchandise Exports to World	(Million USD)	: 2007			1,687.27
Total Merchandise Imports from Wo	rld (Million U	SD): 2007			1,820.34
Intra-OIC Merchandise Exports (Mil	lion USD): 200	7			205.65
Intra-OIC Merchandise Imports (Mil	lion USD): 200	7			284.31
		Education			
Adult Literacy Rate, Female (%): 2007					48.28
Adult Literacy Rate, Male (%): 2007					63.30
Adult Literacy Rate, Total (%): 2007					55.80
Public Education Expenditures (% of GDP): 2006					2.88
Primary School Enrolment Ratio, Net (%): 2006					79.50
Secondary School Enrolment Ratio, Net (%): 2006					15.55
		Health			
Public Health Expenditures (% of GDP): 2005					1.71
Health Expenditures per Person (USD): 2005					17.00
Vital Statistics	1990	1995	2000	2005	2006
Crude Birth Rate (per 1000)	39.50	37.90	36.10	33.60	33.10
Crude Death Rate (per 1000)	11.20	10.10	9.10	8.20	8.00
Infant Mortality Rate (per 1000)	85.00	81.00	79.00	78.00	77.80






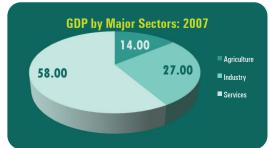
Morocco

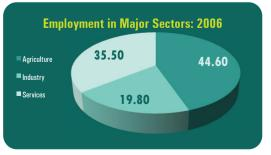


D emographi	c and Social Overview
Total Land Area (sq km)	710,850
Total Population	30,860,595
Population Density (per sq km; 2007)	69.15
Capital City	Rabat
Other Large Cities	Casablanca, Tangier, Fes, Agadir, Ad Dakhla, Laayoune
Official Language	Arabic
National Currency Unit	Dirham (MAD)
National Statistical Office	http://www.statistic-hcp.ma
Econ	omic Overview
GDP, Current Market Prices, 2007 (Million MAD)	601,558
GDP, Current Market Prices, 2007 (Million USD)	73,429
GDP, per capita, 2007 (USD)	2,316
Total Consumption, Current Prices, 2007 (Million M.	AD) 444,776
Total Consumption, Current Prices, 2007 (Million US	5D) 54,294
Debt Service Payments, 2007 (Million USD)	3,990.10
Official Exchange Rate (Annual Average), 2007 (MA	D per USD) 8.19










Morocco



Labour Force					
Labour Force Participation Rate, Female: 2006 (% of Female Population Ages 15-64)					28.70
Labour Force Participation Rate, Ma	le: 2006 (% o	f Male Population	Ages 15-64)		83.50
Labour Force Participation Rate, Total	al: 2006 (% o	f Total Population	Ages 15-64)		55.40
		Trade			
Total Merchandise Exports to World	(Million USD)	: 2007			15,838.60
Total Merchandise Imports from Wo	rld (Million U	SD): 2007			32,248.30
Intra-OIC Merchandise Exports (Mill	ion USD): 200)7			1,361.24
Intra-OIC Merchandise Imports (Mill	ion USD): 200)7			5,564.55
		Education			
Adult Literacy Rate, Female (%): 2007					43.22
Adult Literacy Rate, Male (%): 2007					
Adult Literacy Rate, Total (%): 2007					
Public Education Expenditures (% of GDP): 2006					
Primary School Enrolment Ratio, Net (%): 2006					88.11
Secondary School Enrolment Ratio, Net (%): 2003					34.51
		Health			
Public Health Expenditures (% of GDP): 2005					1.94
Health Expenditures per Person (USD): 2005					89.00
Vital Statistics	1990	1995	2000	2005	2006
Crude Birth Rate (per 1000)	29.00	25.40	23.60	22.60	22.40
Crude Death Rate (per 1000)	7.80	6.60	6.00	5.70	5.60
Infant Mortality Rate (per 1000)	69.00	56.00	45.00	36.00	34.20

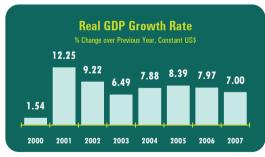




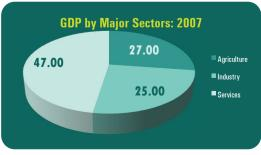
Mozambique



Demographic and Social Overview					
Total Land Area (sq km)	799,384				
Total Population	21,372,202				
Population Density (per sq km; 2007)	27.18				
Capital City	Maputo				
Other Large Cities	Beira, Sofala, Nampula				
Official Language	Portuguese				
National Currency Unit	Metical (MZM)				
National Statistical Office	http://www.ine.gov.mz				
Economic Overview					
GDP, Current Market Prices, 2007 (Million MZM)	200,419				
GDP, Current Market Prices, 2007 (Million USD)	7,756				
GDP, per capita, 2007 (USD)	362				
Total Consumption, Current Prices, 2007 (Million MZM)	168,156,341				
Total Consumption, Current Prices, 2007 (Million USD)	6,503				
Debt Service Payments, 2007 (Million USD)	40.80				
Official Exchange Rate (Annual Average), 2007 (MZM per USD)	25.84				






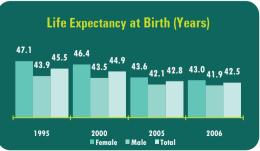




Mozambique

		Labour Force			
Labour Force Participation Rate, Female: 2006 (% of Female Population Ages 15-64)					84.90
Labour Force Participation Rate, Ma	le: 2006 (% of	Male Population	Ages 15-64)		82.80
Labour Force Participation Rate, Tot	al: 2006 (% of	Total Population	Ages 15-64)		83.90
		Trade			
Total Merchandise Exports to World	(Million USD):	2007			2,721.10
Total Merchandise Imports from Wo	rld (Million US	SD): 2007			3,758.22
Intra-OIC Merchandise Exports (Mill	ion USD): 200	7			46.14
Intra-OIC Merchandise Imports (Mil	lion USD): 200	7			220.78
		Education			
Adult Literacy Rate, Female (%): 2007					32.95
Adult Literacy Rate, Male (%): 2007					57.15
Adult Literacy Rate, Total (%): 2007					44.38
Public Education Expenditures (% of GDP): 2006					4.67
Primary School Enrolment Ratio, Net (%): 2006					76.05
Secondary School Enrolment Ratio, Net (%): 2006					4.20
		Health			
Public Health Expenditures (% of GDP): 2005					2.73
Health Expenditures per Person (USD): 2005					14.00
Vital Statistics	1990	1995	2000	2005	2006
Crude Birth Rate (per 1000)	43.50	43.50	43.50	41.10	40.30
Crude Death Rate (per 1000)	20.30	18.70	18.70	19.60	19.70
Infant Mortality Rate (per 1000)	158.00	145.00	122.00	100.00	95.60

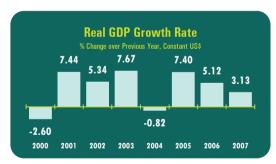




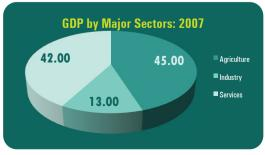
Niger



Demographic and Social Overview					
Total Land Area (sq km)	1,267,000				
Total Population	14,195,085				
Population Density (per sq km; 2007)	11.21				
Capital City	Niamey				
Other Large Cities	Zinder, Tahoua, Maradi, Agadez, Tillaberi, Dosso, Diffa				
Official Language	French				
National Currency Unit	CFAF (XOF)				
National Statistical Office	http://www.stat-niger.org				
Economic Overview					
GDP, Current Market Prices, 2007 (Million XOF)	1,968,522				
GDP, Current Market Prices, 2007 (Million USD)	4,107				
GDP, per capita, 2007 (USD)	289				
Total Consumption, Current Prices, 2005 (Million X	OF) 1,515,621				
Total Consumption, Current Prices, 2005 (Million U	SD) 2,873				
Debt Service Payments, 2007 (Million USD)	31.19				
Official Exchange Rate (Annual Average), 2007 (XO	F per USD) 479.27				







Niger



Labour Force					
Labour Force Participation Rate, Female: 2006 (% of Female Population Ages 15-64)					73.10
Labour Force Participation Rate, Ma	le: 2006 (% o	f Male Population	Ages 15-64)		95.80
Labour Force Participation Rate, Total	al: 2006 (% o	f Total Population A	Ages 15-64)		84.40
		Trade			
Total Merchandise Exports to World	(Million USD):	: 2007			435.24
Total Merchandise Imports from Wo	rld (Million US	SD): 2007			1,116.34
Intra-OIC Merchandise Exports (Mill	ion USD): 200	7			112.95
Intra-OIC Merchandise Imports (Mil	ion USD): 200	7			365.82
		Education			
Adult Literacy Rate, Female (%): 2007					16.44
Adult Literacy Rate, Male (%): 2007					44.30
Adult Literacy Rate, Total (%): 2007					30.45
Public Education Expenditures (% of GDP): 2006					3.38
Primary School Enrolment Ratio, Net (%): 2006					43.47
Secondary School Enrolment Ratio, Net (%): 2006				9.39	
		Health			
Public Health Expenditures (% of GDP): 2005					1.92
Health Expenditures per Person (USD): 2005					9.00
Vital Statistics	1990	1995	2000	2005	2006
Crude Birth Rate (per 1000)	55.70	54.40	52.20	49.80	49.40
Crude Death Rate (per 1000)	21.90	19.40	16.70	14.50	14.10
Infant Mortality Rate (per 1000)	191.00	176.00	159.00	150.00	148.20

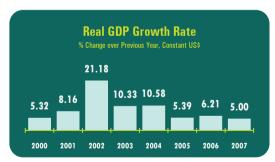




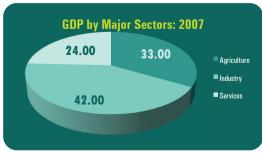
Nigeria




Demographic and Social Overview					
Total Land Area (sq km)	910,770				
Total Population	147,982,941				
Population Density (per sq km; 2007)	162.48				
Capital City	Abuja				
Other Large Cities	Lagos, Ibadan, Kano				
Official Language	English				
National Currency Unit	Naira (NGN)				
National Statistical Office	http://www.nigerianstat.gov.ng				
Economic Overview					
GDP, Current Market Prices, 2007 (Million NGN)	21,787,987				
GDP, Current Market Prices, 2007 (Million USD)	173,184				
GDP, per capita, 2007 (USD)	1,169				
Total Consumption, Current Prices, 2005 (Million NGN)	8,289,502				
Total Consumption, Current Prices, 2005 (Million USD)	56,612				
Debt Service Payments, 2007 (Million USD)	1,242.41				
Official Exchange Rate (Annual Average), 2007 (NGN per USD)	125.81				







Nigeria



Labour Force					
Labour Force Participation Rate, Female: 2006 (% of Female Population Ages 15-64)					46.70
Labour Force Participation Rate, Mal	e: 2006 (% of	Male Population	Ages 15-64)		85.90
Labour Force Participation Rate, Total	l: 2006 (% of	f Total Population	Ages 15-64)		66.20
		Trade			
Total Merchandise Exports to World	(Million USD):	: 2007			58,924.10
Total Merchandise Imports from Wor	ld (Million US	SD): 2007			38,013.90
Intra-OIC Merchandise Exports (Milli	on USD): 200	7			4,087.08
Intra-OIC Merchandise Imports (Milli	on USD): 200	7			2,725.54
		Education			
Adult Literacy Rate, Female (%): 2007					64.10
Adult Literacy Rate, Male (%): 2007					
Adult Literacy Rate, Total (%): 2007					
Public Education Expenditures (% of GDP):					•••
Primary School Enrolment Ratio, Net (%): 2005					63.42
Secondary School Enrolment Ratio, Net (%): 2005					25.53
		Health			
Public Health Expenditures (% of GDP): 2005					1.21
Health Expenditures per Person (USD): 2005					27.00
Vital Statistics	1990	1995	2000	2005	2006
Crude Birth Rate (per 1000)	47.10	45.30	43.40	41.00	40.40
Crude Death Rate (per 1000)	18.00	17.50	17.40	17.10	17.00
Infant Mortality Rate (per 1000)	120.00	120.00	107.00	100.00	98.60

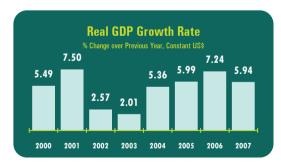




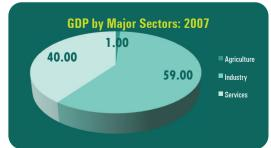
Oman

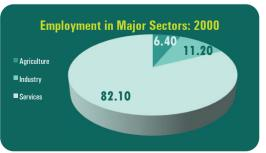


Demographic and Social Overview					
Total Land Area (sq km)	309,500				
Total Population	2,599,551				
Population Density (per sq km; 2007)	8.40				
Capital City	Muscat				
Other Large Cities	Nizwa (Nazvah), Samail				
Official Language	Arabic				
National Currency Unit	Omani Rial (OMR)				
National Statistical Office	http://www.moneoman.gov.om				
Economic Overview					
GDP, Current Market Prices, 2007 (Million OMR)	15,512				
GDP, Current Market Prices, 2007 (Million USD)	40,343				
GDP, per capita, 2007 (USD)	15,546				
Total Consumption, Current Prices, 2005 (Million OMR)	6,467				
Total Consumption, Current Prices, 2005 (Million USD)	16,819				
Debt Service Payments, 2007 (Million USD)	_				
Official Exchange Rate (Annual Average), 2007 (OMR per USD)	0.38				





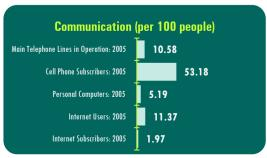




Oman



Labour Force							
Labour Force Participation Rate, Female: 2006 (% of Female Population Ages 15-64)					24.60		
Labour Force Participation Rate, Mal	e: 200 6 (% o	f Male Population	Ages 15-64)		82.40		
Labour Force Participation Rate, Tota	l: 2006 (% o	f Total Population A	Ages 15-64)		58.30		
	Trade						
Total Merchandise Exports to World	(Million USD)	: 2007			24,387.30		
Total Merchandise Imports from Wor	ld (Million U	SD): 2007			15,659.00		
Intra-OIC Merchandise Exports (Milli	on USD): 200)7			4,296.62		
Intra-OIC Merchandise Imports (Milli	on USD): 200)7			4,728.40		
		Education					
Adult Literacy Rate, Female (%): 2007					77.50		
Adult Literacy Rate, Male (%): 2007		89.36					
Adult Literacy Rate, Total (%): 2007							
Public Education Expenditures (% of GDP): 2006							
Primary School Enrolment Ratio, Net (%): 2006					74.08		
Secondary School Enrolment Ratio, Net (%): 2006				77.30			
		Health					
Public Health Expenditures (% of GDP): 2005					2.13		
Health Expenditures per Person (USD): 2005					312.00		
Vital Statistics	1990	1995	2000	2005	2006		
Crude Birth Rate (per 1000)	37.10	31.30	25.90	22.70	22.40		
Crude Death Rate (per 1000)	4.20	3.30	2.90	2.70	2.70		
Infant Mortality Rate (per 1000)	25.00	15.00	12.00	10.00	9.60		

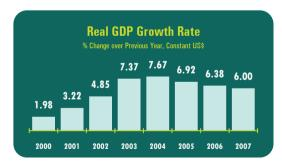




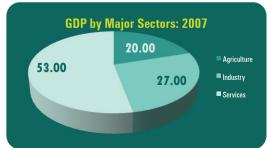
Pakistan

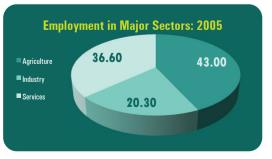


Demographic and Social Overview					
Total Land Area (sq km)	796,096				
Total Population	162,389,013				
Population Density (per sq km; 2007)	210.65				
Capital City	Islamabad				
Other Large Cities	Karachi, Lahore, Faisalabad				
Official Language	English, Urdu				
National Currency Unit	Pakistan Rupee (PKR)				
National Statistical Office	http://www.statpak.gov.pk				
Economic Overview					
GDP, Current Market Prices, 2007 (Million PKR)	9,918,000				
GDP, Current Market Prices, 2007 (Million USD)	163,290				
GDP, per capita, 2007 (USD)	996				
Total Consumption, Current Prices, 2007 (Million PKR)	7,429,975				
Total Consumption, Current Prices, 2007 (Million USD)	122,538				
Debt Service Payments, 2007 (Million USD)	2,601.42				
Official Exchange Rate (Annual Average), 2007 (PKR per USD)	60.74				









Pakistan



Labour Force					
Labour Force Participation Rate, Female: 2006 (% of Female Population Ages 15-64)					34.30
Labour Force Participation Rate, Mal	e: 200 6 (% o	f Male Population A	Ages 15-64)		85.30
Labour Force Participation Rate, Total	ıl: 2006 (% o	f Total Population A	Ages 15-64)		60.70
		Trade			
Total Merchandise Exports to World	(Million USD)	: 2007			19,388.00
Total Merchandise Imports from Wor	ld (Million U	SD): 2007			39,486.10
Intra-OIC Merchandise Exports (Milli	on USD): 200	7			6,434.54
Intra-OIC Merchandise Imports (Milli	ion USD): 200)7			14,855.94
		Education			
Adult Literacy Rate, Female (%): 2007					40.23
Adult Literacy Rate, Male (%): 2007					68.71
Adult Literacy Rate, Total (%): 2007					54.89
Public Education Expenditures (% of GDP): 2007					2.85
Primary School Enrolment Ratio, Net (%): 2006					65.62
Secondary School Enrolment Ratio, Net (%): 2006					29.67
		Health			
Public Health Expenditures (% of GDP): 2005					0.37
Health Expenditures per Person (USD): 2005					15.00
Vital Statistics	1990	1995	2000	2005	2006
Crude Birth Rate (per 1000)	41.40	36.40	29.10	26.10	25.60
Crude Death Rate (per 1000)	12.60	9.70	7.80	6.80	6.70
Infant Mortality Rate (per 1000)	100.00	93.00	85.00	79.00	77.80

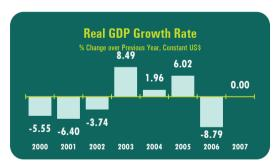


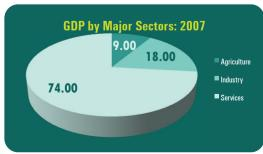


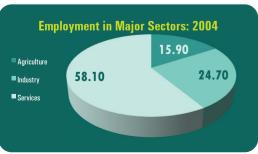
Palestine



Demographic and Social Overview					
Total Land Area (sq km)	6,004				
Total Population	3,868,915				
Population Density (per sq km; 2007)	642.68				
Capital City	Al-Quds				
Other Large Cities	Ramallah, Nablus, Bethlehem, Jericho, Gaza				
Official Language	Arabic				
National Currency Unit	Jordanian Dinar, USD, New Israeli Shekel				
National Statistical Office	http://www.pcbs.gov.ps				
Economic Overview					
GDP, Current Market Prices, 2007 (Million US\$)	5,458				
GDP, Current Market Prices, 2007 (Million USD)	5,458				
GDP, per capita, 2007 (USD)	1,359				
Total Consumption, Current Prices, 2007 (Million US\$)	23,243				
Total Consumption, Current Prices, 2007 (Million USD)	5,177				
Debt Service Payments, 2007 (Million USD)	_				
Official Exchange Rate (Annual Average), (US\$ per USD)	•••				








Palestine



		Labour Force			
Labour Force Participation Rate, Female: 2006 (% of Female Population Ages 15-64)					
Labour Force Participation Rate, Ma	le: 2006 (% o	f Male Population	Ages 15-64)		68.70
Labour Force Participation Rate, Tot	al: 2006 (% o	f Total Population	Ages 15-64)		40.50
		Trade			
Total Merchandise Exports to World	(Million USD)	: 2007			•••
Total Merchandise Imports from Wo	rld (Million U	SD): 2007			•••
Intra-OIC Merchandise Exports (Mil	lion USD): 200	7			•••
Intra-OIC Merchandise Imports (Mil	lion USD): 200)7			•••
		Education			
Adult Literacy Rate, Female (%): 2007					88.59
Adult Literacy Rate, Male (%): 2007					96.83
Adult Literacy Rate, Total (%): 2007					92.77
Public Education Expenditures (% of GDP):					•••
Primary School Enrolment Ratio, Net (%): 2006					75.98
Secondary School Enrolment Ratio, I	Net (%): 2006				89.59
		Health			
Public Health Expenditures (% of GI	DP):				•••
Health Expenditures per Person (USD):					•••
Vital Statistics	1990	1995	2000	2005	2006
Crude Birth Rate (per 1000)	•••	43.00	38.50	33.10	32.20
Crude Death Rate (per 1000)	•••	5.30	4.30	3.60	3.50
Infant Mortality Rate (per 1000)	34.00	28.00	24.00	21.00	20.40

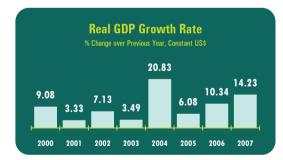




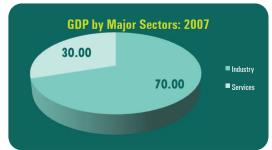
Qatar

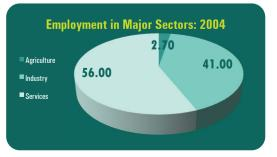


Demographic and Social Overview					
Total Land Area (sq km)	11,520				
Total Population	836,082				
Population Density (per sq km; 2007)	76.01				
Capital City	Doha				
Other Large Cities	Ar-Rayyan, Al- Wakrah				
Official Language	Arabic				
National Currency Unit	Qatari Riyal (QAR)				
National Statistical Office	http://www.planning.gov.qa				
Economic Overview					
GDP, Current Market Prices, 2007 (Million QAR)	232,485				
GDP, Current Market Prices, 2007 (Million USD)	63,870				
GDP, per capita, 2007 (USD)	75,978				
Total Consumption, Current Prices, 2005 (Million QAR)	45,934				
Total Consumption, Current Prices, 2005 (Million USD)	12,619				
Debt Service Payments, 2007 (Million USD)	_				
Official Exchange Rate (Annual Average), 2007 (QAR per USD)	3.64				











Qatar



Labour Force					
Labour Force Participation Rate, Female: 2006 (% of Female Population Ages 15-64)					37.20
Labour Force Participation Rate, Ma	le: 2006 (% o	f Male Population	Ages 15-64)		89.30
Labour Force Participation Rate, Tot	al: 2006 (% o	f Total Population	Ages 15-64)		74.60
		Trade			
Total Merchandise Exports to World	(Million USD)	: 2007			30,915.70
Total Merchandise Imports from Wo	rld (Million U	SD): 2007			21,696.10
Intra-OIC Merchandise Exports (Mill	ion USD): 200	7			2,672.71
Intra-OIC Merchandise Imports (Mil	lion USD): 200)7			4,033.70
		Education			
Adult Literacy Rate, Female (%): 2007					90.31
Adult Literacy Rate, Male (%): 2007					90.19
Adult Literacy Rate, Total (%): 2007					90.23
Public Education Expenditures (% of GDP): 2005					3.28
Primary School Enrolment Ratio, Net (%): 2006					93.51
Secondary School Enrolment Ratio, I	let (%): 2006				90.69
		Health			
Public Health Expenditures (% of GDP): 2005					3.20
Health Expenditures per Person (USD): 2005					2,186.00
Vital Statistics	1990	1995	2000	2005	2006
Crude Birth Rate (per 1000) 23.00 20.40 18.70					16.60
Crude Death Rate (per 1000)	Crude Death Rate (per 1000) 3.40 3.30 2.80				
Infant Mortality Rate (per 1000)	21.00	20.00	19.00	18.00	17.80

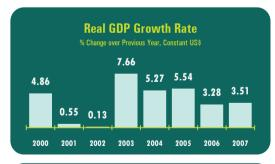




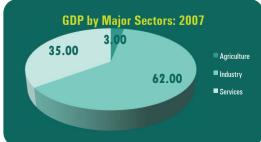
Saudi Arabia

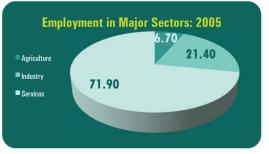


Demographic and Social Overview					
Total Land Area (sq km)	1,960,580				
Total Population	24,195,950				
Population Density (per sq km; 2007)	12.10				
Capital City	Riyadh				
Other Large Cities	Jeddah, Makkah (Mecca), Madina				
Official Language	Arabic				
National Currency Unit	Saudi Riyal (SAR)				
National Statistical Office	http://www.cdsi.gov.sa				
Economic Overview					
GDP, Current Market Prices, 2007 (Million SAR)	1,414,000				
GDP, Current Market Prices, 2007 (Million USD)	377,318				
GDP, per capita, 2007 (USD)	15,255				
Total Consumption, Current Prices, 2007 (Million SAR)	726,660				
Total Consumption, Current Prices, 2007 (Million USD)	193,879				
Debt Service Payments, 2007 (Million USD)	_				
Official Exchange Rate (Annual Average), 2007 (SAR per USD)	3.75				












Saudi Arabia

Labour Force						
Labour Force Participation Rate, Female: 2006 (% of Female Population Ages 15-64)					19.10	
Labour Force Participation Rate, Mal	e: 200 6 (% o	f Male Population	Ages 15-64)		82.20	
Labour Force Participation Rate, Total	ıl: 2006 (% o	f Total Population A	Ages 15-64)		55.70	
	Trade					
Total Merchandise Exports to World	(Million USD)	: 2007			199,610.00	
Total Merchandise Imports from Wo	rld (Million U	SD): 2007			91,341.10	
Intra-OIC Merchandise Exports (Milli	ion USD): 200	7			33,960.12	
Intra-OIC Merchandise Imports (Mill	ion USD): 200)7			12,192.39	
		Education				
Adult Literacy Rate, Female (%): 2007					79.41	
Adult Literacy Rate, Male (%): 2007					89.06	
Adult Literacy Rate, Total (%): 2007					84.95	
Public Education Expenditures (% of GDP): 2004					6.75	
Primary School Enrolment Ratio, Net (%): 2004					95.70	
Secondary School Enrolment Ratio, N	Secondary School Enrolment Ratio, Net (%): 2001				59.70	
		Health				
Public Health Expenditures (% of GDP): 2005					2.59	
Health Expenditures per Person (USD): 2005					448.00	
Vital Statistics	1990	1995	2000	2005	2006	
Crude Birth Rate (per 1000)	36.00	31.50	27.70	25.50	25.20	
Crude Death Rate (per 1000)	5.00	4.30	3.90	3.70	3.70	
Infant Mortality Rate (per 1000)	35.00	27.00	23.00	21.00	20.60	

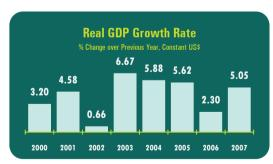




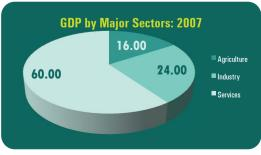
Senegal



Demographic and Social Overview					
Total Land Area (sq km)	196,722				
Total Population	12,411,094				
Population Density (per sq km; 2007)	64.46				
Capital City	Dakar				
Other Large Cities	Thiès, Kaolock, Ziguinchor				
Official Language	French				
National Currency Unit	CFAF (XOF)				
National Statistical Office	http://www.ansd.org				
Economic Overview					
GDP, Current Market Prices, 2007 (Million XOF)	5,388,950				
GDP, Current Market Prices, 2007 (Million USD)	11,244				
GDP, per capita, 2007 (USD)	908				
Total Consumption, Current Prices, 2007 (Million XOF)	4,599,244				
Total Consumption, Current Prices, 2007 (Million USD)	9,596				
Debt Service Payments, 2007 (Million USD)	180.45				
Official Exchange Rate (Annual Average), 2007 (XOF per USD)	479.27				








Senegal



Labour Force					
Labour Force Participation Rate, Female: 2006 (% of Female Population Ages 15-64)					58.30
Labour Force Participation Rate, Mal	e: 200 6 (% d	f Male Population	Ages 15-64)		83.40
Labour Force Participation Rate, Total	ıl: 2006 (% o	f Total Population A	Ages 15-64)		70.70
		Trade			
Total Merchandise Exports to World	(Million USD)	: 2007			1,715.77
Total Merchandise Imports from Wo	rld (Million U	SD): 2007			4,980.79
Intra-OIC Merchandise Exports (Milli	ion USD): 200)7			752.19
Intra-OIC Merchandise Imports (Mill	ion USD): 200)7			646.51
		Education			
Adult Literacy Rate, Female (%): 2007					32.32
Adult Literacy Rate, Male (%): 2007					53.13
Adult Literacy Rate, Total (%): 2007					42.58
Public Education Expenditures (% of GDP): 2006					4.82
Primary School Enrolment Ratio, Net (%): 2006					70.72
Secondary School Enrolment Ratio, N	let (%): 2006				20.37
		Health			
Public Health Expenditures (% of GDP): 2005					1.71
Health Expenditures per Person (USD): 2005					38.00
Vital Statistics	1990	1995	2000	2005	2006
Crude Birth Rate (per 1000)	42.60	40.00	38.20	36.10	35.70
Crude Death Rate (per 1000)	12.40	11.00	10.10	9.30	9.20
Infant Mortality Rate (per 1000)	72.20	71.80	66.10	60.90	59.90

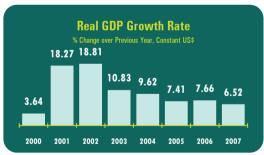




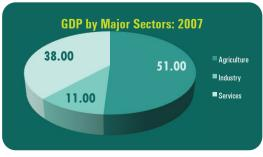
Sierra Leone



Demographic and Social Overview					
Total Land Area (sq km)	71,620				
Total Population	5,848,320				
Population Density (per sq km; 2007)	81.66				
Capital City	Freetown				
Other Large Cities	Bo, Kenema, Makeni				
Official Language	English				
National Currency Unit	Leone (SLL)				
National Statistical Office	http://www.statistics.sl				
Economic Overview					
GDP, Current Market Prices, 2007 (Million SLL)	5,777,176				
GDP, Current Market Prices, 2007 (Million USD)	1,935				
GDP, per capita, 2007 (USD)	330				
Total Consumption, Current Prices, 2007 (Million SLL)	4,873,853				
Total Consumption, Current Prices, 2007 (Million USD)	1,633				
Debt Service Payments, 2007 (Million USD)	13.27				
Official Exchange Rate (Annual Average), 2007 (SLL per USD)	2,985.19				

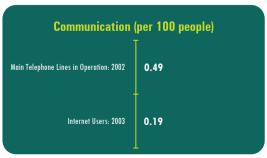






Sierra Leone

		Labour Force			
Labour Force Participation Rate, Female: 2006 (% of Female Population Ages 15-64)					
Labour Force Participation Rate, Ma	le: 2006 (% of	Male Population	Ages 15-64)		94.60
Labour Force Participation Rate, Tot	al: 2006 (% of	Total Population	Ages 15-64)		76.20
		Trade			
Total Merchandise Exports to World	(Million USD):	2007			266.08
Total Merchandise Imports from Wo	rld (Million US	SD): 2007			691.36
Intra-OIC Merchandise Exports (Mil	ion USD): 200	7			6.65
Intra-OIC Merchandise Imports (Mil	lion USD): 200	7			169.84
		Education			
Adult Literacy Rate, Female (%): 2007					26.77
Adult Literacy Rate, Male (%): 2007					
Adult Literacy Rate, Total (%): 2007					38.10
Public Education Expenditures (% of GDP): 2005					3.80
Primary School Enrolment Ratio, Net (%):					•••
Secondary School Enrolment Ratio, Net (%): 2007					22.82
		Health			
Public Health Expenditures (% of GI	OP): 2005				1.91
Health Expenditures per Person (USD): 2005					8.00
Vital Statistics	1990	1995	2000	2005	2006
Crude Birth Rate (per 1000) 47.70 47.20 47.00 46.50					
Crude Death Rate (per 1000)	25.70	25.20	23.90	22.60	22.30
Infant Mortality Rate (per 1000)	168.90	164.90	162.30	159.70	159.20





Somalia



Demographic and Social Overview					
Total Land Area (sq km)	627,340				
Total Population	8,695,928				
Population Density (per sq km; 2007)	13.86				
Capital City	Mogadishu				
Other Large Cities	Hargeisa, Kismayu(Chisimayu) Berbera				
Official Language	Somali				
National Currency Unit	Somali Shilling (SOS)				

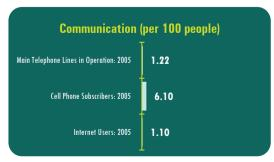
Economic Overview				
GDP, Current Market Prices, 2007 (Million SOS)	36,482,626			
GDP, Current Market Prices, 2007 (Million USD)	2,532			
GDP, per capita, 2007 (USD)	291			
Total Consumption, Current Prices, NA (Million SOS)	•••			
Total Consumption, Current Prices, (Million USD)	•••			
Debt Service Payments, 2007 (Million USD)	0.00			
Official Exchange Rate (Annual Average), (SOS per USD)	•••			



Somalia



		Labour Force				
Labour Force Participation Rate, Female: 2006 (% of Female Population Ages 15-64)						
Labour Force Participation Rate, Male: 2006 (% of Male Population Ages 15-64)						
Labour Force Participation Rate, Total: 2006 (% of Total Population Ages 15-64)						
		Trade				
Total Merchandise Exports to World	(Million USD)	: 2007			380.36	
Total Merchandise Imports from Wo	rld (Million U	SD): 2007			972.48	
Intra-OIC Merchandise Exports (Mill	ion USD): 200	7			272.50	
Intra-OIC Merchandise Imports (Mil	ion USD): 200	7			508.17	
		Education				
Adult Literacy Rate, Female (%):					•••	
Adult Literacy Rate, Male (%):					•••	
Adult Literacy Rate, Total (%):						
Public Education Expenditures (% of GDP):						
Primary School Enrolment Ratio, Net (%): 2006						
Secondary School Enrolment Ratio, N	Secondary School Enrolment Ratio, Net (%):					
		Health				
Public Health Expenditures (% of GD	P): 2001				1.16	
Health Expenditures per Person (USD): 2001						
Vital Statistics	1990	1995	2000	2005	2006	
Crude Birth Rate (per 1000)	46.00	46.90	46.60	44.10	43.50	
Crude Death Rate (per 1000)	22.00	21.60	19.20	17.30	17.00	
Infant Mortality Rate (per 1000)	120.90	109.80	100.00	91.20	89.60	

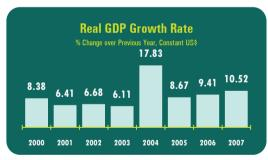




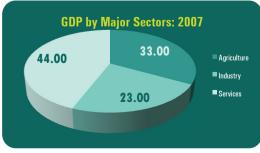
Sudan



Demographic and Social Overview					
Total Land Area (sq km)	2,376,000				
Total Population	38,555,569				
Population Density (per sq km; 2007)	16.23				
Capital City	Khartoum				
Other Large Cities	Port Sudan, Omdurman, Khartoum North				
Official Language	Arabic				
National Currency Unit	Sudanese Dinar (SDD)				
National Statistical Office	http://www.cbs.gov.sd				
Economic Overv	iew				
GDP, Current Market Prices, 2007 (Million SDD)	112,192				
GDP, Current Market Prices, 2007 (Million USD)	55,648				
GDP, per capita, 2007 (USD)	1,443				
Total Consumption, Current Prices, 2007 (Million SDD)	7,643,819				
Total Consumption, Current Prices, 2007 (Million USD)	39,066				
Debt Service Payments, 2007 (Million USD)	364.21				
Official Exchange Rate (Annual Average), 2007 (SDD per USD)	2.02				








Sudan



		Labour Force			
Labour Force Participation Rate, Female: 2006 (% of Female Population Ages 15-64)					
Labour Force Participation Rate, Mal	le: 200 6 (% o	f Male Population	Ages 15-64)		71.80
Labour Force Participation Rate, Total	al: 2006 (% o	f Total Population I	Ages 15-64)		48.00
		Trade			
Total Merchandise Exports to World	(Million USD)	: 2007			8,753.67
Total Merchandise Imports from Wo	rld (Million U	SD): 2007			8,739.16
Intra-OIC Merchandise Exports (Milli	ion USD): 200)7			481.43
Intra-OIC Merchandise Imports (Mill	ion USD): 200)7			2,432.85
		Education			
Adult Literacy Rate, Female (%): 2000					51.78
Adult Literacy Rate, Male (%): 2000					71.13
Adult Literacy Rate, Total (%): 2000					
Public Education Expenditures (% of GDP):					
Primary School Enrolment Ratio, Net (%): 2006					53.70
Secondary School Enrolment Ratio, Net (%): 2006					18.90
		Health			
Public Health Expenditures (% of GD	P): 2005				1.43
Health Expenditures per Person (USD): 2005					29.00
Vital Statistics	1990	1995	2000	2005	2006
Crude Birth Rate (per 1000) 40.70 38.80 35.80 32.70					
Crude Death Rate (per 1000)	13.60	12.40	11.50	10.50	10.30
Infant Mortality Rate (per 1000)	74.00	69.00	65.00	62.00	61.40

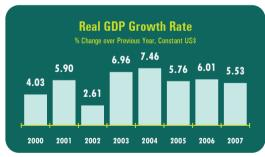




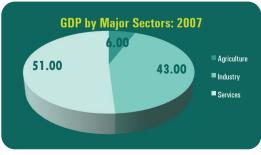
Suriname



Demographic and Social Overview					
Total Land Area (sq km)	156,000				
Total Population	457,686				
Population Density (per sq km; 2007)	2.93				
Capital City	Paramaribo				
Other Large Cities	Nieuw-Nickerie, Meerzorg, Marienburg				
Official Language	Dutch				
National Currency Unit	Suriname Guilder (SRG)				
National Statistical Office	http://www.statistics-suriname.org				
Economic Overvio	ew				
GDP, Current Market Prices, 2007 (Million SRG)	5,611				
GDP, Current Market Prices, 2007 (Million USD)	2,044				
GDP, per capita, 2007 (USD)	4,463				
Total Consumption, Current Prices, 2005 (Million SRG)	4,360				
Total Consumption, Current Prices, 2005 (Million USD)	1,596				
Debt Service Payments, 2007 (Million USD)	_				
Official Exchange Rate (Annual Average), 2007 (SRG per USD)	2.74				








Suriname



Labour Force						
Labour Force Participation Rate, Female: 2006 (% of Female Population Ages 15-64)						
Labour Force Participation Rate, Male: 2006 (% of Male Population Ages 15-64)						
Labour Force Participation Rate, Total	al: 2006 (% o	f Total Population	Ages 15-64)		53.60	
Trade						
Total Merchandise Exports to World	(Million USD):	: 2007			1,409.62	
Total Merchandise Imports from Wo	rld (Million US	SD): 2007			1,236.20	
Intra-OIC Merchandise Exports (Mill	ion USD): 200	7			132.76	
Intra-OIC Merchandise Imports (Mill	ion USD): 200	7			21.21	
		Education				
Adult Literacy Rate, Female (%): 2007					88.10	
Adult Literacy Rate, Male (%): 2007						
Adult Literacy Rate, Total (%): 2007						
Public Education Expenditures (% of GDP):						
Primary School Enrolment Ratio, Net (%): 2006						
Secondary School Enrolment Ratio, Net (%): 2005					67.72	
		Health				
Public Health Expenditures (% of GD	P): 2005				2.50	
Health Expenditures per Person (USD): 2005					209.00	
Vital Statistics	1990	1995	2000	2005	2006	
Crude Birth Rate (per 1000)	24.10	23.40	22.20	20.20	19.80	
Crude Death Rate (per 1000)	6.50	6.50	6.70	6.90	6.90	
Infant Mortality Rate (per 1000)	35.00	32.50	31.00	29.50	29.20	

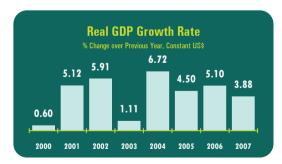




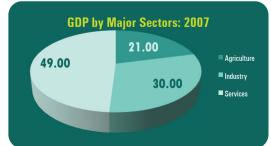
Syria

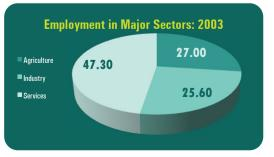


Demographic and Social Overview					
Total Land Area (sq km)	185,180				
Total Population	19,890,585				
Population Density (per sq km; 2007)	108.23				
Capital City	Damascus				
Other Large Cities	Aleppo, Homs, Latakia				
Official Language	Arabic				
National Currency Unit	Syrian Pound (SYP)				
National Statistical Office	http://www.cbssyr.org				
Economic Overview					
GDP, Current Market Prices, 2007 (Million SYP)	1,885,186				
GDP, Current Market Prices, 2007 (Million USD)	37,525				
GDP, per capita, 2007 (USD)	1,883				
Total Consumption, Current Prices, 2007 (Million SYP)	1,549,299				
Total Consumption, Current Prices, 2007 (Million USD)	31,299				
Debt Service Payments, 2007 (Million USD)	_				
Official Exchange Rate (Annual Average), 2006 (SYP per USD)	11.23				









Syria



		Labour Force			
Labour Force Participation Rate, Female: 2006 (% of Female Population Ages 15-64)					
Labour Force Participation Rate, Male: 2006 (% of Male Population Ages 15-64)					
Labour Force Participation Rate, Tot	al: 2006 (% o	f Total Population	Ages 15-64)		65.30
		Trade			
Total Merchandise Exports to World	(Million USD)	: 2007			14,540.10
Total Merchandise Imports from Wo	rld (Million U	SD): 2007			23,195.00
Intra-OIC Merchandise Exports (Mill	ion USD): 200	7			9,870.63
Intra-OIC Merchandise Imports (Mil	lion USD): 200)7			10,906.16
		Education			
Adult Literacy Rate, Female (%): 2007					76.48
Adult Literacy Rate, Male (%): 2007					
Adult Literacy Rate, Total (%): 2007					
Public Education Expenditures (% of GDP):					
Primary School Enrolment Ratio, Net (%): 2002					
Secondary School Enrolment Ratio, I	Net (%): 2006				62.66
		Health			
Public Health Expenditures (% of GI	P): 2005				2.12
Health Expenditures per Person (US	Health Expenditures per Person (USD): 2005				
Vital Statistics	1990	1995	2000	2005	2006
Crude Birth Rate (per 1000)	36.20	31.30	28.90	27.30	27.00
Crude Death Rate (per 1000)	5.10	4.20	3.70	3.50	3.40
Infant Mortality Rate (per 1000)	31.10	22.70	17.00	12.80	12.10






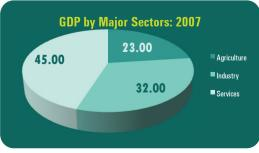
Tajikistan



Demographic and Social Overview						
Total Land Area (sq km)	142,500					
Total Population	6,740,085					
Population Density (per sq km; 2007)	48.16					
Capital City	Dushanbe					
Other Large Cities	Khudjand, Kulob, Kurgan-tyube					
Official Language	Tajik					
National Currency Unit	Somoni (TJS)					
National Statistical Office	http://www.stat.tj					
Economic Overview						
GDP, Current Market Prices, 2007 (Million TJS)	12,867					
GDP, Current Market Prices, 2007 (Million USD)	3,738					
GDP, per capita, 2007 (USD)	555					
Total Consumption, Current Prices, 2007 (Million TJS)	15,674					
Total Consumption, Current Prices, 2007 (Million USD)	4,553					
Debt Service Payments, 2007 (Million USD)	78.98					
Official Exchange Rate (Annual Average), 2007 (TJS per USD)	3.44					








Tajikistan



		Labour Force				
Labour Force Participation Rate, Female: 2006 (% of Female Population Ages 15-64)						
Labour Force Participation Rate, Male: 2006 (% of Male Population Ages 15-64)						
Labour Force Participation Rate, Total	l: 2006 (% o	f Total Population <i>I</i>	Ages 15-64)		57.30	
Trade						
Total Merchandise Exports to World	(Million USD)	: 2007			991.81	
Total Merchandise Imports from Wor	ld (Million U	SD): 2007			2,521.45	
Intra-OIC Merchandise Exports (Milli	on USD): 200	7			688.60	
Intra-OIC Merchandise Imports (Milli	on USD): 200)7			980.74	
		Education				
Adult Literacy Rate, Female (%): 2007					99.51	
Adult Literacy Rate, Male (%): 2007						
Adult Literacy Rate, Total (%): 2007						
Public Education Expenditures (% of GDP): 2007						
Primary School Enrolment Ratio, Net (%): 2006					97.27	
Secondary School Enrolment Ratio, Net (%): 2006					80.40	
		Health				
Public Health Expenditures (% of GD	P): 2005				1.14	
Health Expenditures per Person (USD): 2005					18.00	
Vital Statistics	1990	1995	2000	2005	2006	
Crude Birth Rate (per 1000)	38.40	34.50	30.70	28.10	27.70	
Crude Death Rate (per 1000)	8.10	8.20	7.10	6.50	6.50	
Infant Mortality Rate (per 1000)	90.80	90.00	75.20	59.10	56.40	

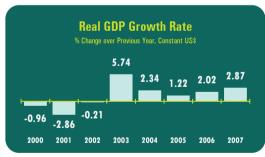




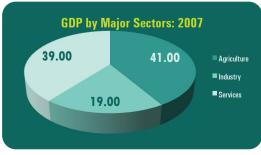
Togo



Demographic and Social Overview	
Total Land Area (sq km)	56,000
Total Population	6,580,669
Population Density (per sq km; 2007)	120.99
Capital City	Lomé
Other Large Cities	Kpalime, Atakpamé, Sokode, Kaa, Dapaong
Official Language	French
National Currency Unit	CFAF (XOF)
National Statistical Office	http://www.stat-togo.org
Economic Overview	
GDP, Current Market Prices, 2007 (Million XOF)	1,217,741
GDP, Current Market Prices, 2007 (Million USD)	2,541
GDP, per capita, 2007 (USD)	386
Total Consumption, Current Prices, 2005 (Million XOF)	1,057,544
Total Consumption, Current Prices, 2005 (Million USD)	2,005
Debt Service Payments, 2007 (Million USD)	18.37
Official Exchange Rate (Annual Average), 2007 (XOF per USD)	479.27









Labour Force					
Labour Force Participation Rate, Female: 2006 (% of Female Population Ages 15-64)					51.60
Labour Force Participation Rate, Mal	e: 200 6 (% o	f Male Population	Ages 15-64)		90.50
Labour Force Participation Rate, Total	ıl: 2006 (% o	f Total Population A	Ages 15-64)		70.80
		Trade			
Total Merchandise Exports to World	Total Merchandise Exports to World (Million USD): 2007				
Total Merchandise Imports from Wor	ld (Million U	SD): 2007			4,111.83
Intra-OIC Merchandise Exports (Milli	on USD): 200	7			291.23
Intra-OIC Merchandise Imports (Mill	ion USD): 200)7			409.43
		Education			
Adult Literacy Rate, Female (%): 2000					38.46
Adult Literacy Rate, Male (%): 2000				68.68	
Adult Literacy Rate, Total (%): 2000					53.16
Public Education Expenditures (% of GDP): 2002					2.63
Primary School Enrolment Ratio, Net (%): 2006				80.13	
Secondary School Enrolment Ratio, Net (%): 2000				22.20	
		Health			
Public Health Expenditures (% of GDP): 2005					1.35
Health Expenditures per Person (USD): 2005				18.00	
Vital Statistics	1990	1995	2000	2005	2006
Crude Birth Rate (per 1000)	44.00	42.00	40.30	37.90	37.30
Crude Death Rate (per 1000)	11.50	10.90	10.80	10.40	10.30
Infant Mortality Rate (per 1000)	88.30	85.50	77.60	70.50	69.20






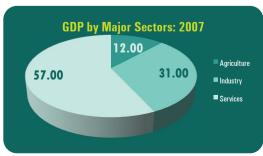
Tunisia



Demographic and Social Overview				
Total Land Area (sq km)	162,150			
Total Population	10,248,173			
Population Density (per sq km; 2007)	65.96			
Capital City	Tunis			
Other Large Cities	Sfax, Sousse, Gabes			
Official Language	Arabic			
National Currency Unit	Tunisian Dinar (TND)			
National Statistical Office	http://www.ins.nat.tn			
Economic Overview				
GDP, Current Market Prices, 2007 (Million TND)	44,861			
GDP, Current Market Prices, 2007 (Million USD)	35,010			
GDP, per capita, 2007 (USD)	3,390			
Total Consumption, Current Prices, 2007 (Million TND)	34,538			
Total Consumption, Current Prices, 2007 (Million USD)	26,962			
Debt Service Payments, 2007 (Million USD)	2,497.20			
Official Exchange Rate (Annual Average), 2007 (TND per USD)	1.28			








Tunisia



Labour Force					
Labour Force Participation Rate, Female: 2006 (% of Female Population Ages 15-64)					31.90
Labour Force Participation Rate, Ma	le: 2006 (% o	f Male Population	Ages 15-64)		78.30
Labour Force Participation Rate, Tot	al: 2006 (% o	f Total Population	Ages 15-64)		55.20
		Trade			
Total Merchandise Exports to World	(Million USD)	: 2007			14,834.00
Total Merchandise Imports from Wo	rld (Million U	SD): 2007			19,865.80
Intra-OIC Merchandise Exports (Mill	ion USD): 200	7			1,849.79
Intra-OIC Merchandise Imports (Mil	lion USD): 200)7			2,330.17
		Education			
Adult Literacy Rate, Female (%): 2007					69.04
Adult Literacy Rate, Male (%): 2007					86.38
Adult Literacy Rate, Total (%): 2007					77.70
Public Education Expenditures (% of GDP): 2005					7.19
Primary School Enrolment Ratio, Net (%): 2006					96.10
Secondary School Enrolment Ratio, Net (%): 2003				64.45	
		Health			
Public Health Expenditures (% of GDP): 2005					2.44
Health Expenditures per Person (USD): 2005				158.00	
Vital Statistics	1990	1995	2000	2005	2006
Crude Birth Rate (per 1000)	25.20	20.80	17.10	17.10	17.10
Crude Death Rate (per 1000)	5.60	5.80	5.60	6.00	6.10
Infant Mortality Rate (per 1000)	41.00	32.00	25.00	20.00	19.00

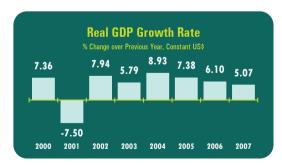




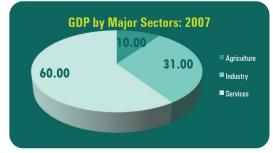
Turkey

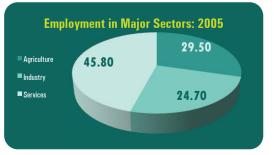


Demographic and Social Overview					
Total Land Area (sq km)	769,630				
Total Population	73,887,733				
Population Density (per sq km; 2007)	96.00				
Capital City	Ankara				
Other Large Cities	Istanbul, Izmir, Adana				
Official Language	Turkish				
National Currency Unit	Turkish Lira (TRL)				
National Statistical Office	http://www.tuik.gov.tr				
Economic Overview					
GDP, Current Market Prices, 2007 (Million TRL)	635,415				
GDP, Current Market Prices, 2007 (Million USD)	487,552				
GDP, per capita, 2007 (USD)	6,511				
Total Consumption, Current Prices, 2007 (Million TRL)	709,702				
Total Consumption, Current Prices, 2007 (Million USD)	544,542				
Debt Service Payments, 2007 (Million USD)	48,782.06				
Official Exchange Rate (Annual Average), 2007 (TRL per USD)	1.30				










Turkey



Labour Force					
Labour Force Participation Rate, Female: 2006 (% of Female Population Ages 15-64)					28.80
Labour Force Participation Rate, Ma	le: 2006 (% o	f Male Population	Ages 15-64)		79.80
Labour Force Participation Rate, Tot	al: 2006 (% o	f Total Population	Ages 15-64)		54.60
		Trade			
Total Merchandise Exports to World	(Million USD)	: 2007			107,113.00
Total Merchandise Imports from Wo	rld (Million U	SD): 2007			169,986.00
Intra-OIC Merchandise Exports (Mill	ion USD): 200	7			20,217.73
Intra-OIC Merchandise Imports (Mil	lion USD): 200)7			21,520.70
		Education			
Adult Literacy Rate, Female (%): 2007					81.18
Adult Literacy Rate, Male (%): 2007					96.24
Adult Literacy Rate, Total (%): 2007					88.73
Public Education Expenditures (% of GDP): 2004					4.05
Primary School Enrolment Ratio, Net (%): 2006					91.36
Secondary School Enrolment Ratio, Net (%): 2006					68.73
		Health			
Public Health Expenditures (% of GDP): 2005					5.43
Health Expenditures per Person (USD): 2005				383.00	
Vital Statistics	1990	1995	2000	2005	2006
Crude Birth Rate (per 1000)	24.80	23.80	22.20	18.90	18.60
Crude Death Rate (per 1000)	7.40	7.10	7.10	6.20	6.20
Infant Mortality Rate (per 1000)	67.00	52.00	37.50	26.00	23.70

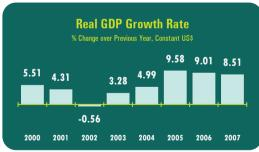




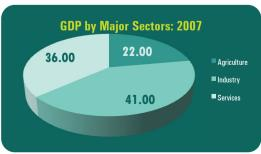
Turkmenistan



Demographic and Social Overview					
Total Land Area (sq km)	469,930				
Total Population	4,963,332				
Population Density (per sq km; 2007)	10.56				
Capital City	Ashgabat				
Other Large Cities	Chardzhou, Dashhouruz, Mary				
Official Language	Turkmen				
National Currency Unit	Turkmen Manat (TMM)				
National Statistical Office	http://www.natstat.gov.tm				
Economic Overview					
GDP, Current Market Prices, 2007 (Million TMM)	113,184,594				
GDP, Current Market Prices, 2007 (Million USD)	7,253				
GDP, per capita, 2007 (USD)	1,461				
Total Consumption, Current Prices, 2005 (Million TMM)	53,427,560				
Total Consumption, Current Prices, 2005 (Million USD)	4,847				
Debt Service Payments, 2007 (Million USD)	199.98				
Official Exchange Rate (Annual Average), 2001 (TMM per USD)	5,200.00				








Turkmenistan

Labour Force					
Labour Force Participation Rate, Female: 2006 (% of Female Population Ages 15-64)					65.10
Labour Force Participation Rate, Mal	e: 2006 (% o	f Male Population	Ages 15-64)		76.60
Labour Force Participation Rate, Total	ıl: 2006 (% o	f Total Population A	Ages 15-64)		70.80
		Trade			
Total Merchandise Exports to World	(Million USD)	: 2007			7,727.45
Total Merchandise Imports from Wor	ld (Million U	SD): 2007			3,514.15
Intra-OIC Merchandise Exports (Milli	on USD): 200)7			2,408.83
Intra-OIC Merchandise Imports (Milli	ion USD): 200)7			1,390.31
		Education			
Adult Literacy Rate, Female (%): 2007					99.33
Adult Literacy Rate, Male (%): 2007				99.69	
Adult Literacy Rate, Total (%): 2007				99.51	
Public Education Expenditures (% of GDP):					•••
Primary School Enrolment Ratio, Net (%):				•••	
Secondary School Enrolment Ratio, Net (%):				•••	
		Health			
Public Health Expenditures (% of GDP): 2005				3.20	
Health Expenditures per Person (USD): 2005				156.00	
Vital Statistics	1990	1995	2000	2005	2006
Crude Birth Rate (per 1000)	33.80	27.70	23.50	22.30	22.00
Crude Death Rate (per 1000)	8.30	8.10	8.10	8.20	8.20
Infant Mortality Rate (per 1000)	80.80	70.90	58.70	47.20	45.20

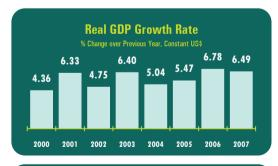




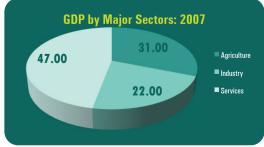
Uganda

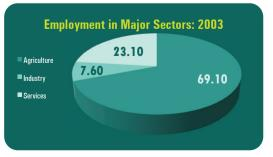


Demographic and Social Overview					
Total Land Area (sq km)	199,650				
Total Population	30,930,082				
Population Density (per sq km; 2007)	156.93				
Capital City	Kampala				
Other Large Cities	Jinja, Mbale, Masaka				
Official Language	English				
National Currency Unit	Ugandan Shilling (UGX)				
National Statistical Office	http://www.ubos.org				
Economic Overview					
GDP, Current Market Prices, 2007 (Million UGX)	21,434,066				
GDP, Current Market Prices, 2007 (Million USD)	12,436				
GDP, per capita, 2007 (USD)	403				
Total Consumption, Current Prices, 2007 (Million UGX)	18,803,046				
Total Consumption, Current Prices, 2007 (Million USD)	10,564				
Debt Service Payments, 2007 (Million USD)	66.80				
Official Exchange Rate (Annual Average), 2007 (UGX per USD)	1,723.49				










Uganda



Labour Force					
Labour Force Participation Rate, Female: 2006 (% of Female Population Ages 15-64)					81.50
Labour Force Participation Rate, Ma	le: 2006 (% o	f Male Population	Ages 15-64)		87.10
Labour Force Participation Rate, Total	al: 2006 (% o	f Total Population I	Ages 15-64)		84.30
		Trade			
Total Merchandise Exports to World	(Million USD)	: 2007			848.67
Total Merchandise Imports from Wo	rld (Million U	SD): 2007			2,831.60
Intra-OIC Merchandise Exports (Mill	ion USD): 200	7			99.68
Intra-OIC Merchandise Imports (Mill	lion USD): 200)7			325.52
		Education			
Adult Literacy Rate, Female (%): 2007				65.51	
Adult Literacy Rate, Male (%): 2007				81.79	
Adult Literacy Rate, Total (%): 2007				73.60	
Public Education Expenditures (% of	GDP): 2004				5.24
Primary School Enrolment Ratio, Net (%):				•••	
Secondary School Enrolment Ratio, Net (%): 2006				16.17	
		Health			
Public Health Expenditures (% of GDP): 2005				2.00	
Health Expenditures per Person (USD): 2005				22.00	
Vital Statistics	1990	1995	2000	2005	2006
Crude Birth Rate (per 1000)	49.50	48.80	47.70	46.90	46.70
Crude Death Rate (per 1000)	15.60	17.10	16.40	14.20	13.80
Infant Mortality Rate (per 1000)	93.00	92.00	85.00	79.00	77.80

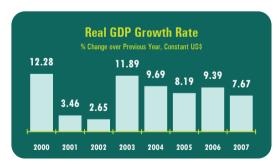




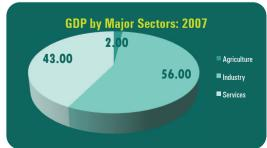
United Arab Emirates

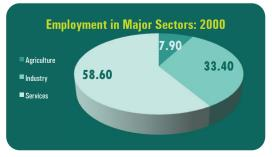


Demographic and Social Overview				
Total Land Area (sq km)	83,600			
Total Population	4,364,746			
Population Density (per sq km; 2007)	52.21			
Capital City	Abu Dhabi			
Other Large Cities	Dubai, Sharjah, Al-Ayn			
Official Language	Arabic			
National Currency Unit	Emirate Dirham (AED)			
National Statistical Office	http://english.economy.ae			
Economic Overview				
GDP, Current Market Prices, 2007 (Million AED)	703,157			
GDP, Current Market Prices, 2007 (Million USD)	191,465			
GDP, per capita, 2007 (USD)	43,709			
Total Consumption, Current Prices, 2005 (Million AED)	274,175			
Total Consumption, Current Prices, 2005 (Million USD)	74,656			
Debt Service Payments, 2007 (Million USD)	_			
Official Exchange Rate (Annual Average), 2007 (AED per USD)	3.67			








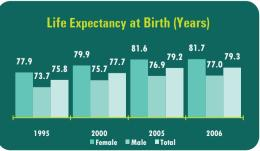




United Arab Emirates

Labour Force					
Labour Force Participation Rate, Female: 2006 (% of Female Population Ages 15-64)					41.30
Labour Force Participation Rate, Ma	le: 2006 (% o	f Male Population	Ages 15-64)		93.40
Labour Force Participation Rate, Total	al: 2006 (% o	f Total Population	Ages 15-64)		78.90
		Trade			
Total Merchandise Exports to World	(Million USD)	: 2007			126,136.00
Total Merchandise Imports from Wo	rld (Million U	SD): 2007			145,383.00
Intra-OIC Merchandise Exports (Mill	ion USD): 200	7			23,342.31
Intra-OIC Merchandise Imports (Mill	ion USD): 200	7			20,501.07
		Education			
Adult Literacy Rate, Female (%): 2007					89.21
Adult Literacy Rate, Male (%): 2007					90.94
Adult Literacy Rate, Total (%): 2007				90.45	
Public Education Expenditures (% of GDP): 2005				1.35	
Primary School Enrolment Ratio, Net (%): 2006				87.97	
Secondary School Enrolment Ratio, Net (%): 2006			79.04		
		Health			
Public Health Expenditures (% of GDP): 2005					1.86
Health Expenditures per Person (USD): 2005				833.00	
Vital Statistics	1990	1995	2000	2005	2006
Crude Birth Rate (per 1000)	25.90	20.70	17.30	15.60	15.40
Crude Death Rate (per 1000)	2.70	1.90	1.50	1.30	1.30
Infant Mortality Rate (per 1000)	13.20	11.00	9.30	7.80	7.60

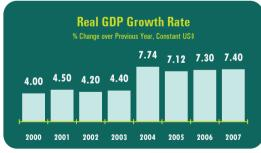




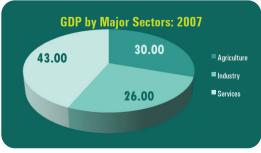
Uzbekistan



Demographic and Social Overview				
Total Land Area (sq km)	414,240			
Total Population	26,867,800			
Population Density (per sq km; 2007)	63.16			
Capital City	Tashkent			
Other Large Cities	Samarkand, Namangan, Andizhan			
Official Language	Uzbek			
National Currency Unit	Uzbekistani Sum (UZS)			
National Statistical Office	http://statistics.design.uz			
Economic Overview				
GDP, Current Market Prices, 2007 (Million UZS)	24,302,082			
GDP, Current Market Prices, 2007 (Million USD)	19,275			
GDP, per capita, 2007 (USD)	704			
Total Consumption, Current Prices, 2007 (Million UZS)	19,651,262			
Total Consumption, Current Prices, 2007 (Million USD)	15,553			
Debt Service Payments, 2007 (Million USD)	814.75			
Official Exchange Rate (Annual Average), 2000 (UZS per USD)	236.61			









Uzbekistan

		Labour Force			
Labour Force Participation Rate, Female: 2006 (% of Female Population Ages 15-64)					61.00
Labour Force Participation Rate, Ma	le: 200 6 (% o	f Male Population	Ages 15-64)		75.90
Labour Force Participation Rate, Total	ıl: 2006 (% o	f Total Population A	Ages 15-64)		68.40
		Trade			
Total Merchandise Exports to World	(Million USD)	: 2007			6,045.63
Total Merchandise Imports from Wo	rld (Million U	SD): 2007			5,883.86
Intra-OIC Merchandise Exports (Mill	ion USD): 200	7			1,805.15
Intra-OIC Merchandise Imports (Mill	ion USD): 200)7			896.18
		Education			
Adult Literacy Rate, Female (%): 2000				95.84	
Adult Literacy Rate, Male (%): 2000					98.01
Adult Literacy Rate, Total (%): 2000					96.90
Public Education Expenditures (% of GDP):					•••
Primary School Enrolment Ratio, Net (%):					•••
Secondary School Enrolment Ratio, Net (%):					•••
		Health			
Public Health Expenditures (% of GDP): 2005					2.39
Health Expenditures per Person (USD): 2005				26.00	
Vital Statistics	1990	1995	2000	2005	2006
Crude Birth Rate (per 1000)	33.70	29.80	22.20	19.90	19.50
Crude Death Rate (per 1000)	6.10	6.40	6.10	6.40	6.50
Infant Mortality Rate (per 1000)	60.80	56.70	52.20	39.60	37.50

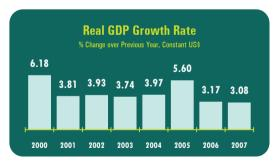




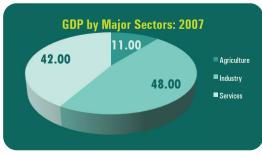
Yemen



Demographic and Social Overview			
Total Land Area (sq km)	527,970		
Total Population	22,383,108		
Population Density (per sq km; 2007)	42.39		
Capital City	Sanaa		
Other Large Cities	Aden, Ta'izz, Al-Hudaydah		
Official Language	Arabic		
National Currency Unit	Yemeni Riyal (YER)		
National Statistical Office	http://www.cso-yemen.org		
Economic Overview			
GDP, Current Market Prices, 2007 (Million YER)	4,309,007		
GDP, Current Market Prices, 2007 (Million USD)	21,658		
GDP, per capita, 2007 (USD)	967		
Total Consumption, Current Prices, 2003 (Million YER)	1,596,656		
Total Consumption, Current Prices, 2003 (Million USD)	8,704		
Debt Service Payments, 2007 (Million USD)	254.61		
Official Exchange Rate (Annual Average), 2007 (YER per USD)	198.95		

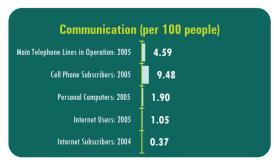






Yemen

Labour Force					
Labour Force Participation Rate, Fem	Labour Force Participation Rate, Female: 2006 (% of Female Population Ages 15-64)				
Labour Force Participation Rate, Mal	e: 2006 (% d	of Male Population A	Ages 15-64)		77.40
Labour Force Participation Rate, Total	ıl: 2006 (% d	f Total Population A	Ages 15-64)		54.50
		Trade			
Total Merchandise Exports to World	(Million USD)	: 2007			7,161.82
Total Merchandise Imports from Wor	ld (Million U	SD): 2007			9,229.87
Intra-OIC Merchandise Exports (Milli	on USD): 200)7			971.52
Intra-OIC Merchandise Imports (Mill	ion USD): 200	07			3,871.65
		Education			
Adult Literacy Rate, Female (%): 2007				40.47	
Adult Literacy Rate, Male (%): 2007					77.04
Adult Literacy Rate, Total (%): 2007					58.86
Public Education Expenditures (% of GDP): 2001					9.63
Primary School Enrolment Ratio, Net (%): 2006					75.18
Secondary School Enrolment Ratio, Net (%): 2006					37.40
		Health			
Public Health Expenditures (% of GDP): 2005					2.13
Health Expenditures per Person (USD): 2005				39.00	
Vital Statistics	1990	1995	2000	2005	2006
Crude Birth Rate (per 1000)	50.50	45.20	40.70	38.70	38.50
Crude Death Rate (per 1000)	12.60	10.80	9.20	7.90	7.70
Infant Mortality Rate (per 1000)	98.00	89.00	81.00	76.00	75.00





DEMOGRAPHIC AND SOCIAL OVERVEW			
INDICATOR	UNIT	DEFINITION	
Total Population	Number	Total population is based on the de facto definition of population, which counts all residents regardless of legal status or citizenship—except for refugees not permanently settled in the country of asylum, who are generally considered part of the population.	
Population Density	per sq km	Population density is midyear population divided by land area in square kilometers. Population is based on the de facto definition of population, which counts all residents regardless of legal status or citizenshipexcept for refugees.	

		ECONOMIC OVERVIEW
INDICATOR	UNIT	DEFINITION
GDP, Current Market Prices	Million NCU	Gross domestic product (GDP) at current prices is GDP at prices of the current reporting period. Also known as nominal GDP. Expressed in National Currency Units.
GDP, Current Market Prices	Million USD	Gross domestic product (GDP) at current prices is GDP at prices of the current reporting period. Also known as nominal GDP. Expressed in USD.
GDP, per capita	USD	GDP per head calculated as the aggregate of production (GDP) divided by the population size. Expressed in USD.
Total Consumption, Current Prices	Million NCU	Final consumption expenditure consists of houshold final consumption expenditure, government final consumption expenditure and final consumption expenditure of NPISH's. Expressed in Current Prices in National Currency Units.
Total Consumption, Current Prices	Million USD	Final consumption expenditure consists of houshold final consumption expenditure, government final consumption expenditure and final consumption expenditure of NPISH's. Expressed in Current Prices in USD
Debt Service Payments	Million USD	It is the sum of principal repayments and interest actually paid in foreign currency, goods, or services on long-term debt, interest paid on short-term debt, and repayments (repurchases and charges) to the IMF.
Official Exchange Rate	Period Average; NCU per USD	Official exchange rate refers to the exchange rate determined by national authorities or to the rate determined in the legally sanctioned exchange market. It is calculated as an annual average based on monthly averages.
Real GDP Growth Rate	Percentage	The average percentage change of GDP (at constant 1990 prices) over the previous year.
Consumer Price Index (2000 = 100)	Percentage	An indicator of inflation that reflects changes in the cost of acquiring a fixed basket of goods and services by the average consumer expressed as the average percentage change over the previous year.

GDP by MAJOR SECTORS			
INDICATOR	UNIT	DEFINITION	
Agriculture , Share in GDP	Percentage	Agriculture corresponds to ISIC divisions 1-5 and includes forestry, hunting, and fishing, as well as cultivation of crops and livestock production.	
Industry , Share in GDP	Percentage	Industry corresponds to ISIC divisions 10-45 and includes manufacturing (ISIC divisions 15-37). It comprises value added in mining, manufacturing, construction, electricity, water, and gas.	
Services, Share in GDP	Percentage	Services correspond to ISIC divisions 50-99 and they include value added in wholesale and retail trade (including hotels and restaurants), transport, and government, financial, professional, and personal services such as education, health care, and real estate.	

		EMPLOYMENT IN MAJOR SECTORS
INDICATOR	UNIT	DEFINITION
Share of Labor Force in Agriculture	Percentage	Employees are people who work for a public or private employer and receive remuneration in wages, salary, commission, tips, piece rates, or pay in kind. Agriculture corresponds to division 1 (ISIC revision 2) or tabulation categories A and B (ISIC revision).
Share of Labor Force in Industry	Percentage	Employees are people who work for a public or private employer and receive remuneration in wages, salary, commission, tips, piece rates, or pay in kind. Industry corresponds to divisions 2-5 (ISIC revision 2) or tabulation categories C-F (ISIC revision 3)
Share of Labor Force in Services	Percentage	Employees are people who work for a public or private employer and receive remuneration in wages, salary, commission, tips, piece rates, or pay in kind. Services correspond to divisions 6-9 (ISIC revision 2) or tabulation categories G-P (ISIC revision 3)

LABOUR FORCE			
INDICATOR	UNIT	DEFINITION	
Labor Force Participation Rate, Female	Percentage	Female labor force participation rate is the proportion of the female population ages 15-64 that is economically active: all people who supply labor for the production of goods and services during a specified period.	
Labor Force Participation Rate, Male	Percentage	Male labor force participation rate is the proportion of the male population ages 15-64 that is economically active: all people who supply labor for the production of goods and services during a specified period.	
Labor Force Participation Rate, Total	Percentage	Total labor force participation rate is the proportion of the population ages 15-64 that is economically active: all people who supply labor for the production of goods and services during a specified period.	

TRADE				
INDICATOR	UNIT	DEFINITION		
Total Merchandise Exports to World	Million USD	Merchandise exports show the f.o.b. value of goods provided to the rest of the world valued in current U.S. dollars. Merchandise exports consist of (i) food exports (SITC section 0, 1, and 4 plus division 22), (ii) exports of agricultural raw materials (SITC section 2 minus divisions 22, 27 and 28), (iii) fuels exports (SITC section 3), (iv) exports of ores and metals (SITC divisions 27, 28, and 68), and (v) manufactures export (SITC sections 5, 6, 7, and 8 minus division 68).		
Total Merchandise Imports from World	Million USD	Merchandise imports show the f.o.b. value of goods received from the rest of the world valued in current U.S. dollars. Merchandise exports consist of (i) food exports (SITC section 0, 1, and 4 plus division 22), (ii) exports of agricultural raw materials (SITC section 2 minus divisions 22, 27 and 28), (iii) fuels exports (SITC section 3), (iv) exports of ores and metals (SITC divisions 27, 28, and 68), and (v) manufactures export (SITC sections 5, 6, 7, and 8 minus division 68).		
Intra - OIC Merchandise Exports	Million USD	Merchandise exports of a country to the OIC member countries, expressed in current USD.		
Intra-OIC Merchandise Imports	Million USD	Merchandise imports of a country from the OIC member countries, expressed in current USD.		

EDUCATION			
INDICATOR	UNIT	DEFINITION	
Adult Literacy Rate, Female	Percentage	Percentage of the female population of 15 years and older that is able to read, write and thus to fully participate in the wider society.	
Adult Literacy Rate, Male	Percentage	Percentage of the male population of 15 years and older that is able to read, write and thus to fully participate in the wider society.	
Adult Literacy Rate, Total	Percentage	Percentage of the population of 15 years and older that is able to read, write and thus to fully participate in the wider society.	
Public Education Expenditures (% of GDP)	Percentage	Current and capital expenditures on education by local, regional and national governments, including municipalities (household contributions are excluded), expressed as a percentage of the GDP.	
Primary School Enrolment Ratio, Net	Percentage	Ratio of all pupils of the theoretical school-age group for primary schools, expressed as a percentage of the total population in that age-group.	
Secondary School Enrolment Ratio, Net	Percentage	Ratio of all pupils of the theoretical school-age group for secondary schools, expressed as a percentage of the total population in that age-group.	

HEALTH			
INDICATOR	UNIT	DEFINITION	
Public Health Expenditures (% of GDP)	Percentage	Public expenditure on health consists of recurrent and capital spending from government (central and local) budgets, external borrowings and grants (including donations from international agencies and nongovernmental organizations), and social (or compulsory) health insurance funds. For countries with a July to June fiscal year, the beginning year is used as the reporting year.	
Health Expenditures per Person	USD	It is calculated as the health expenditure divided by the population size. Expressed in USD.	

VITAL STATISTICS			
INDICATOR	UNIT	DEFINITION	
Crude Birth Rate (per 1000)	Ratio	Crude birth rate indicates the number of live births occurring during the year, per 1,000 population estimated at midyear.	
Crude Death Rate (per 1000)	Ratio	Crude death rate indicates the number of deaths occurring during the year, per 1,000 population estimated at midyear.	
Infant Mortality Rate (per 1000)	Ratio	Under-five mortality rate is the probability of a child born in a specific year or period dying before reaching the age of five, if subject to age-specific mortality rates of that period. Infant mortality rate is the probability of a child born in a specific year or period dying before reaching the age of one, if subject to age-specific mortality rates of that period.	

COMMUNICATION			
INDICATOR	UNIT	DEFINITION	
Main Telephone Lines in Operation per 100 people	Ratio	It is number of telephone mainles per 100 people. Telephone mainlines are fixed telephone lines connecting a subscriber to the telephone exchange equipment.	
Cellular Mobile Telephone Subscribers per 100 people	Ratio	It is number of mobile telephone subsribers per 100 people. Mobile telephone subscribers are subscribers to a public mobile telephone service using cellular technology.	
Personal Computers per 100 people	Ratio	It is number of personal computer per 100 people. Personal computers are self-contained computers designed to be used by a single individual.	
Internet Users per 100 people	Ratio	It is number of internet users per 100 people. Internet users are people with access to the worldwide network.	
Internet Subscribers per 100 people	Ratio	It is the number of internet subscribers per 100 people. Internet subscribers are subscriberss to the worldwide network.	

LIFE EXPECTANCY			
INDICATOR UNIT		DEFINITION	
Life Expectancy at Birth, Female	Years	Female life expectancy at birth indicates the number of years a newborn female infant would live if prevailing patterns of mortality at the time of its birth were to stay the same throughout its life.	
Life Expectancy at Birth, Male	Years	Male life expectancy at birth indicates the number of years a newborn male infant would live if prevailing patterns of mortality at the time of its birth were to stay the same throughout its life.	
Life Expectancy at Birth, Total	Years	Life expectancy at birth indicates the number of years a newborn infant would live if prevailing patterns of mortality at the time of its birth were to stay the same throughout its life.	