# OIC OUTLOOK

13 June 2009

# AGRICULTURAL PRODUCTIVITY IN OIC MEMBER COUNTRIES

# OIC OUTLOOK

### AGRICULTURAL PRODUCTIVITY

# IN OIC MEMBER COUNTRIES

# INTRODUCTION

The performance of agricultural activities in OIC member countries is of great importance for two reasons: First, 41 % of the total population of the OIC Countries is agricultural population¹ who directly or indirectly depends for their livelihood on agriculture. This percentage reaches 90 % in some countries like Niger and Mali. Economic growth in such countries is based primarily on agriculture and non-farm rural activities which is essential to improve their incomes. Second, steady growth of agricultural production is needed for meeting the growing demand due to the increase in population. If OIC member countries cannot achieve sustainable growth of the agricultural production, they will be increasingly dependent on world markets to meet their needs and will be more vulnerable to price fluctuations and the achievement of food security becomes, if not impossible, a difficult goal to attain. These reasons urge the need for more/higher agricultural productivity levels.

This brief report presents an overview of the performance and productivity of agricultural activities in OIC member countries. It examines the cross-country differences in agricultural productivity and evaluates the components of agricultural productivity in OIC member countries. The report ends up with some concluding remarks and recommendations.

# CROSS-COUNTRY DIFFERENCES IN AGRICULTURAL PRODUCTIVITY

Value added is the most important indicator to measure the performance of a sector. Agricultural value added refers to the contribution of all inputs of agricultural production; land, labour, capital and use of fertilizers to raising the value of the agricultural product.

# SHARE OF AGRICULTURAL VALUE ADDED IN GDP

In OIC member countries as a group average, agricultural sector has a relatively low performance compared to the developed countries. Even though the share of agricultural value added in GDP is over the world average, the share in the World Agricultural GDP is quite low. With \$322.8 billion of agricultural value added, the 57 member countries contributed to the world agricultural GDP only by 18.6 % in 2007. However, 41 members of the developed countries<sup>2</sup> contributed by 40.3 %. Still, with the improvement in mainly OIC Fuel Exporting Countries (OIC-FECs), and slightly in OIC Least Developed Countries (OIC-LDCs), the share of OIC group in the World Agricultural GDP has gradually increased from 1990 onwards. (See Figure 1)

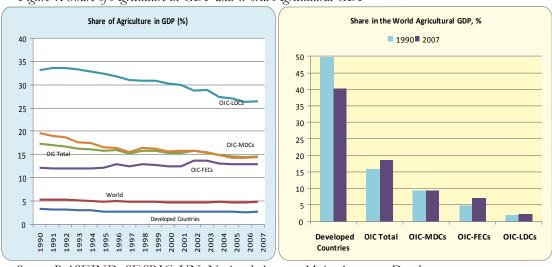
At the OIC sub-group level, in 2007 OIC Medium Developed Countries (OIC-MDCs) produced the highest value of agricultural product; \$162.5 billion, followed by OIC-FECs with \$120.4 billion. The lowest level of agricultural production was performed by OIC-LDCs with \$39.8

<sup>&</sup>lt;sup>1</sup> Agricultural population is defined as all persons depending for their livelihood on agriculture, hunting, fishing and forestry. It comprises all persons economically active in agriculture as well as their non-working dependents.

<sup>&</sup>lt;sup>2</sup> For classification of the country groups, see Appendix

billion. Consequently, the shares of these income groups in the world agricultural market have been 9.4 %, 6.9 %, 2.3 %, respectively.

Figure 1: Share of Agriculture in GDP and World Agricultural GDP



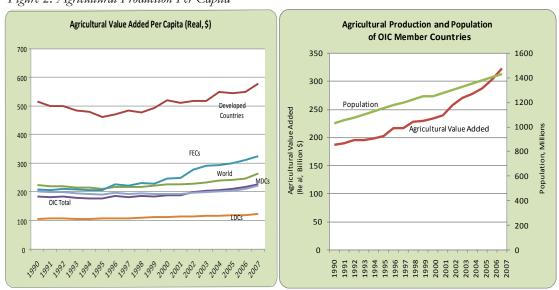
Source: BASEIND, SESRIC; UN, National Accounts Main Aggregates Database

At the country level, producing over \$30 billion; Indonesia, Turkey, Nigeria and Iran have the highest agricultural outputs whereas Djibouti and Maldives have the lowest level by less than \$50 million.

# AGRICULTURAL PRODUCTION PER CAPITA

The pace of agricultural production in OIC member countries is higher than the increase of OIC population. Although this is an improvement for the agricultural self-sufficiency of the OIC member countries, compared with the developed countries, agricultural production per capita is still quite low (See Figure 2). \$226 worth of agricultural output is available for each inhabitant in OIC whereas it is \$578 worth in developed countries; more than double of that of the OIC member countries. Having \$226 of agricultural production per capita, OIC member countries are slightly below the world average of \$263.

Figure 2: Agricultural Production Per Capita



Source: BASEIND, SESRIC; UN, National Accounts Main Aggregates Database

Among the OIC sub-groups, the highest performance belongs to OIC-FECs with \$325 of agricultural production per capita which is above the world average. Agricultural output per capita is below the world average in both OIC-MDCs and OIC-LDCs.

Among the member countries, Libya, UAE and Guyana have the highest level of agricultural production per capita. Other OIC-FECs; Sudan, Algeria, Iran, Saudi Arabia, Syria and Gabon are also among the highest per capita producers. On the contrary, Djibouti, Somalia and Jordan are the lowest per capita producers.

# MEMBER COUNTRIES WITH FOOD EMERGENCY NEEDS

As stated above, even though agricultural production per capita follows an increasing trend, some member countries continue to experience low or stagnant agricultural production. Among them, 12 are in the "Countries with Food Emergency" list of Food and Agriculture Organization of the United Nations (FAO). These member countries are Senegal, Niger, Burkina Faso, Somalia, Djibouti, Uganda, Sudan, Syria, Iraq, Jordan, Afghanistan and Tajikistan.

In southern parts of <u>Somalia</u>, aggregate harvest levels over the last five years have progressively declined. No substantial crop production is expected in these areas until April-June 2009 rainy season. This situation is of particular concern of an estimated 3.25 million people.

In *Djibouti*, four consecutive poor rainy seasons, high staple food prices and soaring inflation affected some 340,000 people, representing nearly half of the population.

In <u>Uganda</u>, recent reports indicate that the increased incidences of *Peste des Petits Ruminants* (PPR) – a virus that typically affects sheep and goats – in north-eastern Uganda and pastoral areas of Kenya is causing high rates of small live stock mortality, undermining pastoralists' purchasing power. About 25 % of sheep and goats in Uganda's Karamoja Region are estimated to have been killed.

In <u>Syria</u>, the poor season has seriously threatened the food security of farmers and herders in the affected areas. In response, an Emergency Operation was jointly approved by FAO and WFP in November 2008 for food assistance to forty thousand households (200,000 people), worth USD 5.2 million for a period of six months (15 November 2008 to 15 May 2009).

In <u>Iraq</u>, the drought has seriously damaged crops and led to difficulties in the supply of adequate safe drinking water. Outbreaks of cholera spread throughout central and southern areas in late August and UNICEF issued an urgent appeal to the Iraqi government to clean water storage tanks in all institutions as a preventive measure. Only 20 % of families outside Baghdad are estimated to have access to sewage services, and Iraq's sewage treatment plants operate at just 17 % of capacity.

In <u>Afghanistan</u>, by a drought-reduced harvest in 2008, the cereal import requirement for 2008/09 is estimated at 2.3 million tonnes, more than double of the previous year's level. With the commercial import capacity estimated at 1.5 million tonnes, this leaves a requirement of 700,000 tonnes to be covered as food assistance.

In <u>Tajikistan</u>, widespread poor access to food has been exacerbated by a drought-reduced cereal crop in 2008 for the second year in a row. Reflecting the poor harvest, the cereal import requirement is estimated to be as high as 560,000 tones.

# AGRICULTURAL LAND PRODUCTIVITY

Land is the main resource in agricultural activities. Given the combination of labour, machinery, fertilizer and irrigation used in the production process, land productivity shows how much output is yielded per hectare of arable land.

Cereals **Fruits** Vegetables ■ 1992 **■** 2007 ■ 1992 ■ 2007 ■ 1992 ■ 2007 4.500 12.000 25,000 4,000 10,000 20,000 3.500 3,000 8,000 15,000 2,500 6,000 2,000 10,000 1,500 4,000 1,000 5,000 2.000 OICANDES OICMOCS av OlCTotal OICTOTAL OK Total OK FECS

Figure 3: Land Productivity, Agricultural Production Per Hectare of Harvested Land (kg)

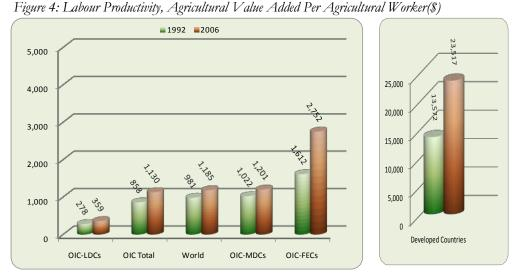
Source: Calculated from FAOSTAT, FAO

On the average, a hectare of arable land in OIC sub-groups produce less than the world average for cereals, fruits and vegetables (See Figure 3).

The countries in which land for cereals is most productive are Egypt, Saudi Arabia, Uzbekistan, Maldives and Albania. Land for fruits is most productive in Egypt, Maldives, Malaysia, Suriname and Jordan. Lands for vegetables are most productive in Kuwait, United Arab Emirates, Jordan, Palestine and Lebanon. OIC-FECs, Saudi Arabia, Kuwait and United Arab Emirates are among the countries in which land is most productive.

# AGRICULTURAL LABOUR PRODUCTIVITY

Human capital directly influences agricultural productivity by affecting the way in which inputs are used and combined by farmers. Improvements in human capital reflect acquisition, assimilation and implementation of information and technology.



Source: Calculated from BASEIND, SESRIC; Aquastat, FAO; UNSD, UN

Agricultural labour is most productive in OIC-FECs with \$2,752 value added per agricultural worker (See Figure 4). Labour productivity is higher than the world average of \$1,185 in both OIC-MDCs and OIC-FECs. Still they are well below the agricultural worker's productivity in the

developed countries which is almost 10 times higher than in the OIC-FECs. Even though labour productivity follows an increasing trend from 1992 onwards, it is quite low in the OIC-LDCs, decreasing OIC average below the world average; in the OIC-LDCs, an agricultural worker produces \$359 value added.

At the country level, the most productive agricultural labours are in Brunei, Libya, UAE and Kuwait, all of which are OIC-FECs. In these countries, agricultural labour produces even more than an average agricultural worker in the developed countries. On the contrary, the least productive agricultural labours are in Djibouti, Somali, Mozambique, and Gambia. All of these countries are OIC-LDCs and an agricultural worker in these countries can only produce about 1/100 of his counterpart in developed countries.

### COMPONENTS OF AGRICULTURAL PRODUCTIVITY

Given the poor share of OIC member countries in the world agricultural market, this section analyses the resource capacity and management of inputs in OIC member countries.

# SOIL QUALITY and LAND USE

In OIC member countries, 36.9 % of the total land is desert; i.e. arid, semi-arid and infertile land. With area over 9 million square kilometres, the Sahara Desert covers most of Northern Africa. Algeria, Chad, Egypt, Libya, Morocco, Mauritania, Mali, Niger, Sudan and Tunisia are OIC member countries under the influence of Sahara desert. The Arabian Desert occupies most of the Arab Peninsula with an area of 2.33 million square kilometres. The desert is mostly in Saudi Arabia, extending into the surrounding countries like Sinai of Egypt, southern Iraq and southern Jordan. Bordered by the Persian Gulf, there is an extension into Qatar and almost all of Abu Dhabi in the UAE. The Rub'al-Khali crosses over from Saudi Arabia into western Oman and eastern Yemen. In addition, Karakum Desert in Turkmenistan and Kyzyl Kum Desert in Kazakhstan, Turkmenistan and Uzbekistan, jointly affect 0.65 million square kilometres of area.

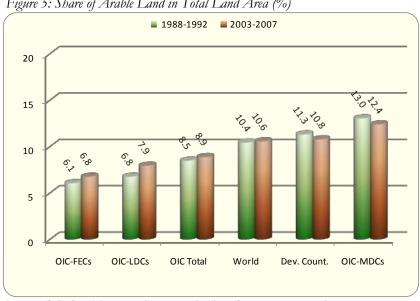


Figure 5: Share of Arable Land in Total Land Area (%)

Source: Calculated from BASEIND, SESRIC; Aquastat, FAO

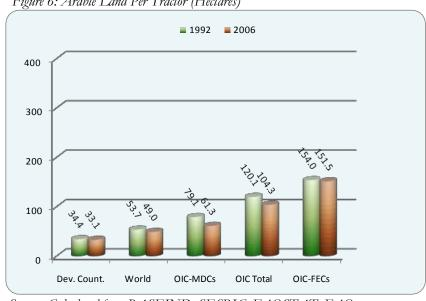
The adverse position of the OIC countries in land use can also be observed in the land distribution. In the OIC group, only 8.9 % of the total land is distributed as arable land with OIC-FECs and OIC-LDCs having a ratio lower than the world average. Worldwide, the arable land takes a 10.6 % stake of the total land area. In the developed countries, the arable land ratio is

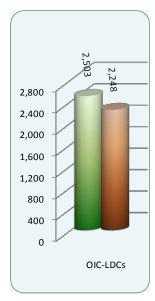
10.8 % (See Figure 5). Having 5,430 million square kilometres of arable land area, developed countries utilize almost double of the arable lands in OIC member countries. In OIC member countries, the total arable land area is 2,880 million square kilometres.

# USE of MACHINERY

Use of machinery reflects to what extend agriculture process is mechanized. Tractors do most of work in modern agriculture.

Figure 6: Arable Land Per Tractor (Hectares)





Source: Calculated from BASEIND, SESRIC; FAOSTAT, FAO

OIC member countries are relatively poorly endowed with agricultural machinery with 104.3 hectares of arable land per tractor (See Figure 6). This ratio is more than double of the world average of 49 hectares per tractor and triple of the developed countries' average of 33.1 hectares per tractor. OIC-MDCs have more mechanized agriculture with 61.3 hectare of arable land per tractor than OIC-FECs which have 151.5 hectares of arable land per tractor. When Nigeria and Sudan are excluded from the group, the arable land per tractor in OIC-FECs reduces to 73.1 hectares. This means that among the OIC-FECs, Algeria and Sudan use more labour intensive techniques in agriculture than the other member countries. However, the most labour intensive agriculture is in the OIC-LDCs with 2,248 hectares of arable land per tractor.

Among the member countries, Palestine, Lebanon, Turkey, Uzbekistan and Egypt are best endowed with agricultural machinery. In these countries, arable land per tractor is even less than the average of the developed countries.

# FERTILIZER USE INTENSITY

When properly applied, fertilizers can improve health and productivity of soil and plants as they provide different essential nutrients intended to improve plant growth.

In OIC-MDCs, fertilizer consumption per hectare of arable land is highest (See Figure 7). With 120.2 kilograms of fertilizers consumption per hectare of arable land, the fertilizer use intensity in these member countries is well above the developed countries. Even though with 33.2 kilograms of consumption per hectare, OIC-FECs seem to consume on the average quite less fertilizers, the distribution among the group is far from being uniform. With more than 700 kilograms consumption per hectare, Bahrain, Kuwait, Brunei and UAE are among the highest fertilizer consumers of OIC member countries. However, with 30.9 kilograms per hectare, OIC-LDCs are the lowest fertilizer consumers.

Figure 7: Fertilizer Consumption Per Hectare of Arable Land (kg)

2002 2006

125

100

OIC-LDCs OIC-FECs OIC Total Dev. Count. World OIC-MDCs

Source: Calculated from BASEIND, SESRIC; FAOSTAT, FAO

#### CONCLUSIONS AND RECOMMENDATIONS

In the light of the above analysis, the conclusions below may be drawn:

- 1- When agricultural productivity is evaluated, some of the OIC-FECs, Saudi Arabia, Kuwait and United Arab Emirates are quite successful. Even though they are to a great extend constrained with infertile land, these countries obtain a higher production than most of the other OIC member countries from one hectare of harvested land. This surely can be achieved with the optimal use of machinery, fertilizers and irrigation techniques.
- 2- One of the main reasons for OIC-MDCs' and OIC-FECs' having relatively poor performance in the world agricultural markets is the smaller area of arable land they have. In line with technological changes, of course, agricultural technology is also changing. Every day, new innovations are adding to human capabilities, arid and even infertile lands are brought under cultivation. To increase productivity in agriculture, OIC countries should follow these technologies closely and try to develop more land for agricultural production. Since destroying forests have environmental impacts, the main strategy would be rehabilating the unused or degraded lands.
- 3- Since more than one third of the total land area is desert; i.e. arid, semi-arid and infertile land and in spite of its economic importance, land is limited in magnitude, the productivity of the factors of production used in arable lands is especially important for OIC member countries. For this reason, OIC-MDCs and OIC-FECs in infertile regions should not ignore to try to further increase the land productivity.
- 4- In OIC-LDCs, the low productivity of agriculture is a crucial problem. Low ratio of arable lands, rare use of technology and low consumption of fertilizers all cause low land productivity. Low land productivity together with the high population leads to self-insufficient member states. OIC-LDCs' farmers must quickly switch to more sustainable and productive farming systems to provide the food needed by swelling OIC-LDCs' population. To improve domestic production capacity in these countries, greater investment in education, training and infrastructure development is needed. These countries must mobilise farming community to generate, develop, test and disseminate technologies that improve land productivity. Furthemore, these countries

should enable conditions by promoting policies and institutions that contribute to efficient markets for inputs, financial services and outputs. To this end, banks in these countries can increase credit facility in crop/farm sector for (i) production i.e. financing for purchase of inputs or working capital, and (ii) development purposes i.e. financing for the purchase of equipments or other long term investments at the farm. The major items under working capital are financing for purchase of seeds, fertilizers, pesticides, labour, water, electricity, etc. financing for purchase of fixed assets; machinery, equipment, tractors and vehicles to be used by farmers. It also includes financing for the construction of sheds, farms, hatcheries and other investment on farm land.

5- In Somalia, Djibouti, Syria, Iraq, Afghanistan and Tajikistan where droughts have highly affected the crops, the efficient use of water resources are of a particular importance. These countries must focus on optimal use of irrigation techniques in farmlands.

# Appendix I: Aggregation of Countries

| Developed Countries                   | According to the definitions of United Nations,<br>Developed Countries are European Countries,<br>North American Countries, Avustralia, New<br>Zeland and Japan.  |
|---------------------------------------|---|
| Fuel Exporting Countries (OIC-FECs)   | Algeria, Azerbaijan, Bahrain, Brunei, Gabon,<br>Iran, Iraq, Kuwait, Libya, Nigeria, Oman, Qatar,<br>Saudi Arabia, Sudan, Turkmenistan, United Arab<br>Emirates, Yemen.  |
| Least Developed Countries (OIC-LDCs)  | Afghanistan, Bangladesh, Benin, Burkina Faso,<br>Chad, Comoros, Djibouti, Gambia, Guinea,<br>Guinea-Bissau, Maldives, Mali, Mauritania,<br>Mozambique, Niger, Senegal, Sierra Leone,<br>Somalia, Togo, Uganda.          |
| Middle-Developed Countries (OIC-MDCs) | Albania, Cameroon, Cote d'Ivoire, Egypt,<br>Guyana, Indonesia, Jordan, Kazakhstan, Kyrgyz<br>Republic, Lebanon, Malaysia, Morocco, Pakistan,<br>Palestine, Suriname, Syria, Tajikistan, Tunisia,<br>Turkey, Uzbekistan. |

# APPENDIX II: DATA

| Agriculture, Hunting, Fis | shing and Fore | estry at Cons | stant 1990 Pr | ices in Billion | US Dollars |
|---------------------------|----------------|---------------|---------------|-----------------|------------|
| Country                   | 1990           | 1995          | 2000          | 2005            | 200        |
| Afghanistan               | 1.29           | 2.13          | 1.55          | 2.51            | 3.0        |
| Albania                   | 0.88           | 1.16          | 1.19          | 1.37            | 1.5        |
| Algeria                   | 7.00           | 8.52          | 9.92          | 13.96           | 15.2       |
| Azerbaijan                | 1.77           | 0.75          | 0.92          | 1.29            | 1.3        |
| Bahrain                   | 0.04           | 0.05          | 0.05          | 0.06            | 0.0        |
| Bangladesh                | 10.22          | 10.96         | 13.90         | 15.72           | 17.0       |
| Benin                     | 0.64           | 0.84          | 1.09          | 1.28            | 1.4        |
| Brunei                    | 0.03           | 0.04          | 0.05          | 0.07            | 0.0        |
| Burkina Faso              | 0.87           | 1.28          | 1.71          | 2.28            | 2.4        |
| Cameroon                  | 2.42           | 2.50          | 3.06          | 3.65            | 3.8        |
|                           |                |               |               |                 |            |
| Chad                      | 0.62           | 1.02          | 1.16          | 1.43            | 1.4        |
| Comoros                   | 0.10           | 0.11          | 0.14          | 0.16            | 0.1        |
| Côte d'Ivoire             | 3.51           | 3.74          | 4.27          | 3.98            | 4.0        |
| Djibouti                  | 0.01           | 0.01          | 0.02          | 0.02            | 0.0        |
| Egypt                     | 6.46           | 7.43          | 8.84          | 11.11           | 12.7       |
| Gabon                     | 0.38           | 0.49          | 0.38          | 0.40            | 0.4        |
| Gambia                    | 0.07           | 0.09          | 0.12          | 0.13            | 0.1        |
| Guinea                    | 0.70           | 0.86          | 0.96          | 1.16            | 1.2        |
| Guinea-Bissau             | 0.10           | 0.12          | 0.13          | 0.14            | 0.1        |
| Guyana                    | 0.15           | 0.27          | 0.29          | 0.33            | 0.3        |
| Indonesia                 | 22.10          | 25.78         | 27.58         | 32.27           | 36.2       |
| Iran                      | 15.79          | 19.58         | 21.51         | 27.69           | 30.5       |
| Iraq                      | 3.26           | 1.62          | 1.39          | 1.40            | 2.0        |
| Jordan                    | 0.28           | 0.26          | 0.21          | 0.33            | 0.3        |
| Kazakhstan                | 10.09          | 5.59          | 4.99          | 6.59            | 7.5        |
| Kuwait                    | 0.16           | 0.18          | 0.21          | 0.35            | 0.3        |
|                           |                |               |               |                 |            |
| Kyrgyzstan                | 0.37           | 0.26          | 0.39          | 0.44            | 0.4        |
| Lebanon                   | 0.25           | 0.66          | 0.74          | 0.78            | 0.7        |
| Libya                     | 2.49           | 2.95          | 3.20          | 3.63            | 4.4        |
| Malaysia                  | 6.79           | 6.72          | 7.32          | 8.56            | 9.2        |
| Maldives                  | 0.03           | 0.03          | 0.04          | 0.05            | 0.0        |
| Mali                      | 1.15           | 1.22          | 1.27          | 1.67            | 1.8        |
| Mauritania                | 0.36           | 0.45          | 0.35          | 0.32            | 0.3        |
| Morocco                   | 5.32           | 3.52          | 4.14          | 5.52            | 6.9        |
| Mozambique                | 0.88           | 0.97          | 1.15          | 1.66            | 1.9        |
| Niger                     | 0.86           | 1.01          | 1.22          | 1.73            | 1.8        |
| Nigeria                   | 10.49          | 11.97         | 14.67         | 28.80           | 32.0       |
| Oman                      | 0.30           | 0.41          | 0.45          | 0.44            | 0.5        |
| Pakistan                  | 12.72          | 16.53         | 18.30         | 21.14           | 24.1       |
|                           |                |               |               |                 |            |
| Palestine                 | 0.25           | 0.41          | 0.38          | 0.31            | 0.3        |
| Qatar                     |                |               |               |                 |            |
| Saudi Arabia              | 6.70           | 7.47          | 8.23          | 8.77            | 9.4        |
| Senegal                   | 1.07           | 1.09          | 1.34          | 1.42            | 1.4        |
| Sierra Leone              | 0.36           | 0.28          | 0.17          | 0.35            | 0.3        |
| Somalia                   | 0.70           | 0.44          | 0.46          | 0.53            | 0.5        |
| Sudan                     | 5.16           | 6.58          | 13.41         | 15.30           | 18.5       |
| Suriname                  | 0.05           | 0.05          | 0.05          | 0.05            | 0.0        |
| Syria                     | 3.15           | 4.38          | 5.53          | 6.56            | 7.2        |
| Tajikistan                | 0.86           | 0.40          | 0.27          | 0.44            | 0.5        |
| Togo                      | 0.55           | 0.60          | 0.68          | 0.83            | 0.0        |
| Tunisia                   | 1.94           | 1.79          | 2.60          | 2.82            | 3.0        |
| Turkey                    | 26.33          | 27.19         | 29.65         | 31.12           | 34.5       |
| Turkmenistan              | 0.99           | 0.31          | 0.55          | 0.66            | 0.7        |
| Uganda                    | 1.80           | 2.20          | 2.72          | 2.97            | 3.3        |
| United Arab Emirates      | 0.55           | 1.05          | 2.03          | 2.33            | 2.7        |
| Uzbekistan                |                |               |               |                 |            |
|                           | 4.94           | 4.74          | 5.36          | 7.35            | 8.4        |
| Yemen                     | 0.86           | 1.00          | 1.52          | 1.63            | 1.7        |
| Developed Countries       | 585.06         | 536.04        | 613.31        | 655.25          | 700.6      |
| World                     | 1,176.47       | 1,194.72      | 1,371.17      | 1,559.36        | 1,738.1    |

APPENDIX II: DATA (Continued)

| GDP by expenditure at co     | nstant 1990 pr         | ices in Billio         | on US Dolla | ırs       |                        |
|------------------------------|------------------------|------------------------|-------------|-----------|------------------------|
| Country                      | 1990                   | 1995                   | 2000        | 2005      | 2007                   |
| Afghanistan                  | 3.62                   | 3.24                   | 2.71        | 6.79      | 8.20                   |
| Albania                      | 2.18                   | 1.92                   | 2.46        | 3.28      | 3.67                   |
| Algeria                      | 61.89                  | 62.69                  | 73.13       | 93.03     | 99.26                  |
| Azerbaijan                   | 6.51                   | 2.73                   | 3.83        | 7.21      | 12.13                  |
| Bahrain                      | 4.29                   | 5.48                   | 6.69        | 8.96      | 10.18                  |
| Bangladesh                   | 30.43                  | 37.85                  | 48.79       | 63.57     | 72.19                  |
| Benin                        | 1.84                   | 2.27                   | 2.87        | 3.51      | 3.87                   |
| Brunei                       | 3.44                   | 3.73                   | 4.24        | 4.70      | 4.96                   |
| Burkina Faso                 | 3.12                   | 3.78                   | 5.18        | 7.08      | 8.02                   |
| Cameroon                     | 12.07                  | 11.02                  | 13.85       | 16.60     | 17.72                  |
| Chad                         | 1.54                   | 1.90                   | 2.17        | 4.36      | 4.51                   |
| Comoros                      | 0.24                   | 0.26                   | 0.28        | 0.32      | 0.31                   |
| Côte d'Ivoire                | 11.89                  | 12.88                  | 15.16       | 15.16     | 15.41                  |
| Djibouti                     | 0.46                   | 0.51                   | 0.52        | 0.59      | 0.65                   |
| Egypt                        | 39.41                  | 49.44                  | 62.80       | 78.46     | 89.89                  |
| Gabon                        | 5.19                   | 6.04                   | 6.14        | 6.65      | 7.10                   |
| Gambia                       | 0.33                   | 0.38                   | 0.46        | 0.56      | 0.61                   |
| Guinea                       | 2.82                   | 3.38                   | 4.20        | 4.87      | 5.06                   |
| Guinea-Bissau                | 0.23                   | 0.27                   | 0.26        | 0.26      | 0.28                   |
| Guyana                       | 0.40                   | 0.56                   | 0.64        | 0.66      | 0.73                   |
| Indonesia                    | 125.72                 | 183.28                 | 190.07      | 239.45    | 268.60                 |
| Iran                         | 90.37                  | 108.72                 | 132.59      | 172.20    | 191.73                 |
| Iraq                         | 17.17                  | 8.58                   | 15.00       | 12.14     | 17.42                  |
| Jordan                       | 4.02                   | 5.44                   | 6.37        | 8.59      | 9.66                   |
| Kazakhstan                   | 29.66                  | 18.21                  | 20.59       | 33.73     | 40.54                  |
| Kuwait                       | 18.47                  | 29.34                  | 29.66       | 43.35     | 48.18                  |
| Kyrgyzstan                   | 1.11                   | 0.56                   | 0.74        | 0.89      | 0.99                   |
| Lebanon                      | 2.81                   | 5.00                   | 5.63        | 6.29      | 6.54                   |
| Libya                        | 28.91                  | 32.70                  | 35.35       | 45.15     | 51.44                  |
| Malaysia                     | 45.72                  | 71.88                  | 90.83       | 114.49    | 128.79                 |
| Maldives                     | 0.22                   | 0.30                   | 0.45        | 0.56      | 0.75                   |
| Mali                         | 2.51                   | 3.01                   | 3.74        | 5.10      | 5.50                   |
| Mauritania                   | 1.05                   | 1.24                   | 1.41        | 1.74      | 1.95                   |
| Morocco                      | 28.86                  | 30.23                  | 36.03       | 44.21     | 48.80                  |
| Mozambique                   | 3.03                   | 3.43                   | 5.00        | 7.64      | 8.82                   |
| Niger                        | 2.51                   | 2.60                   | 3.00        | 3.89      | 4.22                   |
| Nigeria                      | 35.03                  | 35.91                  | 42.12       | 71.00     | 79.18                  |
| Oman                         | 11.69                  | 15.53                  | 18.34       | 23.04     | 26.17                  |
| Pakistan                     | 57.16                  | 71.25                  | 81.35       | 108.83    | 122.72                 |
| Palestine                    | 1.94                   | 3.12                   | 4.17        | 4.40      | 4.02                   |
| Qatar                        | 7.36                   | 8.39                   | 14.48       | 21.26     | 26.80                  |
| Saudi Arabia                 | 116.62                 | 134.32                 | 152.48      | 183.62    | 196.29                 |
| Senegal                      | 6.20                   | 6.65                   | 8.39        | 10.54     | 11.32                  |
| Sierra Leone                 | 0.94                   | 0.73                   | 0.43        | 0.78      | 0.90                   |
| Somalia                      | 0.99                   | 0.73                   | 0.76        | 0.78      | 0.92                   |
| Sudan                        | 15.96                  | 20.47                  | 32.13       | 49.56     | 59.93                  |
| Suriname                     | 0.52                   | 0.50                   | 0.54        | 0.72      | 0.80                   |
| Syria                        | 11.15                  | 16.48                  | 19.69       | 24.72     | 26.99                  |
| Tajikistan                   | 2.87                   | 1.09                   | 1.09        | 1.73      | 1.97                   |
| Togo                         | 1.79                   | 1.77                   | 1.96        | 2.08      | 2.18                   |
| Tunisia Togo                 | 12.31                  | 14.89                  | 19.57       | 24.32     | 27.29                  |
| Turkey                       | 150.68                 | 176.47                 | 214.15      | 264.62    | 294.98                 |
| Turkmenistan                 | 3.07                   | 1.94                   | 2.41        | 2.97      | 3.52                   |
|                              |                        | 5.23                   | 7.15        |           |                        |
| Uganda United Arab Emirates  | 3.65                   |                        |             | 9.39      | 10.68                  |
| United Arab Emirates         | 33.78                  | 39.80                  | 54.37       | 76.67     | 90.31                  |
| Uzbekistan                   | 14.71                  | 11.93                  | 14.47       | 18.98     | 21.88                  |
| Yemen  David and Countries   | 3.46                   | 4.61                   | 6.83        | 8.40      | 8.93                   |
| Developed Countries<br>World | 18,133.45<br>22,148.90 | 19,531.10<br>24,678.95 | 22,667.54   | 25,053.06 | 26,466.22<br>35,997.41 |
|                              | 77 179 0/1             | 74.6 /8.95             | 29,080.80   | 33,354.84 | 35 99 / <b>4</b> 1     |

11

|                       | Agricultural W        | ltural Workers (000s) |                     |          |          |              |              |
|-----------------------|-----------------------|-----------------------|---------------------|----------|----------|--------------|--------------|
| Country               | 1990                  | 1995                  | ılation(Mil<br>2000 | 2005     | 2007     | 1992         | 2006         |
| Afghanistan           |                       |                       |                     |          |          |              |              |
| Albania               | 3.29                  | 3.15                  | 3.08                | 3.15     | 3.18     | 831.00       | 695.00       |
| Algeria               | 25.28                 | 28.27                 | 30.51               | 32.85    | 33.85    | 1,981.00     | 2,995.00     |
| Azerbaijan            | 7.16                  | 7.69                  | 8.05                | 8.39     | 8.57     | 945.00       | 987.00       |
| Bahrain               | 0.49                  | 0.58                  | 0.65                | 0.72     | 0.75     | 4.27         | 2.78         |
| Bangladesh            | 113.05                | 126.30                | 139.43              | 153.28   | 158.57   | 37,595.00    | 41,238.00    |
| Benin                 | 5.18                  | 6.21                  | 7.23                | 8.49     | 9.03     | 1,573.00     | 1,958.00     |
| Brunei                | 0.26                  | 0.21                  | 0.33                | 0.37     | 0.39     | 1.98         | 0.80         |
| Burkina Faso          | 8.87                  | 10.27                 | 11.88               | 13.93    | 14.78    | 4,420.00     | 6,374.00     |
|                       |                       |                       |                     |          | 18.53    |              |              |
| Chad                  | 12.24                 | 14.06                 | 15.86               | 17.80    |          | 3,525.00     | 4,013.00     |
|                       | 6.11                  | 7.15                  | 8.47                | 10.15    | 10.76    | 2,480.00     | 3,335.00     |
| Comoros               | 0.44                  | 0.49                  | 0.54                | 0.60     | 0.63     | 194.00       | 277.00       |
| Côte d'Ivoire         | 12.78                 | 14.99                 | 17.05               | 18.58    | 19.27    | 3,104.00     | 3,303.00     |
| Djibouti              | 0.56                  | 0.62                  | 0.73                | 0.80     | 0.83     | 242.00       | 333.00       |
| Egypt                 | 55.14                 | 60.65                 | 66.53               | 72.85    | 75.47    | 7,713.00     | 8,539.00     |
| Gabon                 | 0.92                  | 1.06                  | 1.18                | 1.29     | 1.33     | 218.00       | 193.00       |
| Gambia                | 0.96                  | 1.16                  | 1.38                | 1.62     | 1.71     | 421.00       | 642.00       |
| Guinea                | 6.03                  | 7.32                  | 8.20                | 9.00     | 9.38     | 2,862.00     | 3,699.00     |
| Guinea-Bissau         | 1.02                  | 1.19                  | 1.37                | 1.60     | 1.69     | 411.00       | 568.00       |
| Guyana                | 0.73                  | 0.74                  | 0.73                | 0.74     | 0.74     | 57.40        | 52.30        |
| Indonesia             | 178.23                | 192.75                | 206.27              | 220.56   | 225.63   | 45,589.00    | 51,556.00    |
| Iran                  | 54.40                 | 58.95                 | 63.94               | 69.09    | 71.02    | 5,599.00     | 6,821.00     |
| Iraq                  | 18.51                 | 21.63                 |                     | 0,       | ,        | 740.00       | 611.00       |
| Jordan                | 3.17                  | 4.20                  | 4.80                | 5.41     | 5.72     | 137.00       | 194.00       |
| Kazakhstan            | 16.35                 | 15.82                 | 14.88               | 15.15    | 15.48    | 1,656.00     | 1,190.00     |
| Kuwait                | 2.13                  | 1.80                  | 2.19                | 2.54     | 2.66     | 10.20        | 15.80        |
|                       | 4.42                  | 4.59                  | 4.92                | 5.14     | 5.24     | 577.00       | 549.00       |
| Kyrgyzstan<br>Lebanon | 2.97                  | 3.49                  | 3.77                | 4.01     | 4.10     | 64.40        | 37.70        |
|                       |                       | 4.83                  |                     | 5.92     | 6.16     |              |              |
| Libya                 | 4.36                  |                       | 5.35                |          |          | 136.00       | 90.70        |
| Malaysia              | 18.10                 | 20.59                 | 23.27               | 25.65    | 26.55    | 1,976.00     | 1,728.00     |
| Maldives              | 0.22                  | 0.25                  | 0.27                | 0.30     | 0.31     | 28.80        | 26.00        |
| Mali                  | 7.67                  | 8.74                  | 10.00               | 11.61    | 12.33    | 3,361.00     | 4,347.00     |
| Mauritania            | 1.95                  | 2.23                  | 2.57                | 2.96     | 3.12     | 513.00       | 730.00       |
| Morocco               | 24.17                 | 26.43                 | 28.47               | 30.14    | 30.86    | 4,127.00     | 4,134.00     |
| Mozambique            | 13.54                 | 15.94                 | 18.19               | 20.53    | 21.37    | 6,104.00     | 8,640.00     |
| Niger                 | 7.82                  | 9.29                  | 11.12               | 13.26    | 14.20    | 3,613.00     | 5,590.00     |
| Nigeria               | 94.45                 | 109.01                | 124.77              | 141.36   | 147.98   | 16,156.00    | 16,227.00    |
| Oman                  | 1.84                  | 2.17                  | 2.40                | 2.51     | 2.60     | 280.00       | 309.00       |
| Pakistan              | 107.98                | 122.37                | 138.08              | 155.77   | 162.39   | 21,333.00    | 28,626.00    |
| Palestine             | 1.97                  | 2.40                  | 2.97                | 3.63     | 3.87     |              |              |
| Qatar                 | 0.47                  | 0.53                  | 0.62                | 0.80     | 0.84     | 6.36         | 4.37         |
| Saudi Arabia          | 16.38                 | 18.51                 | 20.66               | 23.12    | 24.20    | 964.00       | 599.00       |
| Senegal               | 7.90                  | 9.05                  | 10.33               | 11.77    | 12.41    | 2,829.00     | 3,872.00     |
| Sierra Leone          | 4.09                  | 4.14                  | 4.52                | 5.59     | 5.85     | 1,063.00     | 1,288.00     |
| Somalia               | 6.72                  | 6.24                  | 7.06                | 8.20     | 8.70     | 2,223.00     | 2,620.00     |
| Sudan                 | 25.93                 | 29.49                 | 33.35               | 36.90    | 38.56    | 6,840.00     | 8,291.00     |
| Suriname              |                       | 0.42                  | 0.44                | 0.45     | 0.46     | ,            |              |
|                       | 0.40                  |                       |                     |          |          | 29.50        | 32.20        |
| Syria                 | 12.72                 | 14.61                 | 16.51               | 18.89    | 19.89    | 1,227.00     | 1,725.00     |
| Tajikistan            | 5.30                  | 5.77                  | 6.17                | 6.55     | 6.74     | 784.00       | 813.00       |
| Togo                  | 3.96                  | 4.52                  | 5.40                | 6.24     | 6.58     | 1,113.00     | 1,544.00     |
| Tunisia               | 8.15                  | 8.96                  | 9.56                | 10.03    | 10.25    | 836.00       | 997.00       |
| Turkey                | 56.15                 | 61.74                 | 67.42               | 72.07    | 73.89    | 13,512.00    | 15,153.00    |
| Turkmenistan          | 3.67                  | 4.19                  | 4.50                | 4.83     | 4.96     | 588.00       | 728.00       |
| Uganda                | 17.84                 | 21.24                 | 24.69               | 28.95    | 30.93    | 8,093.00     | 11,161.00    |
| United Arab Emirates  | 1.77                  | 2.41                  | 3.25                | 4.10     | 4.36     | 76.90        | 94.20        |
| Uzbekistan            | 20.51                 | 22.79                 | 24.65               | 26.17    | 26.87    | 2,885.00     | 2,971.00     |
| Yemen                 | 12.31                 | 15.52                 | 18.18               | 21.10    | 22.38    | 2,363.00     | 3,174.00     |
| Developed Countries   | 1,135.74              | 1,162.21              | 1,182.01            | 1,203.84 | 1,212.50 | 42,206.88    | 28,247.20    |
| World                 | 5,260.49              | 5,676.61              | 6,075.80            | 6,461.58 | 6,612.04 | 1,211,373.19 | 1,354,889.15 |
|                       | 5,200.49<br>C: AUASTA |                       | 0,073.00            | 0,701.30 | 0,012.04 | 1,411,0/0.17 | 1,554,009.1  |

| APPENDIX II: DATA (Continued) |             |             |            |            |             |            |  |
|-------------------------------|-------------|-------------|------------|------------|-------------|------------|--|
| Area Harvested(Hectares)      | Cer         |             |            | uits       | Veget       |            |  |
| Country                       | 1992        | 2007        | 1992       | 2007       | 1992        | 2007       |  |
| Afghanistan                   | 2,250,000   | 2,812,000   | 92,200     | 78,960     | 52,900      | 67,900     |  |
| Albania                       | 191,338     | 132,300     | 26,543     | 25,260     | 30,160      | 29,910     |  |
| Algeria                       | 3,530,507   | 2,971,500   | 299,360    | 385,805    | 234,740     | 270,900    |  |
| Azerbaijan                    | 627,000     | 727,423     | 224,650    | 54,604     | 40,700      | 127,089    |  |
| Bangladesh                    | 10,860,774  | 11,667,510  | 158,759    | 145,605    | 232,494     | 375,600    |  |
| Benin                         | 667,314     | 970,550     | 35,160     | 9,310      | 52,740      | 70,750     |  |
| Brunei                        | 600         | 1,000       | 803        | 385        | 5,783       | 975        |  |
| Burkina Faso                  | 2,844,000   | 3,254,000   | 13,278     | 1,810      | 28,260      | 28,750     |  |
| Cameroon                      | 950,300     | 1,171,300   | 267,424    | 345,230    | 173,690     | 357,780    |  |
| Chad                          | 1,337,553   | 2,546,000   | 26,300     | 14,300     | 8,200       | 9,350      |  |
| Comoros                       | 15,500      | 16,000      | 9,415      | 11,300     | 798         | 580        |  |
| Côte d'Ivoire                 | 1,451,000   | 816,000     | 425,704    | 442,410    | 142,400     | 148,800    |  |
| Egypt                         | 2,477,121   | 2,878,700   | 370,089    | 382,780    | 371,022     | 597,610    |  |
| Gabon                         | 14,400      | 20,500      | 51,600     | 52,350     | 5,000       | 5,557      |  |
| Gambia                        | 78,303      | 215,900     | 850        | 150        | 1,600       | 1,800      |  |
| Guinea                        | 819,754     | 1,810,320   | 223,956    | 274,700    | 152,100     | 171,280    |  |
| Guinea-Bissau                 | 117,166     | 137,700     | 16,325     | 17,570     | 4,300       | 5,500      |  |
| Guyana                        | 84,117      | 108,000     | 8,575      | 10,813     | 1,500       | 5,960      |  |
| Indonesia                     | 14,732,663  | 15,616,257  | 794,650    | 846,400    | 806,076     | 1,022,850  |  |
| Iran                          | 9,787,365   | 8,951,000   | 917,203    | 1,256,080  | 616,311     | 640,800    |  |
| Iraq                          | 3,919,501   | 3,747,400   | 240,220    | 170,750    | 260,120     | 301,530    |  |
| Jordan                        | 121,065     | 62,320      | 25,839     | 20,340     | 28,064      | 36,820     |  |
| Kazakhstan                    | 22,152,350  | 15,386,700  | 92,650     | 66,740     | 116,800     | 143,440    |  |
| Kuwait                        | 283         | 1,450       | 310        | 1,478      | 1,086       | 3,940      |  |
| Kyrgyzstan                    | 578,000     | 567,830     | 39,320     | 46,497     | 29,100      | 50,900     |  |
| Lebanon                       | 42,097      | 63,650      | 82,284     | 62,550     | 46,720      | 24,780     |  |
| Libya                         | 292,950     | 328,800     | 50,995     | 59,610     | 53,830      | 59,470     |  |
| Malaysia                      | 693,753     | 686,000     | 96,004     | 54,300     | 24,380      | 30,900     |  |
| Maldives                      | 8           | 96          | 865        | 632        | 1,481       | 2,188      |  |
| Mali                          | 2,451,597   | 3,150,320   | 32,760     | 56,070     | 56,291      | 61,700     |  |
| Mauritania                    | 123,615     | 183,930     | 5,000      | 8,200      | 1,420       | 1,350      |  |
| Morocco                       | 5,020,100   | 4,878,200   | 260,242    | 289,655    | 153,224     | 197,282    |  |
| Mozambique                    | 1,376,902   | 2,306,400   | 56,350     | 29,780     | 20,450      | 20,930     |  |
| Niger                         | 7,554,570   | 9,046,561   | 9,500      | 2,300      | 24,985      | 52,270     |  |
| Nigeria                       | 16,836,000  | 21,235,000  | 1,317,000  | 1,530,500  | 987,000     | 1,514,300  |  |
| Oman                          | 2,440       | 4,625       | 34,205     | 36,120     | 9,350       | 10,575     |  |
| Pakistan                      | 11,758,200  | 12,907,000  | 459,256    | 643,930    | 268,112     | 418,500    |  |
| Palestine                     |             | 33,270      |            | 16,228     |             | 22,600     |  |
| Qatar                         | 1,231       | 2,024       | 1,897      | 1,720      | 2,641       | 1,720      |  |
| Saudi Arabia                  | 1,121,897   | 682,500     | 102,574    | 173,500    | 118,195     | 97,900     |  |
| Senegal                       | 1,087,210   | 1,075,519   | 17,530     | 21,400     | 9,644       | 38,543     |  |
| Sierra Leone                  | 432,919     | 729,200     | 30,660     | 24,600     | 29,800      | 35,500     |  |
| Somalia                       | 405,800     | 470,200     | 21,260     | 9,130      | 6,800       | 22,850     |  |
| Sudan                         | 8,258,795   | 9,287,600   | 105,100    | 59,800     | 131,580     | 345,200    |  |
| Suriname                      | 68,835      | 52,035      | 5,481      | 4,618      | 2,073       | 1,320      |  |
| Syria                         | 3,725,286   | 3,163,601   | 228,235    | 203,220    | 143,868     | 132,200    |  |
| Tajikistan                    | 266,000     | 407,500     | 84,200     | 77,210     | 36,890      | 50,210     |  |
| Togo                          | 573,150     | 690,800     | 7,765      | 4,640      | 27,300      | 28,900     |  |
| Tunisia                       | 1,469,900   | 1,408,400   | 171,363    | 189,579    | 129,714     | 134,335    |  |
| Turkey                        | 13,731,104  | 13,095,515  | 1,020,848  | 1,049,080  | 879,588     | 995,603    |  |
| Turkmenistan                  | 331,290     | 970,300     | 32,501     | 58,200     | 57,731      | 55,800     |  |
| Uganda                        | 1,139,000   | 1,725,000   | 1,586,225  | 1,813,190  | 68,800      | 93,100     |  |
| United Arab Emirates          | 1,373       | 18          | 30,534     | 187,695    | 12,498      | 9,990      |  |
| Uzbekistan                    | 1,225,310   | 1,575,000   | 239,070    | 243,090    | 267,200     | 180,000    |  |
| Yemen                         | 730,007     | 792,961     | 61,601     | 77,240     | 38,207      | 61,790     |  |
| Developed Countries           | 243,836,739 | 220,051,156 | 11,724,237 | 10,039,428 | 7,116,827   | 6,544,250  |  |
|                               |             |             |            | 47,143,638 | 31,942,007  | 52,444,669 |  |
| World                         | 709,259,869 | 699,813,132 | 43,761,863 | 4/141018   | 3   947 HH7 | 37 444 669 |  |

| D 1                            |                      | APPENDIX I           | I: DATA (Cont        | inued)                  |                      |                      |
|--------------------------------|----------------------|----------------------|----------------------|-------------------------|----------------------|----------------------|
| Production<br>(Tonnes) Cereals |                      | Fru                  | iite                 | Vegetables              |                      |                      |
| Country                        | 1992                 | 2007                 | 1992                 | 2007                    | 1992                 | 2007                 |
| Afghanistan                    | 2,370,100            | 4,716,683            | 615,500              | 514,300                 | 492,400              | 663,000              |
| Albania                        | 430,161              | 493,600              | 84,200               | 207,400                 | 515,300              | 723,000              |
| Algeria                        | 3,329,972            | 4,132,400            | 1,193,463            | 2,029,790               | 2,231,977            | 3,761,200            |
| Azerbaijan                     | 1,324,500            | 1,976,384            | 1,005,100            | 607,291                 | 605,200              | 1,632,279            |
| Bangladesh                     | 19,401,717           | 30,181,967           | 1,350,989            | 1,413,000               | 1,393,695            | 2,490,500            |
| Benin                          | 606,036              | 1,194,609            | 182,000              | 120,250                 | 246,120              | 373,000              |
| Brunei                         | 493                  | 800                  | 4,690                | 2,185                   | 5,894                | 9,534                |
| Burkina Faso                   | 2,463,048            | 3,695,271            | 72,110               | 10,940                  | 241,700              | 241,200              |
| Cameroon                       | 1,001,417            | 1,551,083            | 2,066,567            | 2,214,937               | 599,800              | 1,349,070            |
| Chad                           | 940,275              | 2,653,430            | 112,000              | 50,800                  | 74,000               | 98,500               |
| Comoros                        | 14,595               | 15,339               | 55,138               | 65,000                  | 5,380                | 3,725                |
| Côte d'Ivoire                  | 1,026,011            | 1,170,259            | 1,722,805            | 2,251,550               | 583,000              | 642,700              |
| Egypt                          | 13,309,338           | 19,839,821           | 5,307,156            | 7,701,085               | 9,331,618            | 16,040,500           |
| Gabon                          | 25,302               | 33,733               | 273,160              | 289,800                 | 31,000               | 35,420               |
| Gambia                         | 89,916               | 267,280              | 4,070                | 700                     | 7,800                | 10,000               |
| Guinea                         | 872,840              | 2,134,482            | 949,583              | 1,087,000               | 449,000              | 507,450              |
| Guinea-Bissau                  | 127,753              | 173,112              | 65,950               | 62,750                  | 22,000               | 28,000               |
| Guyana                         | 193,269              | 320,825              | 53,320               | 65,665                  | 9,600                | 42,260               |
| Indonesia                      | 40,171,544           | 50,432,948           | 7,207,485            | 11,615,000              | 5,021,508            | 8,678,400            |
| Iran                           | 15,024,898           | 21,931,499           | 8,384,312            | 12,102,300              | 9,920,720            | 15,993,000           |
| Iraq                           | 2,899,271            | 2,638,305            | 1,438,740            | 934,000                 | 2,592,500            | 2,691,250            |
| Jordan                         | 156,728              | 80,860               | 264,594              | 292,500                 | 884,410              | 1,300,500            |
| Kazakhstan                     | 29,493,497           | 20,364,730           | 231,300              | 223,560                 | 1,273,500            | 2,864,700            |
| Kuwait                         | 1,584                | 3,900                | 1,198                | 14,858                  | 53,569               | 205,025              |
| Kyrgyzstan                     | 1,601,267            | 1,413,684            | 148,100              | 185,101                 | 438,705              | 908,902              |
| Lebanon                        | 88,401               | 167,700              | 1,349,836            | 752,700                 | 899,005              | 752,900              |
| Libya                          | 217,750              | 209,400              | 289,500              | 366,100                 | 699,600              | 905,900              |
| Malaysia                       | 1,378,492            | 1,571,076            | 1,127,200            | 1,012,700               | 397,800              | 511,000              |
| Maldives                       | 8                    | 376                  | 10,650               | 12,702                  | 21,272               | 28,526               |
| Mali                           | 1,672,816            | 3,191,501            | 165,500              | 369,500                 | 502,300              | 531,400              |
| Mauritania                     | 89,683               | 129,609              | 12,100               | 22,000                  | 7,798                | 4,150                |
| Morocco                        | 2,942,290            | 2,530,590            | 2,158,610            | 2,653,195               | 2,725,448            | 4,866,610            |
| Mozambique                     | 231,212              | 2,107,632            | 280,400              | 198,500                 | 116,100              | 116,700              |
| Niger                          | 2,230,969            | 3,816,491            | 45,000               | 7,800                   | 343,700              | 709,900              |
| Nigeria                        | 18,511,419           | 29,292,325           | 7,417,000            | 8,524,000               | 5,043,000            | 9,869,000            |
| Palestine                      |                      | 63,450               |                      | 162,670                 |                      | 689,200              |
| Oman                           | 5,650                | 14,480               | 209,450              | 299,800                 | 162,600              | 206,700              |
| Pakistan                       | 20,566,858           | 32,789,099           | 4,044,864            | 6,136,950               | 3,423,933            | 5,508,900            |
| Qatar                          | 3,872                | 7,210                | 10,499               | 22,030                  | 40,775               | 25,415               |
| Saudi Arabia                   | 4,702,572            | 3,089,000            | 899,169              | 1,277,000               | 1,977,016            | 2,103,000            |
| Senegal                        | 797,382              | 812,985              | 101,807              | 158,000                 | 228,503              | 507,579              |
| Sierra Leone                   | 374,869              | 522,850              | 160,200              | 125,000                 | 190,600              | 235,000              |
| Somalia                        | 203,505              | 190,642              | 202,100              | 74,200                  | 37,500               | 84,300               |
| Sudan                          | 5,380,800            | 6,562,010            | 858,300              | 754,470                 | 1,403,850            | 2,138,500            |
| Suriname                       | 174,299              | 130,135              | 82,575               | 75,439                  | 34,638               | 22,090               |
| Syria<br>Tajikistan            | 4,360,961            | 5,453,001            | 1,488,527            | 1,824,200               | 1,821,357            | 2,852,700            |
|                                | 269,016              | 875,054              | 283,300              | 261,200                 | 679,300              | 1,082,600            |
| Togo                           | 486,371              | 795,491              | 48,500               | 32,750                  | 158,700              | 141,800              |
| Tunisia                        | 2,219,000            | 2,020,100            | 739,600              | 1,002,510<br>12,390,029 | 1,685,320            | 2,504,230            |
| Turkey                         | 29,085,655           | 29,983,838           | 9,430,820            |                         | 19,235,020           | 24,453,827           |
| Turkmenistan<br>Uganda         | 710,761<br>1,720,156 | 2,849,070            | 174,000<br>8,411,200 | 274,000<br>9,847,600    | 493,061<br>425,000   | 755,100<br>556,000   |
| United Arab                    | 1,/20,130            | 2,577,054            | 0,411,400            | 2,047,000               | 443,000              | 220,000              |
| Emirates                       | 2 170                | 26                   | 268 6UE              | 770.200                 | 192 557              | 192 200              |
| Uzbekistan                     | 3,179                | 6 315 723            | 268,805              | 779,200                 | 482,557              | 483,200              |
| Yemen                          | 1,998,146<br>810,541 | 6,315,723<br>774,446 | 1,143,400<br>335,564 | 1,539,000<br>826,020    | 4,380,700<br>500,760 | 4,068,040<br>712,360 |
|                                | 010,341              | / / 4,440            | 333,304              | 020,020                 | 500,700              | /12,300              |
| Developed<br>Countries         | 841,230,863          | 885,576,491          | 120,754,088          | 103,321,455             | 136,024,791          | 150,007,489          |
|                                | 1,797,802,499        | 2,125,396,702        | 385,010,842          | 499,711,349             | 480,983,727          | 893,432,504          |
| World                          |                      |                      | 385 010 070          |                         | 1811 092 777         | 203/27 504           |

| APPENDIX II: DATA (Continued) |               |                                     |               |            |  |  |  |  |
|-------------------------------|---------------|-------------------------------------|---------------|------------|--|--|--|--|
| Arable Land (                 |               | Fertiliser consumption (000 tonnes) |               |            |  |  |  |  |
| Country                       | 1992<br>7.010 | 2005                                | 2002          | 2006       |  |  |  |  |
| Afghanistan                   | 7.910         | 7.910                               | 28,82         | 24.00      |  |  |  |  |
| Albania                       | 578<br>7.562  | 578                                 | 49,43         | 34,90      |  |  |  |  |
| Algeria                       |               | 7.450                               | 72,77         | 86,92      |  |  |  |  |
| Azerbaijan                    | 1.705         | 1.843                               | 19,17         | 24,44      |  |  |  |  |
| Bahrain                       | 2             | 2                                   | 17,93         | 11,04      |  |  |  |  |
| Bangladesh                    | 8.008         | 7.951                               | 1.556,84      | 1.522,78   |  |  |  |  |
| Brunei                        | 3             | 14                                  | 21,17         | 15,15      |  |  |  |  |
| Burkina Faso                  | 3.470         | 4.840                               | 2,01          | 36,86      |  |  |  |  |
| Cameroon                      | 5.960         | 5.960                               | 34,90         | 53,77      |  |  |  |  |
| Chad                          | 3.342         | 4.200                               |               |            |  |  |  |  |
| Comoros                       | 78            | 80                                  | 06.06         | (0.7)      |  |  |  |  |
| Côte d'Ivoire                 | 2.600         | 3.500                               | 86,86         | 63,76      |  |  |  |  |
| Djibouti                      | 1             | 1                                   |               |            |  |  |  |  |
| Egypt                         | 2.519         | 3.000                               | 1.269,92      | 1.342,37   |  |  |  |  |
| Gabon                         | 295           | 325                                 | 1,82          | 2,75       |  |  |  |  |
| Gambia                        | 157           | 350                                 |               | 0,17       |  |  |  |  |
| Guinea                        | 755           | 1.200                               | 2,40          | 2,80       |  |  |  |  |
| Guinea-Bissau                 | 300           | 300                                 |               |            |  |  |  |  |
| Guyana                        | 480           | 480                                 | <b>14,9</b> 0 | 13,68      |  |  |  |  |
| Indonesia                     | 18.100        | 23.000                              | 3.165,11      | 4.062,24   |  |  |  |  |
| Iran                          | 16.969        | 16.533                              | 1.262,12      | 1.901,43   |  |  |  |  |
| Iraq                          | 5.300         | 5.750                               |               |            |  |  |  |  |
| Jordan                        |               |                                     | 310,14        | 131,76     |  |  |  |  |
| Kazakhstan                    | 35.055        | 22.364                              | 123,30        | 102,15     |  |  |  |  |
| Kuwait                        | 4             | 15                                  | 21,16         | 23,00      |  |  |  |  |
| Kyrgyzstan                    | 1.320         | 1.284                               | 9,48          | 28,50      |  |  |  |  |
| Lebanon                       | 180           | 186                                 | 46,54         | 40,51      |  |  |  |  |
| Libya                         | 1.815         | 1.750                               | 120,32        | 73,74      |  |  |  |  |
| Malaysia                      |               |                                     | 1.189,92      | 1.609,85   |  |  |  |  |
| Maldives                      |               |                                     | 0,02          | 0,03       |  |  |  |  |
| Mali                          | 2.163         | 4.800                               | ,             | ,          |  |  |  |  |
| Mauritania                    | 420           | 500                                 |               |            |  |  |  |  |
| Morocco                       | 8.934         | 8.480                               | 550,79        | 451,00     |  |  |  |  |
| Mozambique                    | 3.520         | 4.400                               | 26,60         | 22,75      |  |  |  |  |
| Niger                         | 13.487        | 14.482                              | 8,54          | ,          |  |  |  |  |
| Nigeria                       | 29.922        | 32.000                              | 166,20        |            |  |  |  |  |
| Oman                          | 35            | 62                                  | 11,87         | 7,22       |  |  |  |  |
| Pakistan                      | 20.600        | 21.275                              | 3.043,04      | 3.812,14   |  |  |  |  |
| Palestine                     | 109           | 107                                 | 3.0 13,0 1    | 5.012,11   |  |  |  |  |
| Qatar                         | 12            | 18                                  | 0,51          |            |  |  |  |  |
| Saudi Arabia                  | 3.650         | 3.500                               | 203,33        | 340,80     |  |  |  |  |
| Senegal                       | 2.320         | 2.550                               | 35,97         | 21,90      |  |  |  |  |
| Sierra Leone                  | 486           | 600                                 | 33,77         | 21,70      |  |  |  |  |
| Somalia Somalia               | 1.023         | 1.350                               |               |            |  |  |  |  |
| Sudan                         | 12.900        |                                     | E7 26         | 47,83      |  |  |  |  |
| Suriname                      | 12.900        | 19.434                              | 57,36<br>4,15 | 8,00       |  |  |  |  |
|                               | 4.766         | 1 072                               |               | 393,16     |  |  |  |  |
| Syria                         |               | 4.873                               | 313,95        | 393,10     |  |  |  |  |
| Tajikistan                    | 860           | 930                                 | 12.20         |            |  |  |  |  |
| Togo                          | 2.100         | 2.490                               | 12,29         | 400.00     |  |  |  |  |
| Tunisia                       | 2.908         | 2.729                               | 69,87         | 108,00     |  |  |  |  |
| Turkey                        | 24.514        | 23.830                              | 1.691,37      | 2.611,35   |  |  |  |  |
| Turkmenistan                  | 1.350         | 2.300                               |               | 7.7        |  |  |  |  |
| Uganda                        | 5.040         | 5.400                               | 7,47          | 7,65       |  |  |  |  |
| United Arab Emirates          | 38            | 64                                  | 50,42         | 46,12      |  |  |  |  |
| Uzbekistan                    | 4.474         | 4.700                               |               |            |  |  |  |  |
| Yemen                         | 1.378         | 1.515                               | 11,60         | 11,57      |  |  |  |  |
| Developed Countries           | 568.700       | 543.204                             | 49.849,86     | 53.565,19  |  |  |  |  |
| World                         |               | 1.420.872                           |               | 169.783,12 |  |  |  |  |

# REFERENCES

SESRIC, BASEIND Database, <a href="http://www.sesric.org/baseind-1.php">http://www.sesric.org/baseind-1.php</a>

UNITED NATIONS, National Accounts Main Aggregates Database, <a href="http://unstats.un.org/unsd/snaama/Introduction.asp">http://unstats.un.org/unsd/snaama/Introduction.asp</a>

Food and Agriculture Organization of the United Nations (FAO), FAOSTAT Database, <a href="http://faostat.fao.org/default.aspx">http://faostat.fao.org/default.aspx</a>

Food and Agriculture Organization of the United Nations (FAO), AQUASTAT Database, <a href="http://www.fao.org/nr/water/aquastat/data/query/index.html">http://www.fao.org/nr/water/aquastat/data/query/index.html</a>