

INDONESIA EXPERIENCE IN TQS

TQS Workshop Hilton Hotel – Ankara August 16-17th 2017

Gantjang Amannullah

Director of People Welfare Statistics, BPS-Statistics Indonesia Email: gantjang@bps.go.id

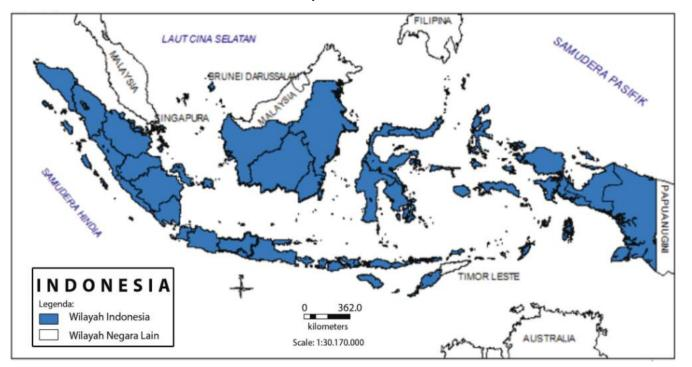
1. Introduction: KEY INDICATORS

34 Provinces 514 Districts/ Municipalities **Total Population**

255.461.700

Density

133 people/km²



Economic Growth Q-2/2017

5.01 %

Inflation July 2017

0.22 %

Import 2015

USD142.7 Billion

Export 2015

US\$ 150.4 Billion

HDR 2016

70.18

Poverty

10.637% (March 2017) **Unemployment**

5.61% (August 2016)

Gini Ratio

0.393 (March 2017)

2016/2017

Introduction

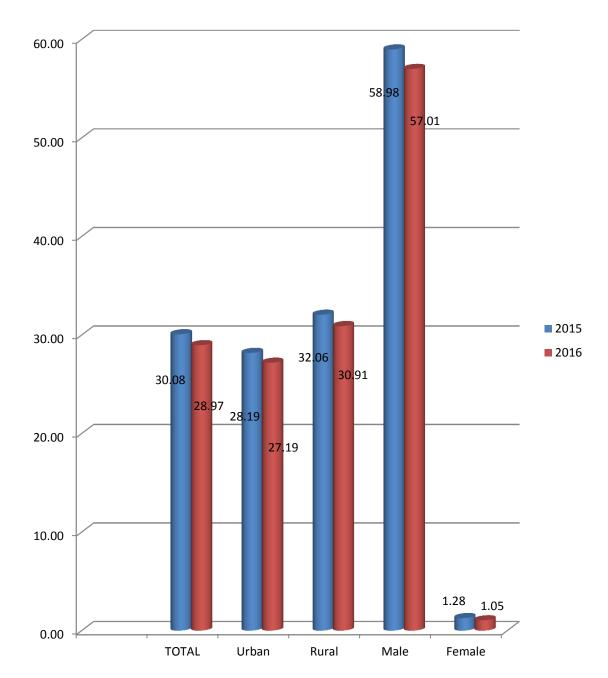
- BPS-Statistics Indonesia produce a survey called Susenas (National Socioeconomic Survey) twice a year (March and September)
- For the March, there is Susenas Core and Susenas Consumption and Expenditure with the total sample of 300.000 households, this sample is spread of into 34 provinces and 514 district/municipalities
- Questions related to TQS accommodated into the Susenas since 2015.
- In 2011/2012, by support from CDC and WHO, BPS Statistics Indonesia and Ministry of Health carried on the Gatts Survey

TQS Questions on the 2015 Susenas

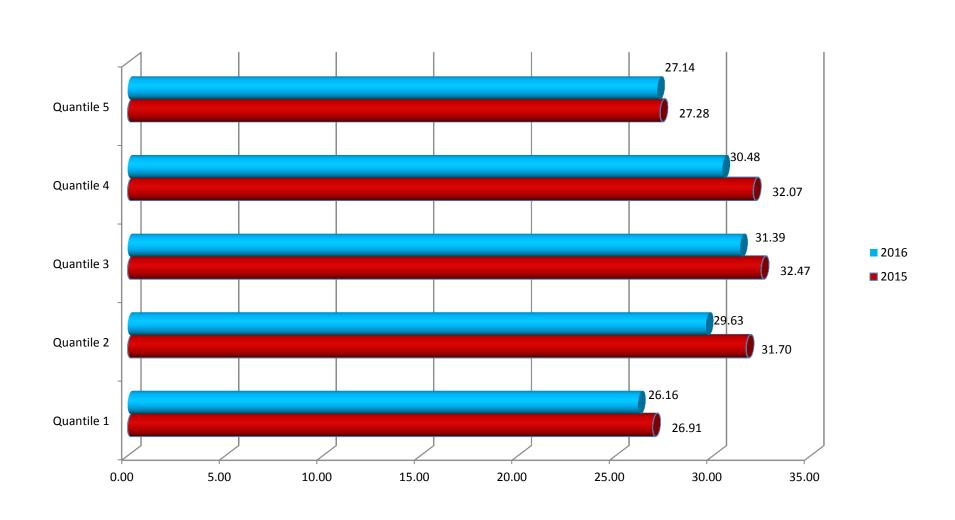
BLOCK VIII. IN-PATIENT TREATMENT AND SMOKING									
Copy all names of household members from Block IV			(If803= 1), Where was (name)hospitalized?			Member of household age 5 year and above			
Line number	Name of household member Copy from 402	1.Yes 5.No 3	Government hospital A	INSURANCE DAYS (NAME) FOR HAVING BEING HOSPITA	HOW MANY DAYS(NAME) WAS BEING HOSPITALIZED LAST TIME (days)	1.Yes, everyday	If 807= 2 BEFORE THE LAST MONTH, DID(name)EVER SMOKE EVERYDAY? 1.Yes 5.No 8. DK	(cigarettes) (go to the next person)	If807= 5 BEFORE THE LAST MONTH, DID (name) EVER SMOKE TOBACCO? 1.Yes, everyday 2. Yes, not everyday 5. No 8. DK
801	802	803	804	805	806	807	808	809	810
1			A B C D E F G				_		
2			A B C D E F G						
3			A B C D E F G						
4			A B C D E F G						
5			A B C D E F G						
6			A B C D E F G						
7			A B C D E F G						
8			A B C D E F G						
9			A B C D E F G						
10			A B C D E F G						

PERCENTAGE OF POPULATION 15+ WHO ARE CURRENTLY SMOKING BY URBAN AND RURAL, MALES AND FEMALES IN INDONESIA, 2015 – 2016

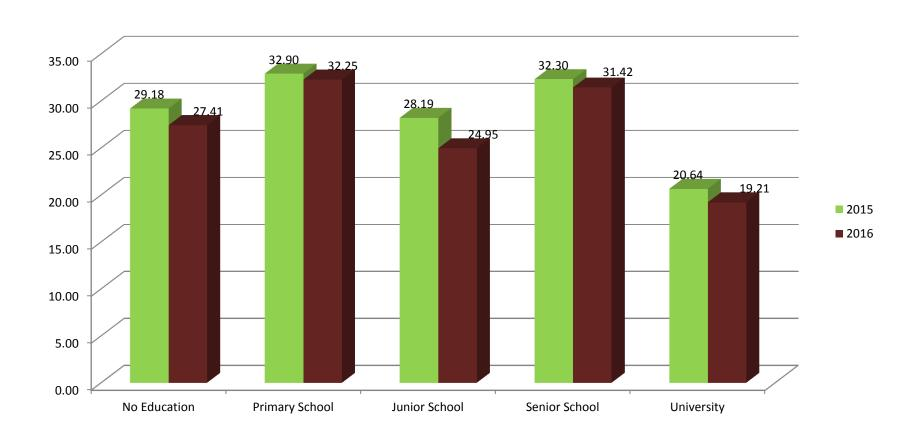
- In 2015, more than 30 % of Indonesian population 15+ is currently smoking, it slightly decrease in 2016 (28.97%)
- Males are more likely as smokers than females, that is 58.98% (males, in 2015) compared to females, which is only 1,28% in 2015.
- Meanwhile, population 15+
 in rural areas has a higher
 percentage than urban areas,
 who are currently smoking.



PERCENTAGE OF POPULATION 15+ WHO ARE CURRENTLY SMOKING BY QUANTILES, IN INDONESIA, 2015 – 2016

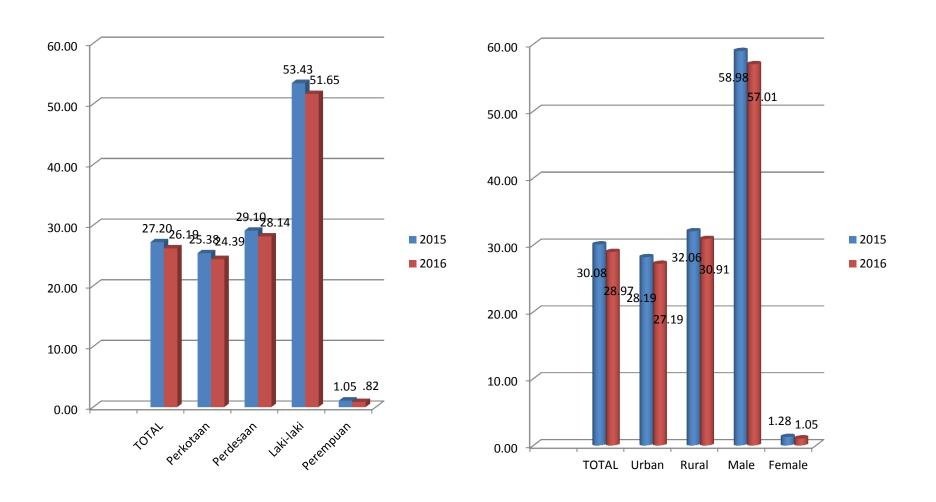


PERCENTAGE OF POPULATION 15+ WHO ARE CURRENTLY SMOKING BY HIGHEST EDUCATIONAL ATTAINMENT, IN INDONESIA, 2015 – 2016



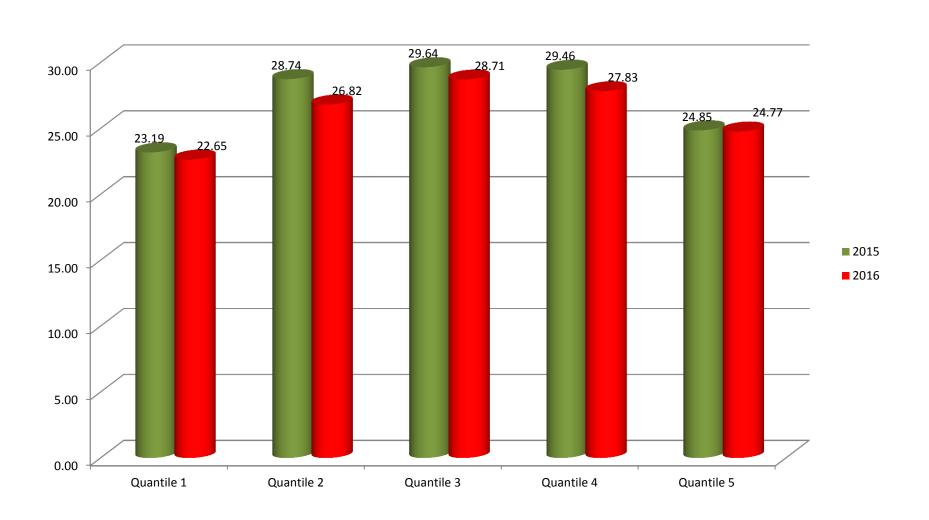
Smoking Everyday

Everyday Smoking vs Currently Smoking



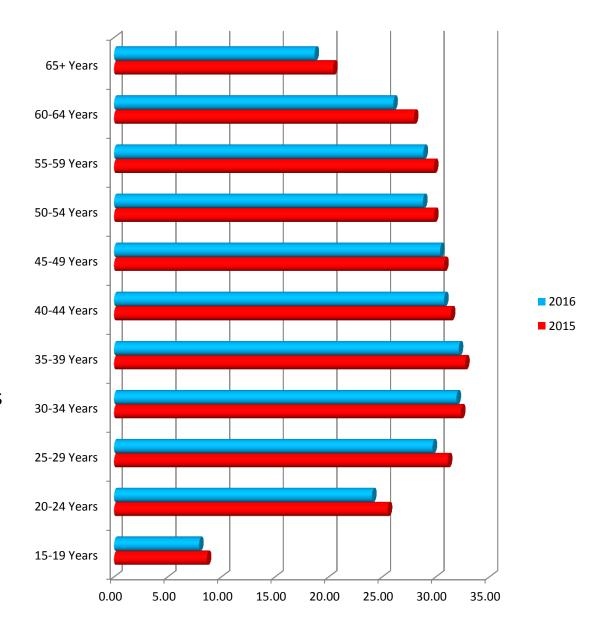
PERCENTAGE OF POPULATION 15+ WHO SMOKE EVERYDAY BY QUANTILES, IN INDONESIA, 2015 – 2016

Source: 2015 - 2016 Susenas



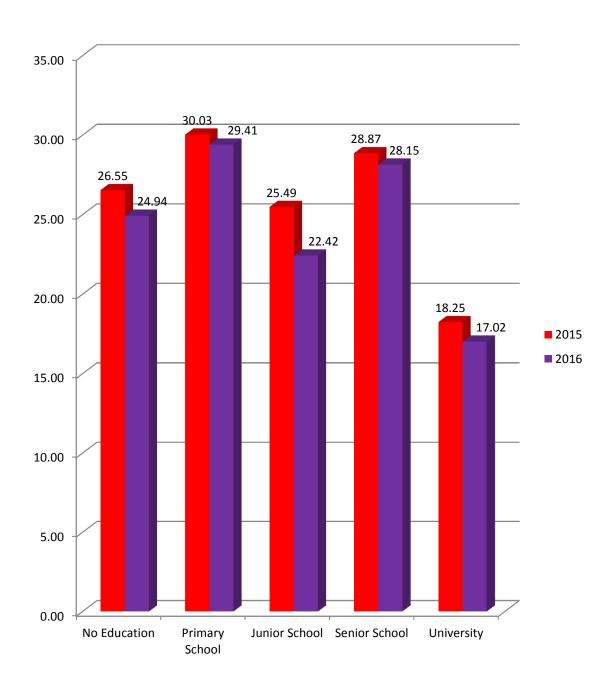
PERCENTAGE OF POPULATION
15+ WHO SMOKE EVERYDAY BY
AGE GROUPED,
IN INDONESIA, 2015 – 2016
Source: 2015 – 2016 Susenas

- The highest percentage of population 15+ who smoke everyday is at the aged group 30 – 34 years old
- Meanwhile, the lowest percentage of population 15+ who smoke everyday is at the aged group 15 – 19 years old
- Oldest people, that is at age grouped 65 years and older, the percentage is around 20 percent in 2016

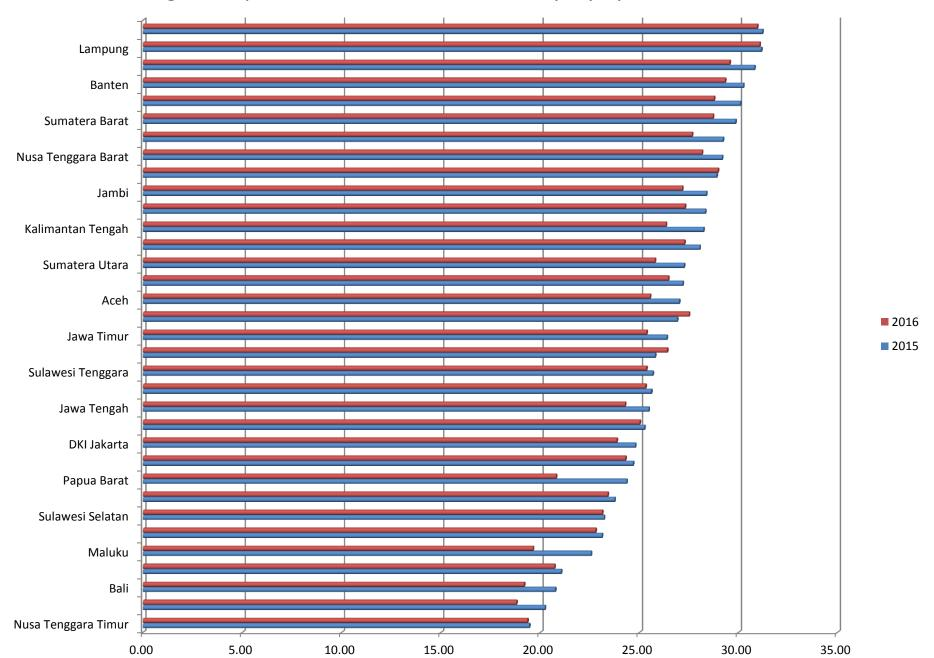



PERCENTAGE OF POPULATION 15+ WHO SMOKE EVERYDAY BY EDUCATIONAL ATTAINMENT, IN INDONESIA, 2015 – 2016 Source: 2015 – 2016 Susenas

- Population 15+ who Attained Highest educational status in Primary School has the highest percentage in daily smoking, that is 30,03 per cent in 2015 and slightly decrease in 2016
- Meanwhile, Population
 15+ who Attained Highest
 educational status in
 University has the lowest
 percentage in daily
 smoking, that is 18,25 per
 cent in 2015 and slightly
 decrease in 2016



Percentage of Population 15+ Who Smokes Everyday by Province, In Indonesia

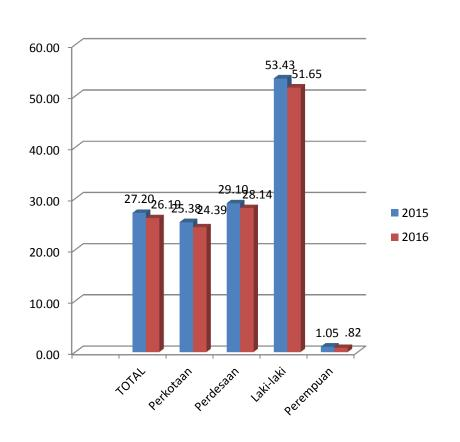


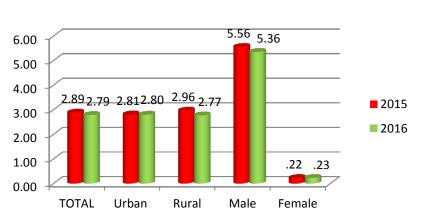


Percentage of Population 15+ Who Smoke by Smoking Habit In Indonesia, 2015 – 2016 Source : 2015 – 2016 Susenas

Smoking Everyday

Smoking Not Everyday





Total Number of Cigarettes Smoked per day by People Who Smoke Everyday, in Indonesia, 2015-2016

- In 2015, total number of cigarettes smoked by people who smoke everyday was 12 cigarettes, while in 2016, it was increase becoming 13 cigarettes
- The number of cigarettes smoked per day for males is higher than for females, that was 12 cigarettes in 2015 for males compared to 9 cigarettes for females in the same year.
- Meanwhile, the figure is not different between male and female

