

# ISLAMIC BANKING STATISTICS IN TURKEY

Ahmet Tayyar FIRAT
Statistics Department
Central Bank of Republic of Turkey

Expert Group Meeting on Islamic Banking and Finance Statistics

March 25-26, 2014

Ankara



## **Outline**

- 1. History and General Information
- 2. CBRT Statistics on Islamic Banks
- 3. Analysing Islamic Banking Statistics
- 4. Conclusions



## **History**

1983

 Establishment of Special Finance Houses disseminated in the Official Gazette at 19 December 1983. 1984

 First Special Finance House in Turkey was founded. 2005

 According to 5411 Banking law, Special Finance Houses became Participation Banks.



## **General Information**

Deposit Money Banks (32)

Turkish Banking Sector

Participation
Banks
(Islamic
Banks)(4)

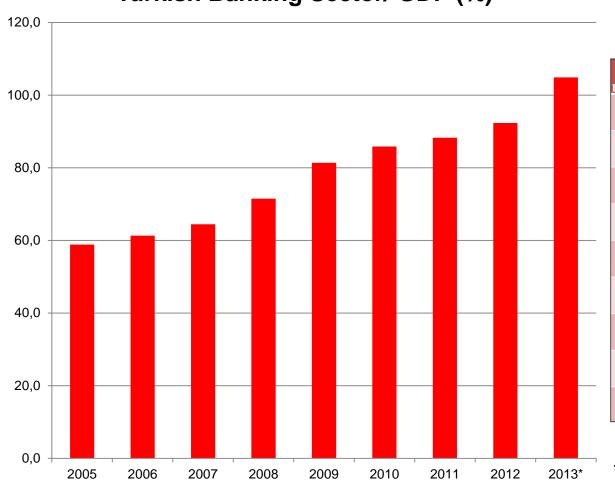
(49)

Investment and Development Banks (13)



## **General Information**

#### **Turkish Banking Sector/ GDP (%)**



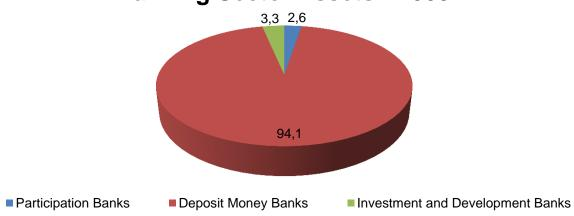
Billion TRY	Banking Sector	GDP
2005	382	680
2003	362	000
2006	465	758
2007	543	843
2008	680	951
2009	775	953
2010	943	1.099
2010	713	1.077
2011	1.146	1.298
2012	1.307	1.416
2013*	1.658	1.581

\* 2013 Q4 GDP data is prediction

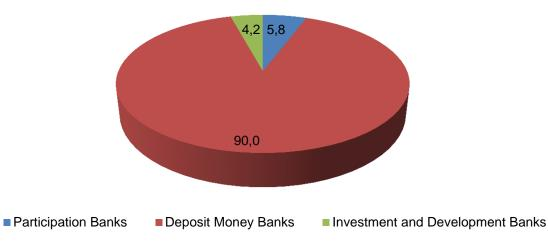
Source: CBRT

## **General Information**

**Banking Sector Assets - 2005** 



#### **Banking Sector Assets - 2013**



Source: CBRT

## TÜRKİYE CUMHURİYET CBRT Statistics on İslamic Banks

#### **CBRT Law Article 4/g:**

"The Bank shall, in order to monitor financial markets, be authorized to request necessary information and to gather statistical information from banks, other financial institutions and from establishments and institutions assigned to regulate and supervise these."

## TÜRKİYE CUMHURİYET CBRT Statistics on İslamic Banks

- Central Bank of Republic of Turkey (CBRT) disseminates statistics of Islamic Banks in the name of "Participation Banks".
- Weekly Money and Banking Statistics.
- Monthly Money and Banking Statistics.
- •Both statistics include only resident branchs of banks.
- •Monetary liabilities of Participation Banks was added to money supply begining from 2005 data, in 2007.
- •In the CBRT's data delivery system, users can reach participation banks data beginning from December 2005 data.



### **CBRT Statistics on Islamic Banks**

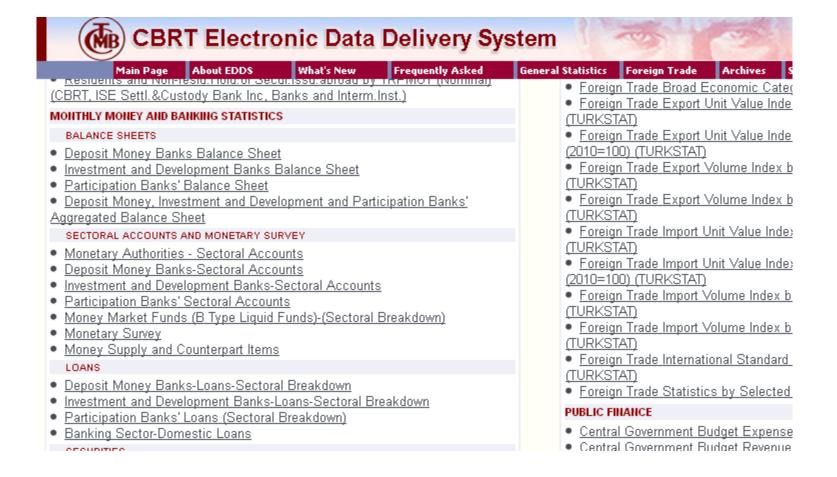
- •How can you reach our statistics?
- 1) <a href="http://www.tcmb.gov.tr/yeni/eng/">http://www.tcmb.gov.tr/yeni/eng/</a> Data Periodic Data
- Weekly Money and Banking Statistics
- Monthly Money and Banking Statistics



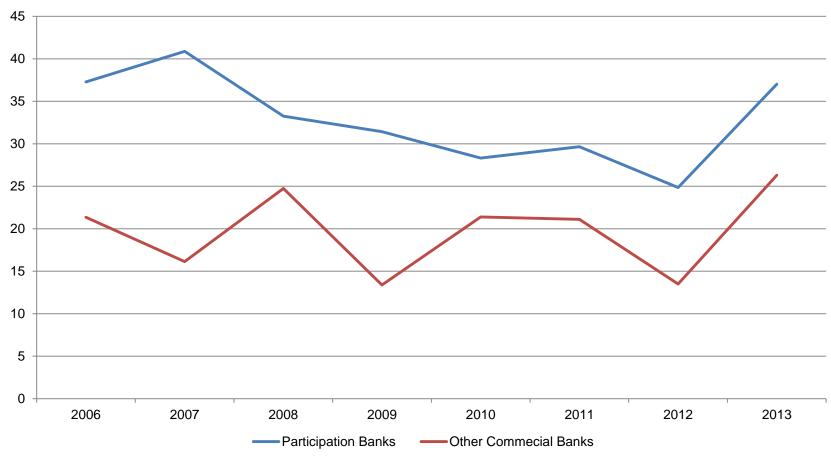


### **CBRT Statistics on Islamic Banks**

- •How can you reach our statistics?
- 2) <u>http://evds.tcmb.gov.tr/yeni/cbt-uk.html</u>



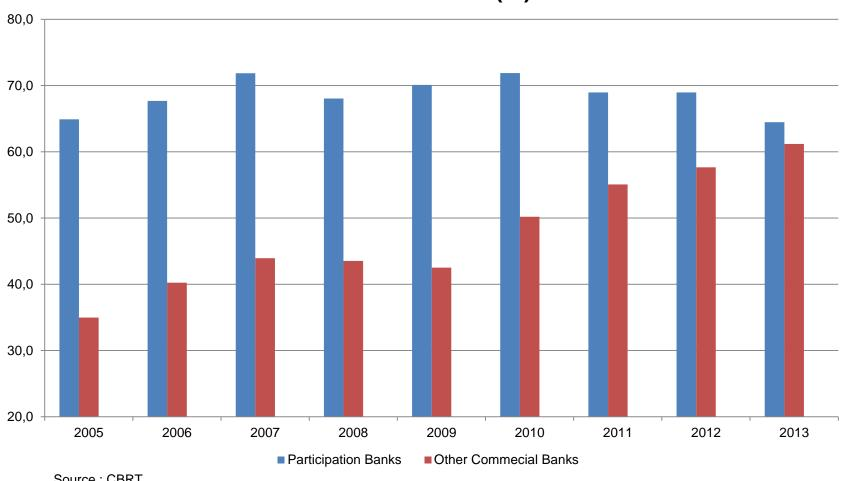
#### **Assets Annual Growth Rate (%)**



Source: CBRT

➤ Participation Banks have been grown rapidly than other commercial banks in the 2005 – 2013 period.

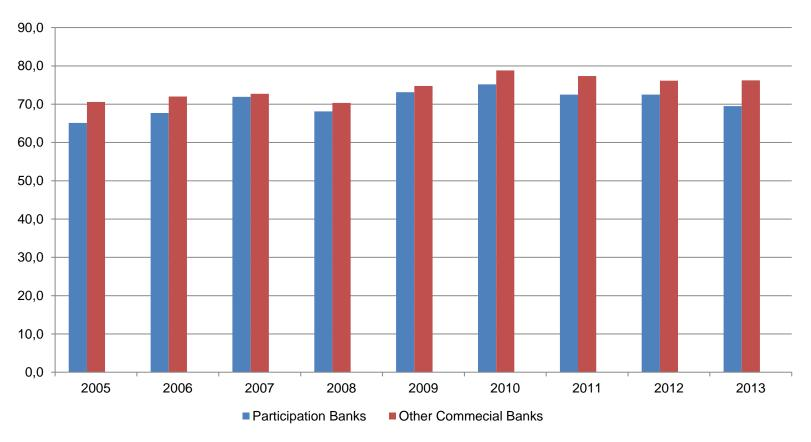




Source: CBRT

> Participation banks loans ratio in assets is higher than other commercial banks' loans ratio.

#### (Loans + Securities) / Assets (%)

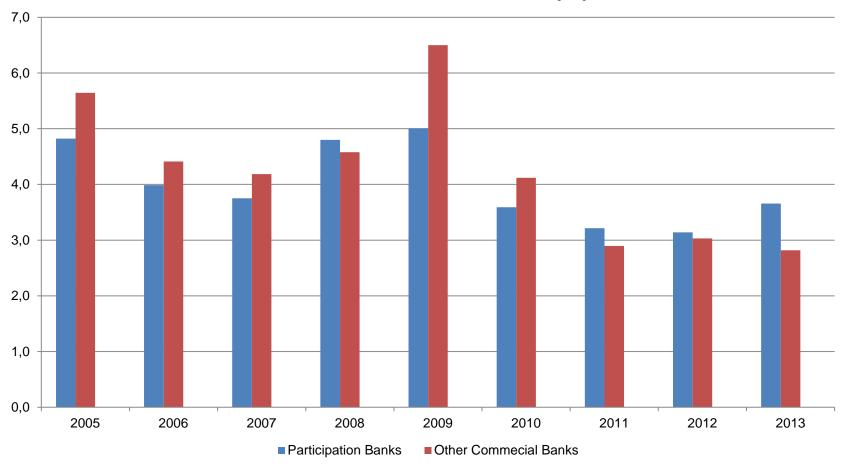


Source: CBRT

> When we add securities to loans, the previous ratio is very similiar between participation banks and other commercial banks

>What does it mean?

Past - Due Loans / Loans (%)

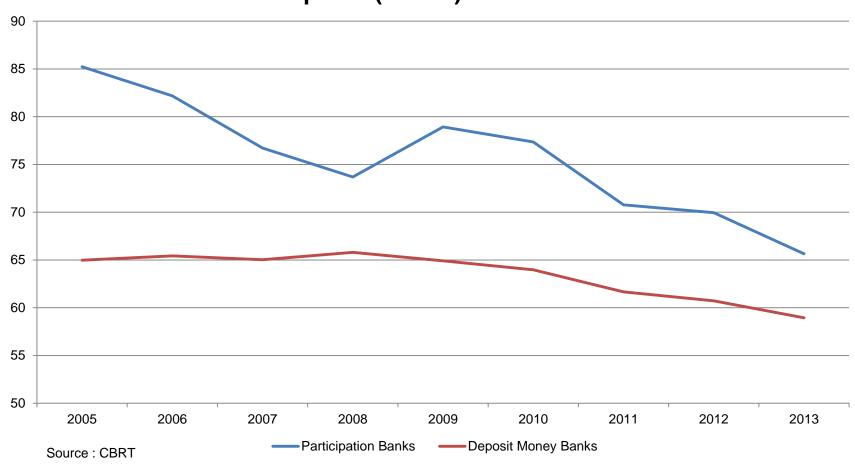


Source: CBRT

> Participation banks' bad loans ratio in loans portfolio has been higher than other commercial banks ratio since 2011.

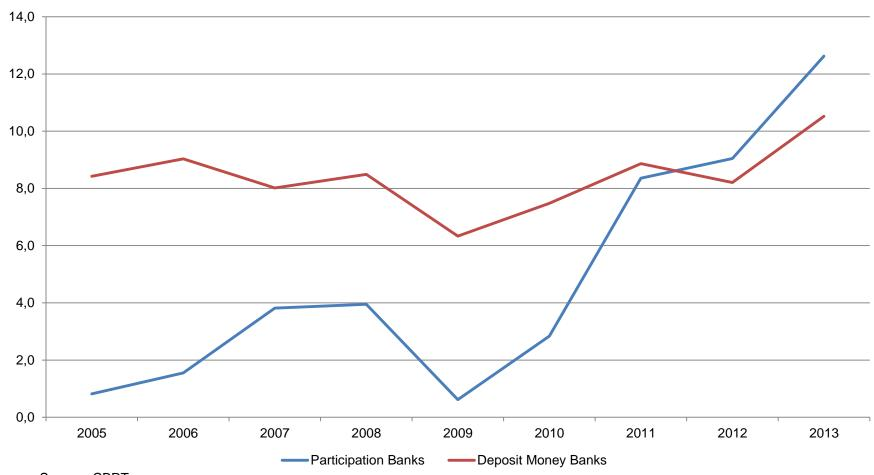






- > Participation banks' funds ratio in liabilities have been decreasing rapidly than other commercial banks.
- > While funds is decreasing, which instrument is increasing in the liability side?

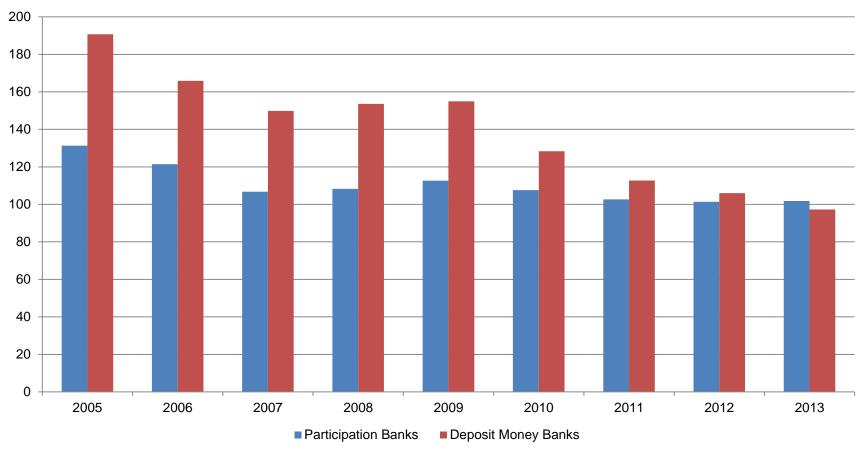
#### Loans Received From Abroad / Liabilities (%)



Source: CBRT

> Participation banks have been receiving loans from abroad since 2009 in a remarkable way.

#### **Deposits (Funds) / Loans (%)**

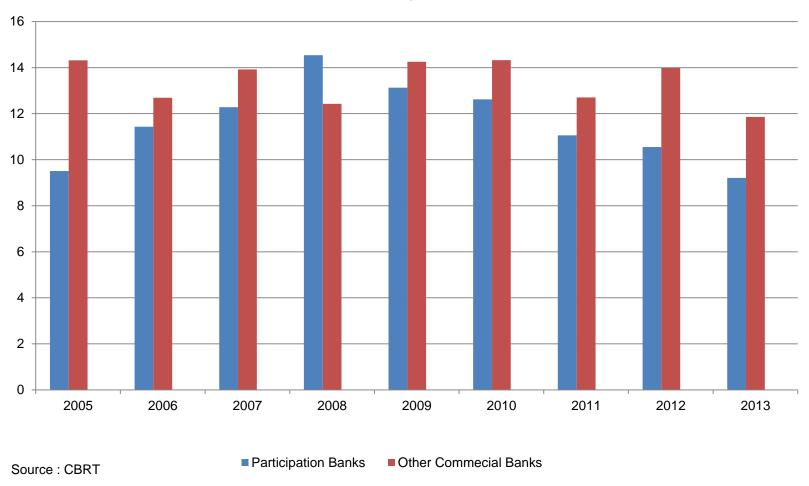


Source: CBRT

> At the end of 2013, participation banks' deposits almost same with their loans portfolio.

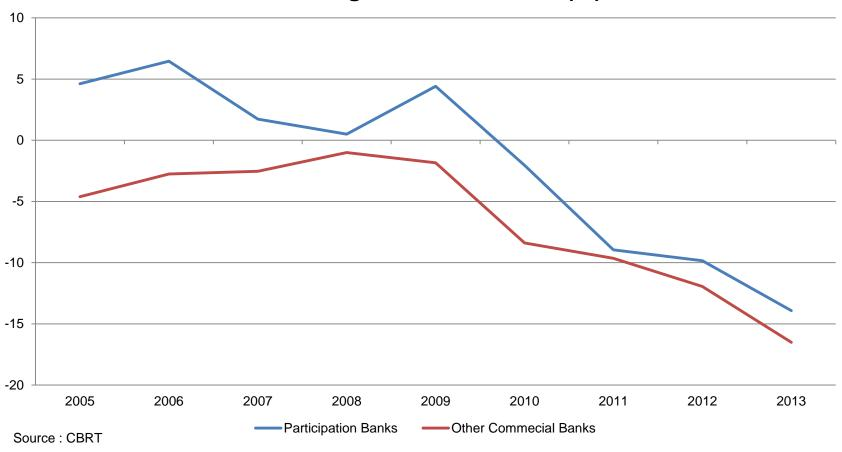


#### **Shareholders' Equity / Liabilities (%)**



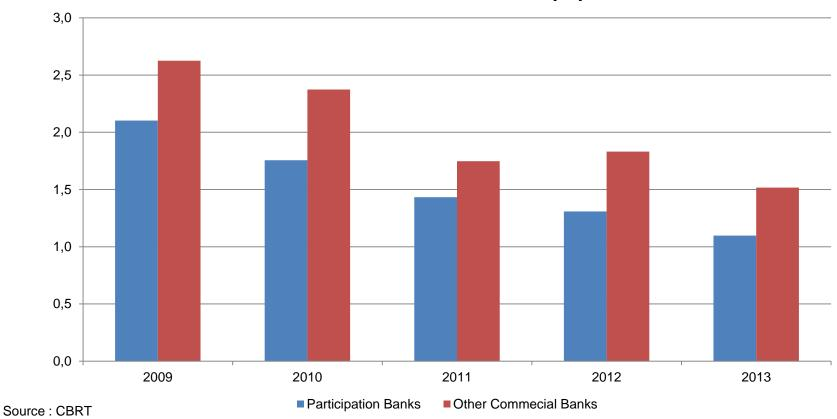
<sup>&</sup>gt; Other commercial banks shareholders' equity ratio in the liabilities has been more than which participation banks has, since 2009.

#### **Net Foreign Assets / Assets (%)**



➤ Since 2010 participation banks' foreign liabilities is more than their foreign assets.

#### **Net Profit / Liabilities (%)**



➤ Other commercial banks' net profit ratio in liabilities is higher than participation banks ratio.

## **Conclusions**

- ➤ 2005 2013 period, Turkish banking sector has been grown faster than GDP and Participation (Islamic) Banks have been grown faster than other commercial banks.
- According to CBRT law, all banks in Turkey (including participation banks) have to send their data to the CBRT.
- ➤ CBRT dissemimates participation and other commercial banks statistics at weekly and monthly frequency.
- ➤ Participation Banks use their funds to give credit, instead of buying securities. The amount of their funds in liabilities and loans in assets side are almost same.

## **Conclusions**

- ➤ Participation Banks have more past-due loans in their loan portfolio than other commercial banks.
- Shareholders' equity ratio in participation banks liability is less than other commercial banks in recent years.
- ➤Other commercial banks' net profit ratio in liabilities is higher than participation banks ratio.
- ➤ Public Deposit Banks (Ziraat Bankası, Halkbank and Vakıfbank) are also planning to found participation banks in Turkey.

#### PLEASE CONTACT FOR FURTHER INFORMATION:

AHMET TAYYAR FIRAT

PHONE: +90 312 5076927

E-MAIL: tayyar.firat@tcmb.gov.tr

# CENTRAL BANK OF TURKEY STATISTICS DEPARTMENT MONETARY AND FINANCIAL STATISTICS DIVISION